

HEALTH QUARTERLY STATEMENT

AS OF JUNE 30, 2021 OF THE CONDITION AND AFFAIRS OF THE

Empire HealthChoice HMO, Inc.

NAIC	Group Code 0671 D671 N	AIC Company Cod	le <u>95433</u> Employ€r	s ID Number	3-38/4803
Organ aed under the Laws of	New York		State of Domicile or Port of	f Entry	<u>NY</u>
Country of Domicile		United States of	America		
icensed as business type:		iealth Maintenance	Organization		
s HMO Federally Qualified? Ye	25[]No[X]				
ncorporated/Organized	03/05/1996		Commenced Business		03/19/1998
Statutory Home Office	9 Pine Street 14th Floor			New York NY U	S 10005
	(Street and Number)		(City o	or Town, State, Coun	
Main Administrative Office		9 Pine Sureet, 1			
	New York, NY, US 10005	(Street and N	umber)	212-583-55	70
(City or To	own, State, Country and Zip Code)	-	(Area Code) (Telepho	one Number)
Mail Address	9 Fine Street, 14th Floor	-		New York, NY -U	
	(Street and Number or P.O. Box)		(City o	or Town, State, Coun	try and Zip Code)
Primary Location of Books and F	Records	220 Vir gnia . (Street and N			
	ndianapolis, N, US 46204	(Soeer and 14		866-583-61	
(City or To	own, State, Country and Zip Code)		((Area Code) (Telepho	one Number)
nternet Website Address		www.em fireb	ue.com		
Statutory Statement Contact	Leigh Barrett				98-6816
le le	(Name)	1.0		(Area Code) (Te 317-488-62	lephone Number) 00
Chief Executive Officer Secretary	Jay Harry Wagner	OTHE			(Rick) Kenneth Noble trick James O'Keeffe
Vincent Edward Scher	Assistant Treasurer Ma				
Alan James Jeonifer Zo	Murray	IRECTORS OR Lois Susan F		Р	atrick James O'Keeffe
State of County of	Johnson SS:				
all of the herein described assets statement, together with related e condition and affairs of the said re n accordance with the NAIC Annules or regulations require differespectively. Furthermore, the strategy conditions and the conditional statement of the conditional stateme	3406	porting entity, free contained, annexed ed above, and of its Practices and Procuring practices and ording practices and loses also includes includes includes the practice of	and clear from any liens or i or referred to, is a full and in income and deductions the edures manual except to the procedures, according to the related corresponding el tiple electronic filling may be WY 3463.	claims thereon, exce true statement of all tr refrom for the period in electric that it is a the best of their inflectronic filing with the requested by various,	pt as herein stated, and that this easest and of the ended, and have been completed leaving with a state martion, knowledge and belief. NAIC, when required, that is an regulatorising with the complete and the complete martion. NAIC, when required, that is an regulatorising with the complete complete and the complete
President President		Secretary Secreta	rv		Treasurer Treasurer
Subscribed and sworn to before day of the Figure 1. Subscribed and sworn to before day of the first the fi	Auty 202		a. Is this an original filing ino, State the amendr Date filed		Yes [X] No[]

Rita F. Gentry Notary Public SEAL Johnson County, State of Indiana My Commission Expires January 17, 2029 Commission No: NP0641321

ASSETS

			Current Statement Date		4
		1 Assets	2 Nonadmitted Assets	3 Net Admitted Assets (Cols. 1 - 2)	December 31 Prior Year Net Admitted Assets
1.	Bonds	315,861,549		315,861,549	311,064,048
	Stocks:				
	2.1 Preferred stocks			0	0
	2.2 Common stocks			0	0
3.	Mortgage loans on real estate:				
	3.1 First liens			0	0
	3.2 Other than first liens			0	0
4.	Real estate:				
	4.1 Properties occupied by the company (less \$				
	encumbrances)			0	0
	4.2 Properties held for the production of income (less				
	\$ encumbrances)			0	0
	4.3 Properties held for sale (less \$				
	encumbrances)			0	0
5.	Cash (\$13,476,579), cash equivalents				
	(\$0) and short-term				
	investments (\$	13 476 579		13,476,579	28 493 763
6.	Contract loans (including \$ premium notes)			0	0
l	Derivatives				0
	Other invested assets			0	0
9.	Receivables for securities			0	0
_	Securities lending reinvested collateral assets			12,617,672	
	Aggregate write-ins for invested assets			0	0
	Subtotals, cash and invested assets (Lines 1 to 11)			341,955,800	
	Title plants less \$ charged off (for Title insurers	, , , ,		, , , ,	,
	only)			0	0
	Investment income due and accrued			2,916,515	
	Premiums and considerations:				
	15.1 Uncollected premiums and agents' balances in the course of collection	7,778,758	1,625,575	6, 153, 183	5,923,724
	15.2 Deferred premiums, agents' balances and installments booked but				
	deferred and not yet due (including \$				
	earned but unbilled premiums)			0	0
	15.3 Accrued retrospective premiums (\$2,368,857) and				
	contracts subject to redetermination (\$22,412,674)	24,781,531		24,781,531	23,018,437
16.	Reinsurance:				
	16.1 Amounts recoverable from reinsurers			0	0
	16.2 Funds held by or deposited with reinsured companies			0	0
	16.3 Other amounts receivable under reinsurance contracts			0	0
17.	Amounts receivable relating to uninsured plans	1,730,534		441,498	187,430
	Current federal and foreign income tax recoverable and interest thereon			16,883,799	9,250,200
18.2	Net deferred tax asset			0	0
19.	Guaranty funds receivable or on deposit			0	0
20.	Electronic data processing equipment and software			0	0
21.	Furniture and equipment, including health care delivery assets				
	(\$			0	0
22.	Net adjustment in assets and liabilities due to foreign exchange rates			0	0
	Receivables from parent, subsidiaries and affiliates				0
24.	Health care (\$6,088,221) and other amounts receivable	20,630,394	14,544,520	6,085,874	6,790,234
25.	Aggregate write-ins for other than invested assets	19,289,290	1,150,976	18, 138, 314	27,342,305
26.	Total assets excluding Separate Accounts, Segregated Accounts and	405 000 001	10 010 10=	447.050.541	405 000 401
	Protected Cell Accounts (Lines 12 to 25)	435,966,621	18,610,107	417,356,514	425,392,401
27.	From Separate Accounts, Segregated Accounts and Protected Cell Accounts			0	0
28.	Total (Lines 26 and 27)	435,966,621	18,610,107	417,356,514	425,392,401
	DETAILS OF WRITE-INS	,	, ,	, , .	-,,
1101.	DETAILS OF WAITE-ING				
1102.					
1103.					
	Summary of remaining write-ins for Line 11 from overflow page			0	n
	Totals (Lines 1101 through 1103 plus 1198)(Line 11 above)	0	0	0	0
	Medicare Receivables	-	<u> </u>	10,489,723	19,775,378
	Prepaid Expenses	, ,		2,368,158	1,248,376
	City Income Tax Recoverable			1,662,829	542,192
	Summary of remaining write-ins for Line 25 from overflow page				542, 192
		19,289,290	1,150,976	18,138,314	27,342,305
2599.	Totals (Lines 2501 through 2503 plus 2598)(Line 25 above)	19,289,290	1,100,9/6	10, 138, 314	21,342,305

LIABILITIES, CAPITAL AND SURPLUS

	LIABILITIES, CAP	, ,	Current Period		Prior Year
		1	2	3	4
		Covered	Uncovered	Total	Total
1.	Claims unpaid (less \$ reinsurance ceded)				
2.	Accrued medical incentive pool and bonus amounts			, ,	
3.	Unpaid claims adjustment expenses	2,085,834		2,085,834	2,674,150
4.	Aggregate health policy reserves, including the liability of				
	\$0 for medical loss ratio rebate per the Public				40 570 000
	Health Service Act				
5.	Aggregate life policy reserves				0
6.	Property/casualty unearned premium reserve				0
7.	Aggregate health claim reserves				*
8.	Premiums received in advance			,	,
9.	General expenses due or accrued	737,052		737,052	1,950,187
10.1	9 . ,				
	(including \$ on realized gains (losses))				0
10.2	Net deferred tax liability				0
11.	Ceded reinsurance premiums payable				0
12.	Amounts withheld or retained for the account of others				
13.	Remittances and items not allocated	389,940		389,940	3,559,413
14.	Borrowed money (including \$ current) and				
	interest thereon \$ (including				
	\$ current)			0	0
15.	Amounts due to parent, subsidiaries and affiliates				· · ·
16.	Derivatives				
17.	Payable for securities				
18.	Payable for securities lending	12,617,672		12,617,672	10,382,589
19.	Funds held under reinsurance treaties (with \$				
	authorized reinsurers, \$ unauthorized				
	reinsurers and \$ certified reinsurers)			0	0
20.	Reinsurance in unauthorized and certified (\$				
	companies				0
21.	Net adjustments in assets and liabilities due to foreign exchange rates				0
22.	Liability for amounts held under uninsured plans			0	0
23.	Aggregate write-ins for other liabilities (including \$2,648,590				
	current)	· · · ·	0		2,436,845
24.	Total liabilities (Lines 1 to 23)	258,986,757	0	258,986,757	245,190,660
25.	Aggregate write-ins for special surplus funds			0	0
26.	Common capital stock				2
27.	Preferred capital stock				
28.	Gross paid in and contributed surplus	XXX	XXX	101,999,998	101,999,998
29.	Surplus notes				
30.	Aggregate write-ins for other than special surplus funds	XXX	XXX	118,700,549	118,700,549
31.	Unassigned funds (surplus)	XXX	XXX	(62,330,792)	(40,498,808)
32.	Less treasury stock, at cost:				
	32.1 shares common (value included in Line 26				
	\$	XXX	XXX		
	32.2 shares preferred (value included in Line 27				
	\$)	XXX	XXX		
33.	Total capital and surplus (Lines 25 to 31 minus Line 32)	XXX	XXX	158,369,757	180,201,741
34.	Total liabilities, capital and surplus (Lines 24 and 33)	XXX	XXX	417,356,514	425,392,401
	DETAILS OF WRITE-INS				
2301.	Miscellaneous Medicare Liabilities	1,911,285		1,911,285	949,315
2302.	Escheat Liability				765,564
2303.	Miscellaneous Liability	379,406			261,456
2398.	Summary of remaining write-ins for Line 23 from overflow page	129,744	0		460,510
2399.	Totals (Lines 2301 through 2303 plus 2398)(Line 23 above)	3,657,237	0	3,657,237	2,436,845
2501.		XXX	XXX		
2502.					
2503.					
2598.	Summary of remaining write-ins for Line 25 from overflow page				0
2599.	Totals (Lines 2501 through 2503 plus 2598)(Line 25 above)	XXX	XXX	0	0
3001.	Required Reserves				-
3001.	Hequit eu Hesel ves				
3002.					
3098.	Summary of remaining write-ins for Line 30 from overflow page				0
	Totals (Lines 3001 through 3003 plus 3098)(Line 30 above)	XXX	XXX	118,700,549	118,700,549
3099.	rotato (Ellico oco i tiliougii ocoo pius ocoo)(Ellie oc above)	^^^	^^^	110,700,349	110,700,349

STATEMENT OF REVENUE AND EXPENSES

		To	ent Year Date	Prior Year To Date	Prior Year Ended December 31
		1 Uncovered	2 Total	3 Total	4 Total
1.	Member Months	XXX		435,820	898,761
2.	Net premium income (including \$ non-health				
	premium income)				949,604,393
3.	Change in unearned premium reserves and reserve for rate credits	XXX	(1,245,677)	6,041,432	2,863,580
	Fee-for-service (net of \$ medical expenses)				
	Risk revenue				
	Aggregate write-ins for other health care related revenues				0
	Aggregate write-ins for other non-health revenues				0
	Total revenues (Lines 2 to 7)	XXX	389,540,543	492,534,948	952,467,973
	Hospital and Medical:				
	Hospital/medical benefits				
	Other professional services			, ,	26,112,583
	Outside referrals				59,798,654
	Emergency room and out-of-area				
	Prescription drugs			37,240,758	61,632,989
	Aggregate write-ins for other nospital and medical				22,169,453
	Subtotal (Lines 9 to 15)		, ,		841,246,491
	Less:	0			91,240,431
	Less: Net reinsurance recoveries				
	Total hospital and medical (Lines 16 minus 17)			402,538,862	841,246,491
	Non-health claims (net)				941,240,401
	Claims adjustment expenses, including \$16,144,772 cost				
20.	containment expenses		22 958 947	26,688,310	54,590,226
21.	General administrative expenses				92,710,145
	Increase in reserves for life and accident and health contracts				
	(including \$ increase in reserves for life only)		(10.239.964)	(25,404,633)	(33.112.103)
23.	Total underwriting deductions (Lines 18 through 22)				955,434,759
	Net underwriting gain or (loss) (Lines 8 minus 23)			37,536,481	(2,966,786)
	Net investment income earned				8,662,295
	Net realized capital gains (losses) less capital gains tax of				
	\$		481,888	1,065,984	2,479,770
27.	Net investment gains (losses) (Lines 25 plus 26)	0	4,801,330	5,589,336	11,142,065
28.	Net gain or (loss) from agents' or premium balances charged off [(amount				
	recovered \$)				
	(amount charged off \$263,041)]		(263,041)	(119,979)	(210,585)
29.	Aggregate write-ins for other income or expenses	0	(140,891)	(199,702)	(188,464)
30.	Net income or (loss) after capital gains tax and before all other federal	2007	(04 105 615)	40 006 106	7 776 000
24	income taxes (Lines 24 plus 27 plus 28 plus 29)				7,776,230
	Federal and foreign income taxes incurred		(16,369,030)	35,959,133	(2,379,942)
	Net income (loss) (Lines 30 minus 31)	XXX	(10,309,030)	35,959,135	10, 130, 172
0601.	DETAILS OF WRITE-INS	2007			
0602.		XXX			
0603.					
	Summary of remaining write-ins for Line 6 from overflow page				0
	Totals (Lines 0601 through 0603 plus 0698)(Line 6 above)	XXX	0	0	0
0701.					
0702.					
0703.					
	Summary of remaining write-ins for Line 7 from overflow page				0
	Totals (Lines 0701 through 0703 plus 0798)(Line 7 above)	XXX	0	0	0
	Pool Recoveries - Stop Loss		0	(99,424)	(301,376)
1402.					
1403					
1498.	Summary of remaining write-ins for Line 14 from overflow page			0	0
	Totals (Lines 1401 through 1403 plus 1498)(Line 14 above)	0	-	(99,424)	(301,376)
2901.	Miscellaneous (expense) income		(140,891)	(199,702)	(188,464)
2902.					
2903					
2998.	Summary of remaining write-ins for Line 29 from overflow page	0	0	0	0
2999.	Totals (Lines 2901 through 2903 plus 2998)(Line 29 above)	0	(140,891)	(199,702)	(188,464)

STATEMENT OF REVENUE AND EXPENSES (Continued)

	STATEMENT OF REVENUE AND EX	PENSES (C	<u>continued</u>	
		1 Current Year to Date	2 Prior Year to Date	3 Prior Year Ended December 31
	CAPITAL AND SURPLUS ACCOUNT			
33.	Capital and surplus prior reporting year	180,201,741	157 , 155 , 770	157, 155,770
34.	Net income or (loss) from Line 32	(16,369,030)	35,959,133	10 , 156 , 172
35.	Change in valuation basis of aggregate policy and claim reserves			
36.	Change in net unrealized capital gains (losses) less capital gains tax of \$48, 124	181,036	(232,801)	(175,723)
37.	Change in net unrealized foreign exchange capital gain or (loss)			
38.	Change in net deferred income tax	48 , 124	10,972,528	(46,712)
39.	Change in nonadmitted assets	(5,692,114)	(909, 117)	13,112,234
40	Change in unauthorized and certified reinsurance	0	0	0
41.	Change in treasury stock	0	0	0
42.	Change in surplus notes	0	0	0
43.	Cumulative effect of changes in accounting principles.			
44.	Capital Changes:			
	44.1 Paid in			0
	44.2 Transferred from surplus (Stock Dividend).	0	0	0
	44.3 Transferred to surplus.			
45.	Surplus adjustments:			
	45.1 Paid in	0	0	0
	45.2 Transferred to capital (Stock Dividend)			
	45.3 Transferred from capital			
46.	Dividends to stockholders			
47.	Aggregate write-ins for gains or (losses) in surplus	0	0	0
48.	Net change in capital & surplus (Lines 34 to 47)	(21,831,984)	45,789,743	23,045,971
49.	Capital and surplus end of reporting period (Line 33 plus 48)	158,369,757	202,945,513	180,201,741
	DETAILS OF WRITE-INS			
4701.				
4702.				
4703.				
4798.	Summary of remaining write-ins for Line 47 from overflow page	0	0	0
4799.	Totals (Lines 4701 through 4703 plus 4798)(Line 47 above)	0	0	0

CASH FLOW

	CASH FLOW			
		1 Current Year To Date	2 Prior Year To Date	3 Prior Year Ended December 31
	Cash from Operations			
1.	Premiums collected net of reinsurance	387,556,965	483,500,680	953,888,306
2.	Net investment income	5,685,567	6,071,354	11,771,247
3.	Miscellaneous income	0	0	0
4.	Total (Lines 1 to 3)	393,242,532	489,572,034	965,659,553
5.	Benefit and loss related payments	404,798,567	399,963,925	792,879,404
6.	Net transfers to Separate Accounts, Segregated Accounts and Protected Cell Accounts			
7.	Commissions, expenses paid and aggregate write-ins for deductions	50,526,991	70,810,766	148,365,671
8.	Dividends paid to policyholders			
9.	Federal and foreign income taxes paid (recovered) net of \$ tax on capital gains (losses)	0	1	3,756,144
10.	Total (Lines 5 through 9)	455,325,558	470,774,692	945,001,219
11.	Net cash from operations (Line 4 minus Line 10)	(62,083,026)	18,797,342	20,658,334
11.	Net cash from operations (Line 4 minus Line 10)	(02,003,020)	10,797,342	20,000,004
	Cash from Investments			
12.	Proceeds from investments sold, matured or repaid:			
	12.1 Bonds	40,565,680	52,726,816	95,453,423
	12.2 Stocks			0
	12.3 Mortgage loans			0
	12.4 Real estate			0
	12.5 Other invested assets			
	12.6 Net gains or (losses) on cash, cash equivalents and short-term investments	0	(19,992)	(19,992)
	12.7 Miscellaneous proceeds	764,971	523,825	0
	12.8 Total investment proceeds (Lines 12.1 to 12.7)	41,330,651	53,230,649	95,433,431
13.	Cost of investments acquired (long-term only):			
	13.1 Bonds	45,970,383	41,943,324	93, 190,892
	13.2 Stocks	0	0	0
	13.3 Mortgage loans	0	0	0
	13.4 Real estate	0	0	0
	13.5 Other invested assets	0	0	0
	13.6 Miscellaneous applications	2,235,083	438,646	6,546,266
	13.7 Total investments acquired (Lines 13.1 to 13.6)	48,205,466	42,381,970	99,737,158
14.	Net increase (or decrease) in contract loans and premium notes	0	0	0
15.	Net cash from investments (Line 12.8 minus Line 13.7 and Line 14)	(6,874,815)	10,848,679	(4,303,727)
	Cash from Financing and Miscellaneous Sources			
16.	Cash provided (applied):			
	16.1 Surplus notes, capital notes	0	0	0
	16.2 Capital and paid in surplus, less treasury stock	0	0	0
	16.3 Borrowed funds	0	0	0
	16.4 Net deposits on deposit-type contracts and other insurance liabilities	0	0	0
	16.5 Dividends to stockholders	0	0	0
	16.6 Other cash provided (applied)	53,940,657	(6,271,946)	3,492,675
17.	Net cash from financing and miscellaneous sources (Line 16.1 through Line 16.4 minus Line 16.5 plus Line 16.6)	53,940,657	(6,271,946)	3,492,675
	RECONCILIATION OF CASH, CASH EQUIVALENTS AND SHORT-TERM INVESTMENTS			
18.	Net change in cash, cash equivalents and short-term investments (Line 11, plus Lines 15 and 17)	(15,017,184)	23,374,075	19,847,282
19.	Cash, cash equivalents and short-term investments:			
		28,493,763	8,646,481	8,646,481
	19.2 End of period (Line 18 plus Line 19.1)	13,476,579	32,020,556	28,493,763

Note: Supplemental disclosures of cash flow information for non-cash transactions:		

EXHIBIT OF PREMIUMS, ENROLLMENT AND UTILIZATION

	1	Comprehe (Hospital &	ensive Medical)	4	5	6	7	8	9	10
	Total	2 Individual	3 Group	Medicare Supplement	Vision Only	Dental Only	Federal Employees Health Benefit Plan	Title XVIII Medicare	Title XIX Medicaid	Other
	Total	IIIdividdai	Стоир	Опристеп	Offiny	Offiny	i ian	Wedicare	Wedicaid	Other
Total Members at end of:										
1. Prior Year	73,879	0	1,921	0	0	0	0	71,958	0	
2. First Quarter	61,036	0	1,935	0	0	0	0	59,101	0	
3. Second Quarter	59,215		1,946					57,269		
4. Third Quarter	0									
5. Current Year	0									
6. Current Year Member Months	365,288		11,641					353,647		
Total Member Ambulatory Encounters for Period:										
7 Physician	592,026		12,082					579,944		
8. Non-Physician	334,628		10,394					324,234		
9. Total	926,654	0	22,476	0	0	0	0	904, 178	0	
10. Hospital Patient Days Incurred	66,388		596					65,792		
11. Number of Inpatient Admissions	7,853		72					7,781		
12. Health Premiums Written (a)	390,786,220	705,239	9,572,622					380,508,378		(1
13. Life Premiums Direct	0									
14. Property/Casualty Premiums Written	0									
15. Health Premiums Earned	389,540,542	705,239	9,572,622					379,262,701		(1
16. Property/Casualty Premiums Earned	0									
17. Amount Paid for Provision of Health Care Services	404,798,615	4,458,379	1,393,186					398,946,119		93
18. Amount Incurred for Provision of Health Care Services	381,189,216	474, 189	6,259,416					374,456,728		(1,11

CLAIMS UNPAID AND INCENTIVE POOL, WITHHOLD AND BONUS (Reported and Unreported)

Aging Analysis of U	Unpaid Claims					
1	2	3	4	5	6	7
Account	1 - 30 Days	31 - 60 Days	61 - 90 Days	91 - 120 Days	Over 120 Days	Total
Claims Unpaid (Reported)	•		•		-	
						
						<u> </u>
						<u> </u>
0299999 Aggregate accounts not individually listed-uncovered						
0399999 Aggregate accounts not individually listed-covered	23,291,653	1,774,095	1,177,964	395,550	183,594	26,822,85
50499999 Subtotals	23,291,653		1,177,964		183,594	26,822,85
0599999 Unreported claims and other claim reserves	20,201,000	1,111,000	1, 111,001	555,555	100,001	69,056,33
0699999 Total amounts withheld						00,000,00
595959 Total claims unpaid						95,879,19
0899999 Accrued medical incentive pool and bonus amounts						24.638.88

UNDERWRITING AND INVESTMENT EXHIBIT

ANALYSIS OF CLAIMS UNPAID - PRIOR YEAR - NET OF REINSURANCE

ANALYSIS OF CLAIMS UNPAID - PE			1:-1-	1114.	-	
	Claims Year to		Liab End of Curre		5	6
	1	2	3	Δ		
	On Claims Incurred Prior to January 1 of	On Claims Incurred	On Claims Unpaid Dec. 31	On Claims Incurred	Claims Incurred in Prior Years	Estimated Claim Reserve and Claim Liability December 31 of
Line of Business	Current Year	During the Year	of Prior Year	During the Year	(Columns 1 + 3)	Prior Year
Comprehensive (hospital and medical)	4,153,906	11,862,680	1,039,924	2,662,057	5, 193,830	2,824,060
2. Medicare Supplement					0	0
3. Dental Only					0	0
4. Vision Only					0	0
Federal Employees Health Benefits Plan					0	0
6. Title XVIII - Medicare	90,552,071	315,110,457	13,030,676	79,146,534	103,582,747	119,371,600
7 Title XIX - Medicaid					0	0
8. Other health	1,499	(434)			1,499	2,000
9. Health subtotal (Lines 1 to 8)	94,707,476	326,972,703	14,070,600	81,808,591	108,778,076	122,197,660
10. Healthcare receivables (a)	4,269,258	16,361,137			4,269,258	0
11. Other non-health					0	0
12. Medical incentive pools and bonus amounts	1,797,714	1,951,069	23,280,948	1,357,941	25,078,662	21,929,771
13. Totals (Lines 9-10+11+12)	92,235,932	312,562,635	37,351,548	83,166,532	129,587,480	144, 127, 431

⁽a) Excludes \$ loans or advances to providers not yet expensed.

For the purposes of the quarterly interim financial information, it is presumed that the users of the interim financial information have read or have access to the Annual Statement as of December 31, 2020. This presentation addresses only significant events occurring since the last Annual Statement.

1. Summary of Significant Accounting Policies and Going Concern

A. Accounting Practices

The accompanying financial statements of Empire HealthChoice HMO, Inc. (the "Company") have been prepared in conformity with the National Association of Insurance Commissioners' ("NAIC") Annual Statement Instructions and in accordance with accounting practices prescribed or permitted by the New York State Department of Financial Services (the "Department"). The Department has adopted accounting policies found in NAIC SAP as a component of prescribed accounting practices. Additionally, the Department has adopted certain prescribed accounting practices that differ from those found in NAIC SAP, which impact the Company, specifically 1) overdue premiums (in excess of 90 days) from state and local governments or any of its instrumentalities shall be admitted assets; in NAIC SAP, premiums over 90 days due are non-admitted; 2) certain estimated market stabilization reinsurance/pooling recoverables, stop-loss recoverables, and reinsurance recoverables are admitted assets; in NAIC SAP, these recoverables are admitted only upon notification of the refund; and 3) prepaid broker commissions are admitted assets; in NAIC SAP, prepaid broker commissions are nonadmitted assets. The Department has the right to permit other specific practices that deviate from prescribed practices. The Company has employed no permitted practices in preparing the accompanying statutory-basis financial statements.

A reconciliation of the Company's net income and capital and surplus between NAIC SAP and practices prescribed and permitted by the Department is shown below:

		SSAP#	F/S Page	F/S Line #	June 30, 2021	December 31, 2020
Net	Income					
(1)	Empire HealthChoice HMO, Inc. state basis (Page 4, Line 32, Columns 2 & 4)	XXX	XXX	XXX	\$ (16,369,030)	\$ 10,156,172
(2)	State Prescribed Practices that is an increase/(decrease) from NAIC SAP:					
(3)	State Permitted Practices that is an increase/(decrease) from NAIC SAP:					
(4)	NAIC SAP (1-2-3=4)	XXX	XXX	XXX	\$ (16,369,030)	\$ 10,156,172
<u>Sur</u>	<u>plus</u>					
(5)	Empire HealthChoice HMO, Inc. state basis (Page 3, Line 33, Columns 3 & 4)	XXX	XXX	XXX	\$158,372,103	\$ 180,201,741
(6)	State Prescribed Practices that is an increase/(decrease) from NAIC SAP:					
	Pooling/Stop Loss recoverable	6	2	25	194,103	194,103
	Prepaid Brokers' Commissions	29	2	25	2,368,158	1,248,377
	Overdue local government premiums	6	2	15.1	339,682	424,689
(7)	State Permitted Practices that is an increase/(decrease) from NAIC SAP:					
(8)	NAIC SAP (5-6-7=8)	XXX	XXX	XXX	\$155,470,160	\$ 178,334,572

B. Use of Estimates in the Preparation of the Financial Statements

No significant change.

C. Accounting Policies

- (1) No significant change.
- (2) Investment grade bonds not backed by other loans are stated at amortized cost, with amortization calculated based on the modified scientific method, using lower of yield to call or yield to maturity. Non-investment grade bonds are stated at the lower of amortized cost or fair value as determined by various third-party pricing sources.
- (3) (5) No significant change.
- (6) Loan-backed securities are stated at amortized cost. Pre-payment assumptions for loan-backed securities and structured securities were obtained from broker-dealer survey values or internal estimates. These assumptions are consistent with the current interest rate and economic environment. The retrospective adjustment method is used to value all loan-backed securities. Non-investment grade loan-backed securities are stated at the lower of amortized cost or fair value.
- (7) (14) No significant change.

D. Going Concern

Not applicable.

2. Accounting Changes and Corrections of Errors

Not applicable.

3. Business Combinations and Goodwill

Not applicable.

4. Discontinued Operations

Not applicable.

5. Investments

A. - C.

Not applicable.

D. Loan-Backed Securities

- (1) Prepayment assumptions for single-class and multi-class mortgage-backed and asset-backed securities were obtained from broker-dealer survey values or internal estimates. The Company used various third-party pricing sources in determining the market value of its loan-backed securities.
- (2) The Company did not recognize other-than-temporary impairments ("OTTI") on its loan-backed securities during the six months ended June 30, 2021.
- (3) The Company did not recognize OTTI on its loan-backed securities at June 30, 2021.

- (4) All impaired securities (fair value is less than cost or amortized cost) for which an OTTI has not been recognized in earnings as a realized loss (including securities with a recognized OTTI for non-interest related declines when a non-recognized interest related impairment remains):
 - a. The aggregate amount of unrealized losses:

1.	Less than 12 Months	\$	(104,795)
----	---------------------	----	-----------

- 2. 12 Months or Longer \$ —
- b. The aggregate related fair value of securities with unrealized losses:

Less than 12 Months \$ 18,114,896

2. 12 Months or Longer \$ —

(5) The Company's bond portfolio is sensitive to interest rate fluctuations, which impact the fair value of individual securities. Unrealized losses on bonds were primarily caused by the effects of the interest rate environment and the widening of credit spreads on certain securities. The Company currently has the ability and intent to hold these securities until their full cost can be recovered. Therefore, the Company does not believe the unrealized losses represent an OTTI at June 30, 2021.

E. Dollar Repurchase Agreements and/or Securities Lending Transactions

- (1) Not applicable.
- (2) No significant change.
- (3) Collateral Received
 - a. No significant change.
 - b. The fair value of that collateral and of the portion of that collateral that it has sold or repledged

12,618,169

- c. No significant change.
- (4) Not applicable.
- (5) No significant change.
- (6) Not applicable.
- (7) Not applicable.

F. Repurchase Agreements Transactions Accounted for as Secured Borrowing

The Company did not enter into repurchase agreement transactions accounted for as secured borrowing at June 30, 2021.

G. Reverse Repurchase Agreements Transactions Accounted for as Secured Borrowing

The Company did not enter into reverse repurchase agreement transactions accounted for as a secured borrowing at June 30, 2021.

H. Repurchase Agreements Transactions Accounted for as a Sale

The Company did not enter into repurchase agreement transactions accounted for as a sale at June 30 2021.

I. Reverse Repurchase Agreements Transactions Accounted for as a Sale

The Company did not enter into reverse repurchase agreement transactions accounted for as a sale at June 30, 2021.

J. Real Estate

No significant change.

K. Investments in Low-Income Housing Tax Credits

No significant change.

L. Restricted Assets

No significant change.

M. Working Capital Finance Investments

Not applicable.

N. Offsetting and Netting of Assets and Liabilities

The Company had no netted assets and liabilities at June 30, 2021.

O. 5GI Securities

The Company has no 5GI Securities as of June 30, 2021.

P. Short Sales

The Company did not have any short sales at June 30, 2021.

Q. Prepayment Penalty and Acceleration Fees

(1) Number of CUSIPs 3
(2) Aggregate Amount of Investment Income \$ 212,192

R. Reporting Entity's Share of Cash Pool by Asset Type

The Company did not participate in a cash pool at June 30, 2021.

6. Joint Ventures, Partnerships and Limited Liability Companies

Not applicable.

7. Investment Income

No significant change.

8. Derivative Instruments

Not applicable.

9. Income Taxes

No significant change.

10. Information Concerning Parent, Subsidiaries, Affiliates and Other Related Parties

A. Nature of the Relationship

No significant change.

B. Significant Transactions for the Period

No significant change.

C. Transactions with Related Parties who are not Reported on Schedule Y

No significant change.

D. Amounts Due to or from Related Parties

At June 30, 2021, the Company reported no amounts due from affiliates and \$108,252,949 due to affiliates. The payable balance represents intercompany transactions that will be settled in accordance with the settlement terms of the intercompany agreement.

E. - O.

No significant change.

11. Debt

Not applicable.

12. Retirement Plans, Deferred Compensation, Postemployment Benefits and Compensated Absences and Other Postretirement Benefit Plans

A. Defined Benefit Plan

Not applicable.

- **B.** Not applicable.
- C. Not applicable.
- **D.** Not applicable.

E. Defined Contribution Plans

Not applicable.

F. Multiemployer Plans

The Company does not participate in a multiemployer plan.

G. Consolidated/Holding Company Plans

No significant change.

H. Post Employment Benefits and Compensated Absences

Not applicable.

I. Impact of Medicare Modernization Act on Postretirement Benefits (INT 04-17)

Not applicable.

13. Capital and Surplus, Shareholders' Dividend Restrictions and Quasi-Reorganizations

No significant change.

14. Liabilities, Contingencies and Assessments

A. - E.

No significant change.

F. All Other Contingencies

Litigation and regulatory proceedings

Cigna Corporation Merger Litigation

In July 2015, Anthem and Cigna Corporation, or Cigna, announced that Anthem entered into the Agreement and Plan of Merger, or Cigna Merger Agreement, pursuant to which Anthem would acquire all outstanding shares of Cigna. In July 2016, the U.S. Department of Justice, or DOJ, along with certain state attorneys general, filed a civil antitrust lawsuit in the U.S. District Court for the District of Columbia, or District Court, seeking to block the merger. In February 2017, Cigna purported to terminate the Cigna Merger Agreement and commenced litigation against Anthem in the Delaware Court of Chancery, or Delaware Court, seeking damages, including the \$1,850,000,000 termination fee pursuant to the terms of the Cigna Merger Agreement, and a declaratory judgment that its purported termination of the Cigna Merger Agreement was lawful, among other claims, which is captioned *Cigna Corp. v. Anthem Inc.*

Also in February 2017, Anthem initiated their own litigation against Cigna in the Delaware Court seeking a temporary restraining order to enjoin Cigna from terminating the Cigna Merger Agreement, specific performance compelling Cigna to comply with the Cigna Merger Agreement and damages, which is captioned *Anthem Inc. v. Cigna Corp.* In April 2017, the U.S. Circuit Court of Appeals for the District of Columbia affirmed the ruling of the District Court, which blocked the merger. In May 2017, after the Delaware Court denied Anthem's motion to enjoin Cigna from terminating the Cigna Merger Agreement, Anthem delivered to Cigna a notice terminating the Cigna Merger Agreement.

In the Delaware Court litigation, trial commenced in late February 2019 and concluded in March 2019. The Delaware Court held closing arguments in November 2019 and took the matter under consideration. In August 2020, the Delaware Court issued an opinion finding that neither party was owed damages and that Anthem did not owe Cigna the \$1,850,000,000 termination fee. The Delaware Court issued an order implementing its opinion in October 2020. Cigna filed its notice of appeal in November 2020 challenging the Court's decision that Anthem did not owe Cigna a termination fee. Cigna filed its appellate brief in December 2020, and Anthem filed their response in January 2021. Oral argument before the Delaware Supreme Court was held in April 2021. In May 2021, the Delaware Supreme Court affirmed the trial court's decision. This matter is now concluded.

In October 2018, a shareholder filed a derivative lawsuit in the State of Indiana Marion County Superior Court, captioned *Henry Bittmann, Derivatively, et al. v. Joseph R Swedish, et al.*, purportedly on behalf of Anthem and its shareholders against certain

current and former directors and officers alleging breaches of fiduciary duties, unjust enrichment and corporate waste associated with the Cigna Merger Agreement. This case had been stayed at the request of the parties pending the outcome of our litigation with Cigna in the Delaware Court. In May 2021, the Delaware Supreme Court affirmed the trial court's decision. As a result of this opinion, the parties agreed to submit a stipulated request for dismissal. The Court agreed and dismissed the case in May, 2021. This matter is now concluded.

There are no other significant changes to Other Contingencies.

15. Leases

No significant change.

16. Information About Financial Instruments With Off-Balance Sheet Risk and Financial Instruments With Concentrations of Credit Risk

Not applicable.

17. Sale, Transfer and Servicing of Financial Assets and Extinguishments of Liabilities

A. Transfers of Receivables Reported as Sales

Not applicable.

B. Transfer and Servicing of Financial Assets

- (1) The Company participates in a securities lending program whereby marketable securities in its investment portfolio are transferred to independent brokers or dealers. At June 30, 2021 the fair value of securities loaned was \$12,350,999 and the carrying value of securities loaned was \$11,615,525.
- (2) (7) Not applicable.

C. Wash Sales

- (1) In the course of the Company's asset management, securities may be sold and reacquired within 30 days of the sale date to enhance the yield on the investments.
- (2) At June 30, 2021, there were no wash sales involving securities with an NAIC designation of 3 or below or unrated.

18. Gain or Loss to the Reporting Entity from Uninsured Plans and the Uninsured Portion of Partially Insured Plans

A. Administrative Services Only Plans

Not applicable.

B. Administrative Services Contract Plans

Not applicable.

C. Medicare or Other Similarly Structured Cost-Based Reimbursement Contract

No significant change.

19. Direct Premium Written/Produced by Managing General Agents/Third Party Administrators

Not applicable.

20. Fair Value Measurements

A.

(1) Fair Value Measurement at Reporting Date

Description for each class of asset or liability	(Level 1)	(Level 2)	(Level 3)	Net Asset Value (NAV)	Total
a. Assets at fair value					
Bonds					
Industrial and misc	_	- \$1,233,120		_	\$ 1,233,120
Total bonds	\$ -	- \$1,233,120	\$ —	s —	\$ 1,233,120
Total assets at fair value/NAV	\$ -	- \$1,233,120	s —	s —	\$ 1,233,120

(2) Fair Value Measurement in (Level 3) of the Fair Value Hierarchy

There are no investments in Level 3 as of June 30, 2021.

- (3) The Company's policy is to recognize transfers between Levels, if any, as of the beginning of the reporting period.
- (4) Fair values of bonds are based on quoted market prices, where available. These fair values are obtained primarily from third party pricing services, which generally use Level 1 or Level 2 inputs, for the determination of fair value to facilitate fair value measurements and disclosures. Level 2 securities primarily include United States government securities, corporate securities, securities from states, municipalities and political subdivisions, mortgage-backed securities and certain other asset-backed securities. For securities not actively traded, the pricing services may use quoted market prices of comparable instruments or discounted cash flow analyses, incorporating inputs that are currently observable in the markets for similar securities. Inputs that are often used in the valuation methodologies include, but are not limited to, broker quotes, benchmark yields, credit spreads, default rates and prepayment speeds. The Company has controls in place to review the pricing services' qualifications and procedures used to determine fair values. In addition, the Company periodically reviews the pricing services' pricing methodologies, data sources and pricing inputs to ensure the fair values obtained are reasonable.

Certain bonds, primarily corporate debt securities, are designated Level 3. For these securities, the valuation methodologies may incorporate broker quotes or discounted cash flow analyses using assumptions for inputs such as expected cash flows, benchmark yields, credit spreads, default rates and prepayment speeds that are not observable in the markets.

There have been no significant changes in the valuation techniques during the current period.

B. Fair Value Measurements Under Other Accounting Pronouncements

Not applicable.

C. Financial Instruments

Type of Financial Instrument	Aggregate Fair Value	Admitted Assets	(Level 1)	(Level 2)	(Level 3)	Net Asset Value ("NAV")	Not Practicable (Carrying Value)
Bonds	\$331,130,478	\$315,861,549	\$ —	\$331,130,478	\$ —	\$ —	\$ —
Securities lending collateral asset	12,618,169	12,617,672	_	12,618,169	_	_	

D. Not Practicable to Estimate Fair Value

There are no financial instruments that were not practicable to estimate at fair value.

E. Investments Measured at Net Asset Value

The Company has no investments measured at net asset value.

21. Other Items

No significant change.

22. Events Subsequent

Subsequent events have been considered through August 12, 2021 for the statutory statement issued on August 13, 2021. There were no events occurring subsequent to June 30, 2021 requiring recognition or disclosure.

23. Reinsurance

No significant change.

24. Retrospectively Rated Contracts & Contracts Subject to Redetermination

A. - D.

No significant change.

E. Risk Sharing Provisions of the Affordable Care Act ("ACA")

(1)	Dic Aff	If the reporting entity write accident and health insurance premium that is subject to the fordable Care Act risk sharing provisions (YES/NO)?	 Yes
(2)		pact of Risk-Sharing Provisions of the Affordable Care Act on Admitted Assets, ibilities and Revenue for the Current Year	
	a.	Permanent ACA Risk Adjustment Program Assets	
		Assets	
		 Premium adjustments receivable due to ACA Risk Adjustment (including high risk pool payments) 	\$ 973,644
		Liabilities	
		2. Risk adjustment user fees payable for ACA Risk Adjustment	\$ 330
		3. Premium adjustments payable due to ACA Risk Adjustment (including high risk pool premiums)	\$ 448,793
		Operations (Revenue & Expense)	
		Reported as revenue in premium for accident and health contracts (written/4. collected) due to ACA Risk Adjustment	\$ 854,444
		5. Reported in expenses as ACA risk adjustment user fees (incurred/paid)	\$ 8
	b.	Transitional ACA Reinsurance Program	
		Assets	
		1. Amounts recoverable for claims paid due to ACA Reinsurance	\$
		Amounts recoverable for claims unpaid due to ACA Reinsurance (contra 2. liability)	\$ _
		Amounts receivable relating to uninsured plans for contributions for ACA 3. Reinsurance	\$ _
		Liabilities	
		Liabilities for contributions payable due to ACA Reinsurance - not reported as 4. ceded premium	\$ _
		5. Ceded reinsurance premiums payable due to ACA Reinsurance	\$ _
		Liability for amounts held under uninsured plans contributions for ACA 6. Reinsurance	\$ _
		Operations (Revenue & Expense)	
		7. Ceded reinsurance premiums due to ACA Reinsurance	\$ _
		Reinsurance recoveries (income statement) due to ACA Reinsurance payments or 8. expected payments	\$ _
		9. ACA Reinsurance contributions - not reported as ceded premium	\$
	c.	Temporary ACA Risk Corridors Program	
		Assets	
		1. Accrued retrospective premium due to ACA Risk Corridors	\$
		Liabilities	
		Reserve for rate credits or policy experience rating refunds due to ACA Risk 2. Corridors	\$ _
		Operations (Revenue & Expense)	
		3. Effect of ACA Risk Corridors on net premium income (paid/received)	\$
		4. Effect of ACA Risk Corridors on change in reserves for rate credits	\$
		ine items where the amount is zero is due to no balance and/or no activity as of the eporting date.	

(3) Roll-forward of prior year ACA risk-sharing provisions for the following asset (gross of any nonadmission) and liability balances, along with the reasons for adjustments to prior year balance.

			Ye	ar on Busine	uring the Prior usiness Written tember 31 of the		en Current Year on Business			asiness	Di	ifferences			Adjustments					Unsettled Balances as of the Reporting Date			
			Pri	or Year		1 of the	31	of the Prior	Yea	r	Ac Pa	rior Year cerued Less syments Col 1 - 3)	Ac Pa	or Year crued Less yments ol 2 - 4)		Prior Year lances	Y	Prior ear alances		Balar Prior	ulative nce from Years 1 - 3 + 7)	Bala Prio	nulative ince from r Years 2 - 4 + 8)
			1		2		3		4		5		6		7		8			9		10	
			Re	ceivable	(Pa	yable)	Re	ceivable	(Pa	ayable)	Ro	eceivable	(Pa	ayable)	Re	ceivable	(P	ayable)	Ref	Rece	ivable	(Pay	able)
a.	Pern Prog	nanent ACA Risk Adjustment gram																					
	1.	Premium adjustments receivable (including high risk pool payments)	\$	1,357,284	\$		\$	391,552	\$		s	965,732	\$		s	114	\$		A	\$	965,846	\$	
	2.	Premium adjustments (payable) (including high risk pool premiums)	\$		\$	848,309	\$	_	\$	194,547	s	_	s	653,762	s	_	\$	(207,606)	В	s		\$	446,156
	3.	Subtotal ACA Permanent Risk Adjustment Program	\$	1,357,284	\$	848,309	\$	391,552	\$	194,547	\$	965,732	\$	653,762	s	114	\$	(207,606)		s	965,846	\$	446,156
b.	Tran Prog	nsitional ACA Reinsurance gram																					
	1.	Amounts recoverable for claims paid	\$		\$	_	\$	_	\$	_	\$		\$		s	_	\$	_	С	s		\$	
	2.	Amounts recoverable for claims unpaid (contra liability)	\$	_	\$	_	\$	_	\$	_	\$	_	\$	=	\$	_	\$	_	D	\$	_	\$	
	3.	Amounts receivable relating to uninsured plans	\$	_	\$	_	\$	_	\$	_	\$	_	\$	_	\$	_	\$	_	Е	s	_	\$	
	4.	Liabilities for contributions payable due to ACA Reinsurance - not reported as ceded premium	\$	_	\$	_	\$	_	\$	_	s	_	\$	_	\$	_	\$	_	F	s	_	\$	_
	5.	Ceded reinsurance premiums payable	\$	_	\$	_	\$	_	\$	_	\$	_	\$	_	\$	_	\$	_	G	s	_	s	
	6	Liability for amounts held under uninsured plans	\$	_	\$	_	\$	_	\$	_	\$	_	s	_	\$	_	\$	_	Н	s	_	s	
	7.	Subtotal ACA Transitional Reinsurance Program	\$	_	\$	_	\$	=	\$	_	\$	_	\$	_	s	_	\$	_		s	_	\$	
c.	Tem Prog	nporary ACA Risk Corridors gram																					
	1.	Accrued retrospective premium	\$		\$		\$	_	\$	_	\$	_	\$		\$		\$	_	I	s		\$	
	2.	Reserve for rate credits or policy experience rating refunds	\$		\$	_	\$	_	\$		\$	_	\$	_	\$	_	\$	_	J	\$		\$	
	3.	Subtotal ACA Risk Corridors Program	\$		\$	_	\$	_	\$	_	\$		\$	_	\$	_	\$	_		\$		\$	
d.		d for ACA Risk Sharing visions	\$	1,357,284	\$	848,309	\$	391,552	\$	194,547	\$	965,732	\$	653,762	\$	114	\$	(207,606)		\$	965,846	\$	446,156

Explanations of adjustments

A Adjustments were made to reflect the ending balance in the Centers for Medicare & Medicaid Services "Summary Report on Permanent Risk Adjustment Transfers for the 2019 Benefit Year."

B Adjustments were made to reflect the ending balance in the Centers for Medicare & Medicaid Services "Summary Report on Permanent Risk Adjustment Transfers for the 2019 Benefit Year."

C Not applicable.

D Not applicable.

E Not applicable.

F Not applicable.

G Not applicable.

H Not applicable.

Not applicable.
 Not applicable.

J Not applicable.

(4) Roll-Forward of Risk Corridors Asset and Liability Balances by Program Benefit Year.

Risk	Corridors Program Year	Prior Y	ear c	Ouring on Busi Before	iness	the	eived or Curren	t Year	on		Differ	ences			Adj	ustme	nts			tled Bala Reporti		
		Dece		31 of		Befor	re Dece the Pric	mber 3	31 of	Acc L Payı	Year rued ess nents 1 - 3)	Prior Accr Le Paym (Col 2	rued ss ients		Prior ear inces	To I Ye Bala	ear		Cumu Balance Prior (Col 1 -	e from Years	Balan Prio	nulative nce from r Years 2 - 4 + 8)
		1			2		3	4	4		5	(5		7		8		9	,		10
		Receiv	able	(Pay	able)	Rece	ivable	(Paya	able)	Rece	ivable	(Paya	ıble)	Recei	ivable	(Pay	able)	Ref	Recei	vable	(Pa	yable)
a.	2014																					
1.	Accrued retrospective premium	s	_	s	_	\$	_	\$	_	\$	_	\$	_	\$	_	\$	_	A	\$	_	\$	_
2.	Reserve for rate credits for policy experience rating refunds	s	_	s	_	\$	_	\$	_	\$	_	\$	_	\$	_	\$	_	В	s	_	\$	_
b.	2015																					
1.	Accrued retrospective premium	s	_	s		\$	_	\$	_	\$	_	\$		\$	_	\$	_	С	\$	_	\$	_
2.	Reserve for rate credits for policy experience rating refunds	s	_	s	_	\$	_	\$	_	\$	_	\$	_	\$	_	\$	_	D	\$	_	\$	_
c.	2016																					
1.	Accrued retrospective premium	s	_	s		\$	_	\$	_	\$	_	\$		\$	_	\$	_	Е	\$	_	\$	_
2.	Reserve for rate credits for policy experience rating refunds	s	_	s	_	\$	_	\$	_	\$	_	\$	_	\$	_	\$	_	F	s	_	\$	_
d.	Total for Risk Corridors	s		s	_	\$	_	s		s		s		s		s			\$	_	\$	

Explanations of adjustments

- A Not applicable.
- B Not applicable.
- C Not applicable.
- D Not applicable.
- E Not applicable.
- F Not applicable.

24E(4)d (Columns 1 through 10) should equal 24E(3)c3 (Column 1 through 10 respectively)

(5) ACA Risk Corridors Receivable as of Reporting Date.

	Risk Corridors Program Year	bo	1 mated Amount to e Filed or Final nount Filed with CMS	Im	Non-Accrued Amounts for pairment or Other Reasons	F	3 Amounts received from CMS	4 sset Balance (Gross if Non-admissions) (1 - 2 - 3)	5 Non-admitted Amount	6 Net Admitted Asset (4 - 5)
a.	2014	\$	_	\$	_	\$	_	\$ _	s —	<u> </u>
b.	2015	\$	_	\$	_	\$	_	\$ _	s —	s —
c.	2016	\$	8,305,585	\$	41,465	\$	8,264,120	\$ _	s —	s —
d.	Total $(a + b + c)$	\$	8,305,585	\$	41,465	\$	8,264,120	\$ _	s —	s —

 $24E(5)d \ (Columns\ 4)\ should\ equal\ 24E(3)c1\ (Column\ 9)$ $24E(5)d \ (Columns\ 6)\ should\ equal\ 24E(2)c1$

25. Change in Incurred Claims and Claim Adjustment Expenses

- **A.** The estimated cost of claims and claim adjustment expense attributable to insured events of prior years decreased by \$11,635,390 during 2021. This is approximately 7.9% of unpaid claims and claim adjustment expenses of \$146,801,582 as of December 31, 2020. The redundancy reflects the decreases in estimated claims and claims adjustment expenses as a result of claims payment during the year, and as additional information is received regarding claims incurred prior to 2021. Recent claim development trends are also taken into account in evaluating the overall adequacy of unpaid claims and unpaid claim adjustment expense.
- **B.** There were no significant changes in methodologies and assumptions used in calculating the liability for unpaid losses and loss adjustment expenses.

26. Intercompany Pooling Arrangements

Not applicable.

27. Structured Settlements

Not applicable.

28. Health Care Receivables

No significant change.

29. Participating Policies

Not applicable.

30. Premium Deficiency Reserves

1. Liability carried for premium deficiency reserves	\$	7,4	00,732
2. Date of the most recent evaluation of this liability		June 30	0, 2021
3. Was anticipated investment income utilized in the calculation?	Yes	No	X

31. Anticipated Salvage and Subrogation

No significant change.

GENERAL INTERROGATORIES

PART 1 - COMMON INTERROGATORIES

GENERAL

2.1 2.2 3.1 3.2 3.3 3.4 3.5 4.1	If yes, has the report been filed with the domiciliary state? Has any change been made during the year of this statement in the oreporting entity? If yes, date of change: Is the reporting entity a member of an Insurance Holding Company S is an insurer? If yes, complete Schedule Y, Parts 1 and 1A. Have there been any substantial changes in the organizational chart of the response to 3.2 is yes, provide a brief description of those changes in the reporting entity publicly traded or a member of a publicly traded of the response to 3.4 is yes, provide the CIK (Central Index Key) code that the reporting entity been a party to a merger or consolidation during the yes, complete and file the merger history data file with the NAIC. If yes, provide the name of the entity, NAIC Company Code, and stated ceased to exist as a result of the merger or consolidation.	system consisting of since the prior quart ages. Id group?	two or more affiliated er end?	or deed of settlement	of the	Yes [Yes [Yes [Yes [O	X] X] X]	No []
2.2 3.1 3.2 3.3 3.4 3.5 4.1	If yes, date of change: Is the reporting entity a member of an Insurance Holding Company S is an insurer? If yes, complete Schedule Y, Parts 1 and 1A. Have there been any substantial changes in the organizational chart if the response to 3.2 is yes, provide a brief description of those change. If the reporting entity publicly traded or a member of a publicly traded if the response to 3.4 is yes, provide the CIK (Central Index Key) coducted. Has the reporting entity been a party to a merger or consolidation durifyes, complete and file the merger history data file with the NAIC. If yes, provide the name of the entity, NAIC Company Code, and state ceased to exist as a result of the merger or consolidation.	system consisting of since the prior quart ages. d group?	two or more affiliated erer end?	I persons, one or more	e of which	Yes [Yes [Yes [X] X] X]	No [] No [X] No [] 6039
3.1 3.2 3.3 3.4 3.5 4.1	Is the reporting entity a member of an Insurance Holding Company S is an insurer? If yes, complete Schedule Y, Parts 1 and 1A. Have there been any substantial changes in the organizational chart of the response to 3.2 is yes, provide a brief description of those changes in the reporting entity publicly traded or a member of a publicly traded of the response to 3.4 is yes, provide the CIK (Central Index Key) codes the reporting entity been a party to a merger or consolidation during the provide the reporting entity been a party to a merger or consolidation during the provide the name of the entity, NAIC Company Code, and state ceased to exist as a result of the merger or consolidation.	system consisting of since the prior quart ages. If group?	two or more affiliated erer end?	I persons, one or more	of which	Yes [Yes [] X] 00115	No [X] No []
3.2 3.3 3.4 3.5 4.1	If yes, complete Schedule Y, Parts 1 and 1A. Have there been any substantial changes in the organizational chart of the response to 3.2 is yes, provide a brief description of those changes in the reporting entity publicly traded or a member of a publicly traded of the response to 3.4 is yes, provide the CIK (Central Index Key) code that the reporting entity been a party to a merger or consolidation durifyes, complete and file the merger history data file with the NAIC. If yes, provide the name of the entity, NAIC Company Code, and state ceased to exist as a result of the merger or consolidation.	since the prior quart nges. d group?	er end?	?		Yes [Yes [] X] 00115	No [X] No []
3.3 3.4 3.5 4.1	If the response to 3.2 is yes, provide a brief description of those chan N/A Is the reporting entity publicly traded or a member of a publicly traded If the response to 3.4 is yes, provide the CIK (Central Index Key) cod Has the reporting entity been a party to a merger or consolidation dur If yes, complete and file the merger history data file with the NAIC. If yes, provide the name of the entity, NAIC Company Code, and state ceased to exist as a result of the merger or consolidation.	nges. d group? le issued by the SEC	C for the entity/group.	?	<u></u>	Yes [X] 00115	No []
3.4 3.5 4.1	Is the reporting entity publicly traded or a member of a publicly traded of the response to 3.4 is yes, provide the CIK (Central Index Key) code that the reporting entity been a party to a merger or consolidation durifyes, complete and file the merger history data file with the NAIC. If yes, provide the name of the entity, NAIC Company Code, and state ceased to exist as a result of the merger or consolidation.	d group?le issued by the SEC	C for the entity/group.	?	<u> </u>	0	00115	6039
3.5 4.1	If the response to 3.4 is yes, provide the CIK (Central Index Key) cod. Has the reporting entity been a party to a merger or consolidation durif yes, complete and file the merger history data file with the NAIC. If yes, provide the name of the entity, NAIC Company Code, and state ceased to exist as a result of the merger or consolidation.	le issued by the SEC	C for the entity/group.	?	<u> </u>	0	00115	6039
4.1	Has the reporting entity been a party to a merger or consolidation durif yes, complete and file the merger history data file with the NAIC. If yes, provide the name of the entity, NAIC Company Code, and state ceased to exist as a result of the merger or consolidation.	ring the period cover	red by this statement	?	_			
	If yes, complete and file the merger history data file with the NAIC. If yes, provide the name of the entity, NAIC Company Code, and state ceased to exist as a result of the merger or consolidation.		•			Yes [1	No [X]
	ceased to exist as a result of the merger or consolidation.	e of domicile (use tv	vo letter state abbrev	iation) for any entity th			•	
	1			audity for any entity th	at has			
	Name of Entity	N/	2 AIC Company Code	3 State of Domicile				
	If the reporting entity is subject to a management agreement, includir in-fact, or similar agreement, have there been any significant change if yes, attach an explanation.	ng third-party adminies regarding the term	strator(s), managing as of the agreement c	general agent(s), atto or principals involved?	rney- Yes [] No	[Х] N/A [
6.1	State as of what date the latest financial examination of the reporting	entity was made or	is being made		<u>-</u>	1	2/31/	2019
	State the as of date that the latest financial examination report becan date should be the date of the examined balance sheet and not the d					1	2/31/	2016
	State as of what date the latest financial examination report became the reporting entity. This is the release date or completion date of the date).	e examination report	and not the date of t	he examination (balan	ce sheet	1	0/16/	2018
6.5	By what department or departments? New York State Department of Financial Services Have all financial statement adjustments within the latest financial ex statement filed with Departments?] No]] N/A [X
6.6	Have all of the recommendations within the latest financial examination	ion report been com	plied with?		Yes [X] No	[] N/A [
	Has this reporting entity had any Certificates of Authority, licenses or revoked by any governmental entity during the reporting period?					Yes []	No [X]
7.2	If yes, give full information:							
8.1	ls the company a subsidiary of a bank holding company regulated by	the Federal Reserv	e Board?			Yes []	No [X]
8.2	If response to 8.1 is yes, please identify the name of the bank holding	g company.						
8.3	Is the company affiliated with one or more banks, thrifts or securities	firms?				Yes []	No [X]
	If response to 8.3 is yes, please provide below the names and locatic regulatory services agency [i.e. the Federal Reserve Board (FRB), the Insurance Corporation (FDIC) and the Securities Exchange Commiss	e Office of the Com	ptroller of the Current	cy (OCC), the Federal				
	1 Affiliate Name	Loca	2 ation (City, State)	3 FRB	4 5 OCC FDIG	6 SEC		

GENERAL INTERROGATORIES

9.1	are the senior officers (principal executive officer, principal financial officer, principal accounting officer or controlle similar functions) of the reporting entity subject to a code of ethics, which includes the following standards?			Yes [Х]	No []
	(b) Full, fair, accurate, timely and understandable disclosure in the periodic reports required to be filed by the repor	rting er	ntity;				
	(c) Compliance with applicable governmental laws, rules and regulations;						
	(d) The prompt internal reporting of violations to an appropriate person or persons identified in the code; and						
	(e) Accountability for adherence to the code.						
9.11	If the response to 9.1 is No, please explain:						
9.2	Has the code of ethics for senior managers been amended?			Yes []	No [Х]
9.21	If the response to 9.2 is Yes, provide information related to amendment(s).						
9.3	Have any provisions of the code of ethics been waived for any of the specified officers?			Yes []	No [Х]
9.31	If the response to 9.3 is Yes, provide the nature of any waiver(s).						
	FINANCIAL						
10.1	Does the reporting entity report any amounts due from parent, subsidiaries or affiliates on Page 2 of this statement	t?		Yes []	No [Х]
10.2	If yes, indicate any amounts receivable from parent included in the Page 2 amount:		\$				0
	INVESTMENT						
11 1	Were any of the stocks, bonds, or other assets of the reporting entity loaned, placed under option agreement, or of	thonuic	o mada available for				
	use by another person? (Exclude securities under securities lending agreements.) If yes, give full and complete information relating thereto:			Yes []	No [Х]
12.	Amount of real estate and mortgages held in other invested assets in Schedule BA:		\$				0
13.	Amount of real estate and mortgages held in short-term investments:						
14.1	Does the reporting entity have any investments in parent, subsidiaries and affiliates?						
14.2	If yes, please complete the following:		4			•	
			1 Prior Year-End	С	urrer	2 nt Qua	arter
			Book/Adjusted	В	Book/	Adjus	ted
	Bonds	_	Carrying Value			ng Va	
14.21	Bonds Charles	\$	0				0
	Preferred Stock						0
	Common Stock Short-Term Investments			\$			
	Mortgage Loans on Real Estate						0
	All Other						0
14.27	Total Investment in Parent, Subsidiaries and Affiliates (Subtotal Lines 14.21 to 14.26)	Ψ		\$			
	Total Investment in Parent included in Lines 14.21 to 14.26 above						
15.1	Has the reporting entity entered into any hedging transactions reported on Schedule DB?			Yes []	No [Х]
15.2	If yes, has a comprehensive description of the hedging program been made available to the domiciliary state? If no, attach a description with this statement.		Yes [] No	[]] N//	A []
16.	For the reporting entity's security lending program, state the amount of the following as of the current statement da						
	16.1 Total fair value of reinvested collateral assets reported on Schedule DL, Parts 1 and 2						
	16.2 Total book adjusted/carrying value of reinvested collateral assets reported on Schedule DL, I	Parts 1	l and 2\$			12,6	17,672
	16.3 Total payable for securities lending reported on the liability page.		\$			12,6	17,672

GENERAL INTERROGATORIES

ID .:		in the requirements of the NAIC	ements of the NAIC F Financial Condition	Examiners Har	idbook, complete	e the following:			No [
ID ::	Name	1 of Custodian(s)			2 Custodian Addr	988			
JP Morgan	Chase Bank, N.A	of Custodian(s)	383 Madison	n Ave, New York	, NY 10179	633			
	ements that do not co	omply with the requirements of the	NAIC Financial Co	ndition Examine	ers Handbook, p	rovide the name,			
	1	2			3 Complete Fynia	notion(a)			
	Name(s)	Location(s)			Complete Expla	nation(s)			
	full information relating		stodian(s) identified		ne current quarte		Yes]	No [
	1 Old Custodian	2 New Custodia	n Da	3 te of Change		4 Reason			
make inves	stment decisions on b	ify all investment advisors, invest ehalf of the reporting entity. For a e investment accounts"; "handl	ssets that are manage securities"]	ged internally by					
Anthem, In	nc	1 of Firm or Individual	Affi	iation					
MacKay Shi	elds LLC		U						
		als listed in the table for Question nanage more than 10% of the rep					Yes	[X]	No [
17.5098 Fo tot	or firms/individuals una tal assets under mana	affiliated with the reporting entity (agement aggregate to more than	i.e. designated with 50% of the reporting	a "U") listed in t entity's investe	he table for Que d assets?	stion 17.5, does the	Yes	[X]	No [
For those fit		ed in the table for 17.5 with an aff	iliation code of "A" (a	affiliated) or "U"	(unaffiliated), pr	ovide the information for the	ne		
1		2			3	4		Inves Mana	5 tment gemer
	egistration y Number	Name of Firm or Individu	ıal	Legal Entity	Identifier (LEI)	Registered With Securities Exchange			ement Filed
105377	Loomis, S	ayles & Company, LP		JIZPN2RX3UMN	OYID1313	Commission Securities Exchange		NO	
	-	ields LLC				Commission			
	e filing requirements of	of the Purposes and Procedures N				•	•		
	ignating ECL accurition	and the second s							
a. Docu secu b. Issue c. The	umentation necessary urity is not available. er or obligor is curren insurer has an actual	s, the reporting entity is certifying to permit a full credit analysis of t on all contracted interest and pri expectation of ultimate payment gnated 5GI securities?	the security does no incipal payments. of all contracted inte	t exist or an NA	al.	ating for an FE or PL	Yes	[]	No [
a. Docusecu. b. Issue c. The Has the rep By self-desi a. The s b. The r c. The N on a c d. The r	umentation necessary urity is not available. er or obligor is current insurer has an actual porting entity self-designating PLGI security was purchase reporting entity is hold NAIC Designation was current private letter reporting entity is not proporting entity is not proporting entity is not proporting entity is not proporting entity is not purchase.	to permit a full credit analysis of t on all contracted interest and pri expectation of ultimate payment	the security does not incipal payments. of all contracted inte general the following elem are NAIC Designation signed by an NAIC (illable for examination gof the PL security	rest and princip ents of each se reported for the CRP in its legal by state insur- with the SVO.	al. If-designated PL e security. capacity as a NF ance regulators.	ating for an FE or PL GI security: RSRO which is shown		[]	
a. Docusect. b. Issue c. The i Has the rep By self-desi a. The s b. The r c. The N on a c d. The r Has the rep By assignin FE fund: a. The s b. The r c. The s Janua d. The fr	umentation necessary urity is not available. For or obligor is current insurer has an actual poorting entity self-designating PLGI security was purchase reporting entity is hold NAIC Designation was current private letter reporting entity is not poorting entity self-designation was current private letter of reporting entity self-designation was current private letter of the properting entity is not poorting entity self-designation and properties were purchased reporting entity is hold security had a public count only or predomin for the proposition only or predomin	to permit a full credit analysis of ton all contracted interest and priexpectation of ultimate payment gnated 5GI securities?	the security does not incipal payments. of all contracted integrated integrated by an INAIC (liable for examination gof the PL security ereporting entity is contended by an INAIC (liable for examination gof the PL security ereporting entity is contended by an INAIC Designation lance assigned by an INAIC Designation lance assigned by an Inaic incipal payments.	rest and princip ents of each se reported for the CRP in its legal n by state insur- with the SVO. ertifying the foll reported for the	al. If-designated PL e security. capacity as a NF ance regulators. owing elements e security. its legal capacity	GI security: RSRO which is shown of each self-designated			

GENERAL INTERROGATORIES

PART 2 - HEALTH

1. Operating Percentages:

	1.1 A&H loss percent		
	1.2 A&H cost containment percent	4.1 %	
	1.3 A&H expense percent excluding cost containment expenses	8.0 %	
2.1	Do you act as a custodian for health savings accounts?	Yes [] No [X]	
2.2	If yes, please provide the amount of custodial funds held as of the reporting date		
2.3	Do you act as an administrator for health savings accounts?	Yes [] No [X]	
2.4	If yes, please provide the balance of the funds administered as of the reporting date		
3.	Is the reporting entity licensed or chartered, registered, qualified, eligible or writing business in at least two states?	Yes [X] No []	
3.1	If no, does the reporting entity assume reinsurance business that covers risks residing in at least one state other than the state of domicile of the reporting entity?	Yes [] No []	

Showing	All New	Reinsurance	Treaties -	Current	Year to Date

Showing All New Reinsurance Treaties - Current Year to Date									
NAIC Company Code	2 ID Number	Effective Date Name of	4 D.	5	6 Type of Reinsurance Ceded	7 Type of Business Ceded	8 Type of Reinsurer	9 Certified Reinsurer Rating (1 through 6)	10 Effective Date of Certified Reinsurer Rating
Oouc	·····	Bate Name of	Temourer 00	undalotion	Ocucu	Ocucu	Type of remodel	(1 tillough o)	rading
									İ
	· · · · · · · · · · · · · · · · · · ·								
									
									[
									i
									
	·····								ſ
									L
									ł
									ſ
									L
									
									l
									L
									<u> </u>
			NO						ļ
									t
	·····		·····						 [
	·····								
									j
									ļ
	· · · · · · · · · · · · · · · · · · ·								i
	·····								
									[
									L
									
									[
									L
	·····								
									[
									·
									ſ·····
									L

SCHEDULE T - PREMIUMS AND OTHER CONSIDERATIONS

		1	Curre	ent Year to Da	ate - Allocate		and Territorie rect Business O				
	States, etc.	Active Status (a)	2 Accident and Health Premiums	3 Medicare Title XVIII	4 Medicaid Title XIX	5 CHIP Title XXI	6 Federal Employees Health Benefits Program Premiums	7 Life and Annuity Premiums & Other Considerations	8 Property/ Casualty Premiums	9 Total Columns 2 Through 8	10 Deposit-Type Contracts
1.	Alabama AL	N	1 TCTTIIGHTS		TIUC AIA	774	TTCTTIGTTIS	CONSIDERATIONS	1 TCITIIGITIS	0	Contracts
2.	Alaska AK	N								0	
3.	Arizona AZ	N								0	
	Arkansas AR	N								0	
	California CA	N								0	
	Colorado CO	N								0	
	Connecticut CT	N								0	
	Delaware DE District of Columbia . DC	N N								0	
	Florida FL	N								0	
	Georgia GA	N								0	
	Hawaii HI	N								0	
	Idaho ID	N								0	
14.	Illinois IL	N								0	
15.	Indiana IN	N								0	
16.	lowa IA	N								0	
	Kansas KS	N								0	
	Kentucky KY	N								0	
	Louisiana LA	N								0	
	Maine ME	L		(58,636)						(58,636)	
	Maryland MD	N								0	
	Massachusetts MA	N		 					l	0	
	Michigan MI	N								0	
	Minnesota MN	N N								0	
	Mississippi MS Missouri MO	N								0	
	Missouri MO Montana MT	N								0	
	Nebraska NE	N								0	
	Nevada NV	N								0	
	New Hampshire NH	N								0	
	New Jersey NJ	N								0	
	New Mexico NM	N.								0	
	New York NY	L	10,277,842	380,567,014						390,844,856	
	North Carolina NC	N	, ,	, , ,						0	
35.	North Dakota ND	N								0	
36.	Ohio OH	N								0	
37.	Oklahoma OK	N								0	
38.	Oregon OR	N								0	
	Pennsylvania PA	N								0	
	Rhode Island RI	N								0	
	South Carolina SC	N								0	
	South Dakota SD	N								0	
	Tennessee TN	N								0	
	Texas TX	N N								0 0	
	Utah UT Vermont VT	N								0	
	Virginia VA	N								0	
	Washington WA	N					·····		·	0	
	West Virginia WV	N								0	
	Wisconsin WI	N								0	
	Wyoming WY	N								0	
	American Samoa AS	N		ļ [0	
	Guam GU	N								0	
	Puerto Rico PR	N								0	
	U.S. Virgin Islands VI	N								0	
56.	Northern Mariana	NI NI								_	
57.	Islands MP	N N								0 0	
	Canada CAN Aggregate Other	JN		·····						0	
50.	Aliens OT	XXX	0	0	0	0	0	0	0	0	0
59.	Subtotal	XXX	10,277,842	380,508,378	0	0	0	0	0	390,786,220	0
60.	Reporting Entity										
	Contributions for Employee									_	
61	Benefit Plans Totals (Direct Business)	XXX	10,277,842	380,508,378	0	0	0	0	0	390,786,220	0
61.	DETAILS OF WRITE-INS	XXX	10,211,042	000,000,070	U	U	U	U	U	000,100,220	U
58001.	DETAILO OF WHATE INO	XXX		<u> </u>							
58002.		XXX									
58003.		XXX									
58998.	Summary of remaining										
	write-ins for Line 58 from overflow page	XXX	0	0	0	0	0	0	0	0	0
	OVELLION DAGE	٨٨ ٨	∤U	}∪	U		u	ļ	U	u	u
58999											
58999.	Totals (Lines 58001 through 58003 plus 58998)(Line 58	XXX	0	0	0	0	0	0	0	0	0

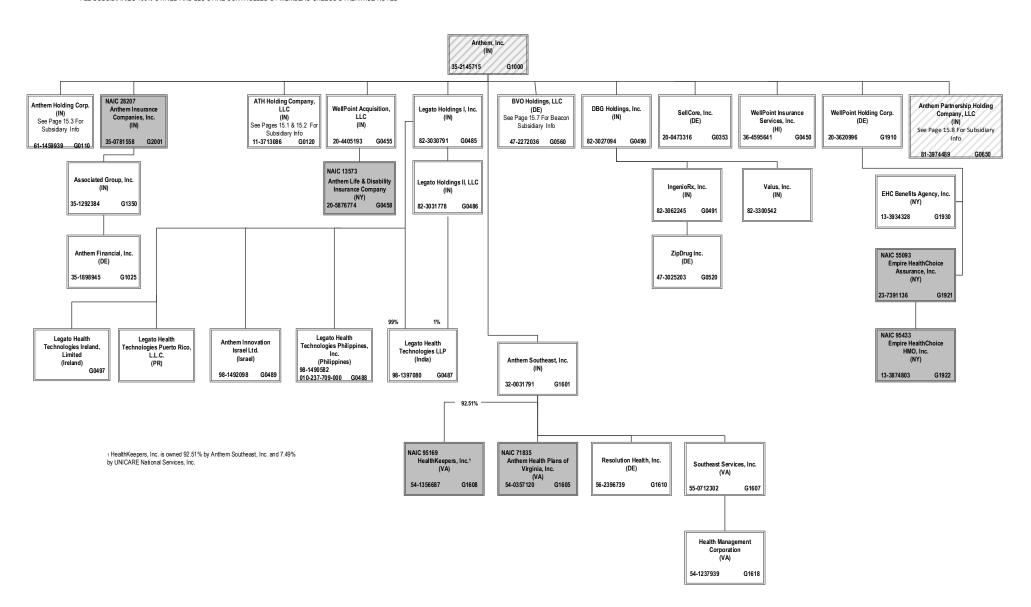
a) Active Status Counts.	
L - Licensed or Chartered - Licensed Insurance carrier or domiciled RRG2	R - Registered - Non-domiciled RRGs0
E - Eligible - Reporting entities eligible or approved to write surplus lines in the state0	Q - Qualified - Qualified or accredited reinsurer0
N - None of the above - Not allowed to write business in the state	

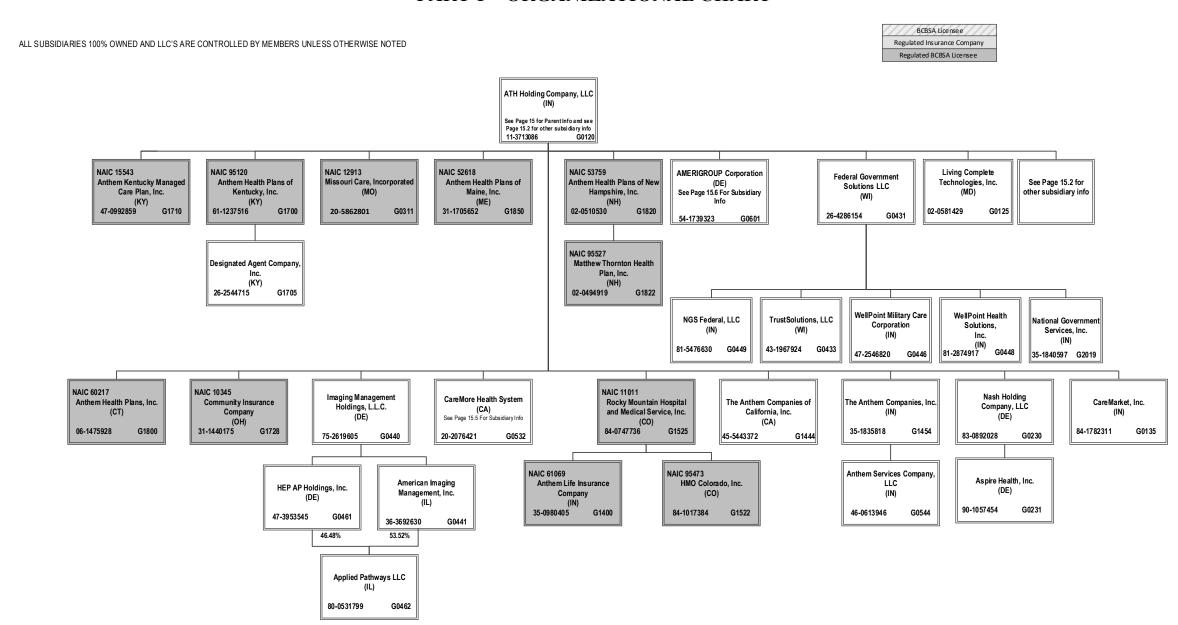
BCBSA Licensee

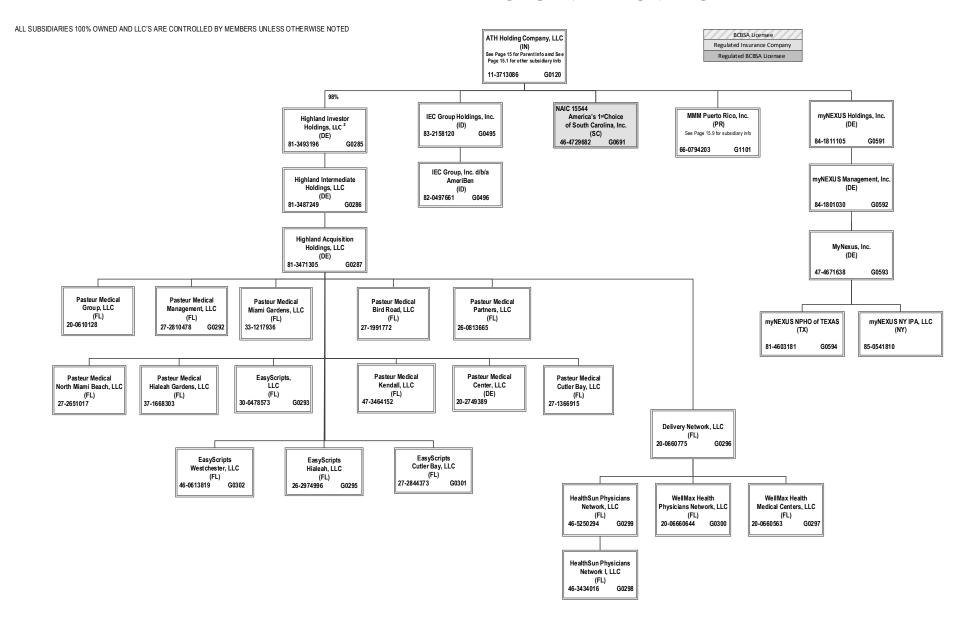
Regulated Insurance Company

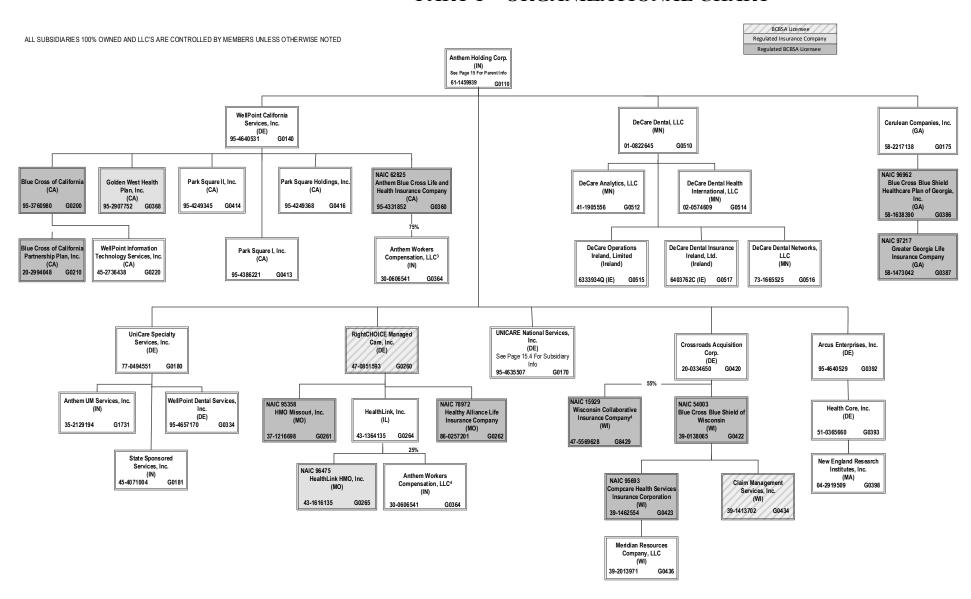
Regulated BCBSA Licensee

ALL SUBSIDIARIES 100% OWNED AND LLC'S ARE CONTROLLED BY MEMBERS UNLESS OTHERWISE NOTED



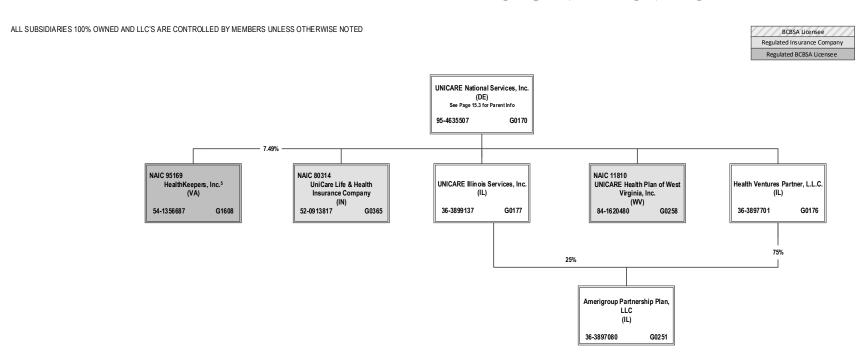






³ 45% of WCIC is owned by Aurora Health Care, Inc. (non-affiliate). Not consolidated for accounting purposes.

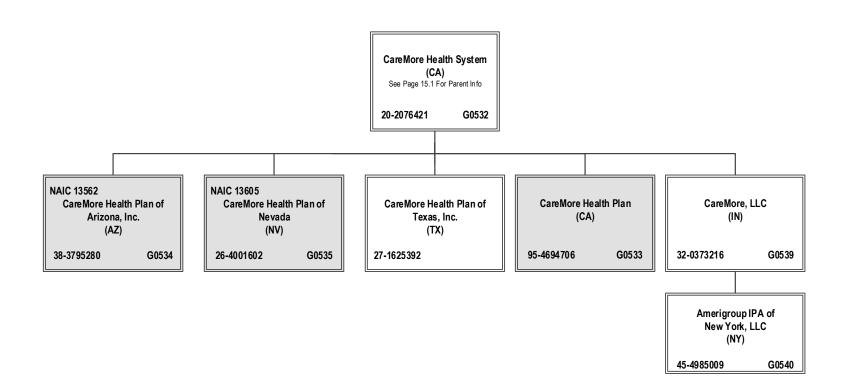
⁴ Anthem Workers' Compensation LLC is owned 75% by Anthem Blue Cross Life and Health Insurance Company and 25% by HealthLink, Inc.

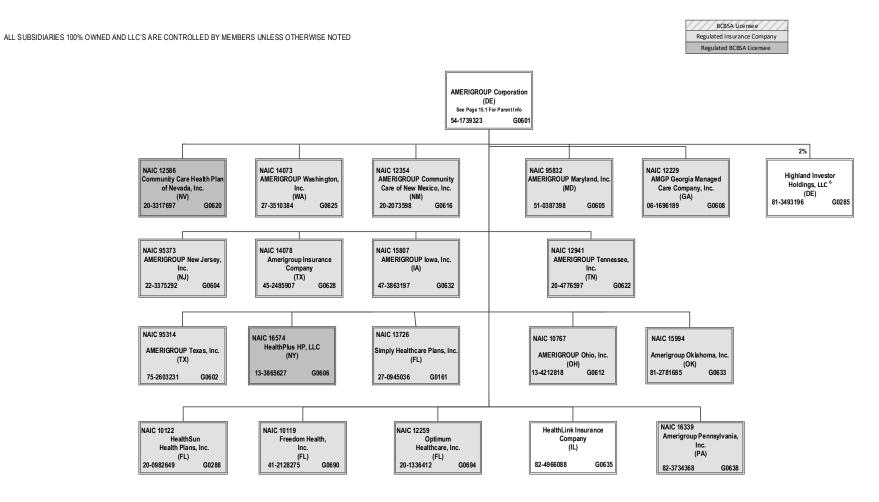


⁵ HealthKeepers, Inc. is owned 92.51% by Anthem Southeast, Inc. and 7.49% by UNICARE National Services, Inc.

Regulated Insurance Company
Regulated BCBSA Licensee

ALL SUBSIDIARIES 100% OWNED AND LLC'S ARE CONTROLLED BY MEMBERS UNLESS OTHERWISE NOTED

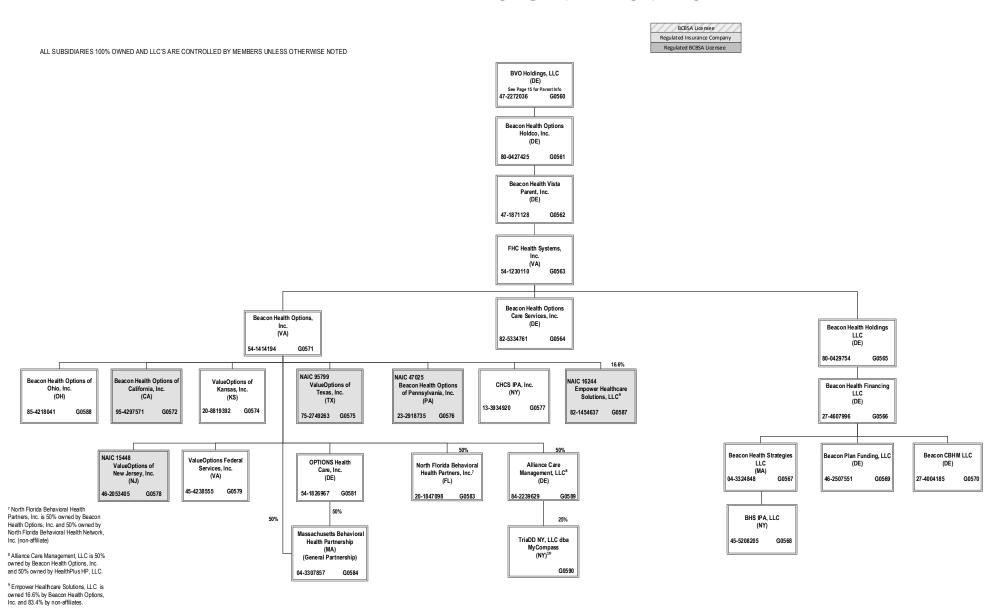




⁶ Amerigroup Corporation holds a 2% interest in Highland Investor Holdings, LLC, and ATH Holding Company, LLC holds the remaining 98% interest.

TriaDD NY, LLC dba MyCompass is owned 25% by Alliance Care Management, LLC and 75% by non-

affili ates



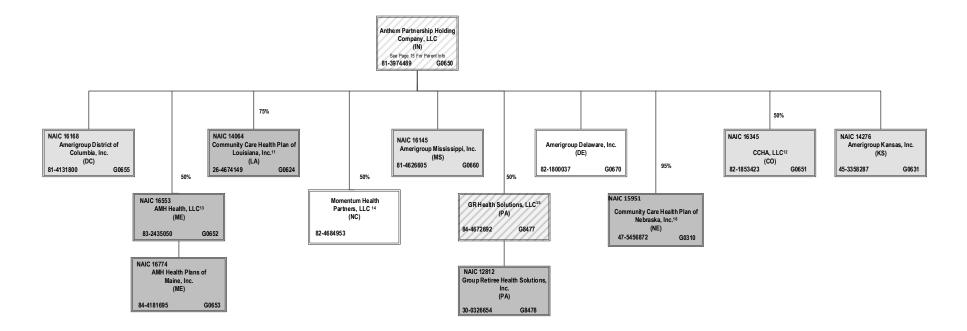
SCHEDULE Y – INFORMATION CONCERNING ACTIVITIES OF INSURER MEMBERS OF A HOLDING COMPANY GROUP PART 1 – ORGANIZATIONAL CHART

BCBSA Licensee

Regulated Insurance Company

Regulated BCBSA Licensee

ALL SUBSIDIARIES 100% OWNED AND LLC'S ARE CONTROLLED BY MEMBERS UNLESS OTHERWISE NOTED

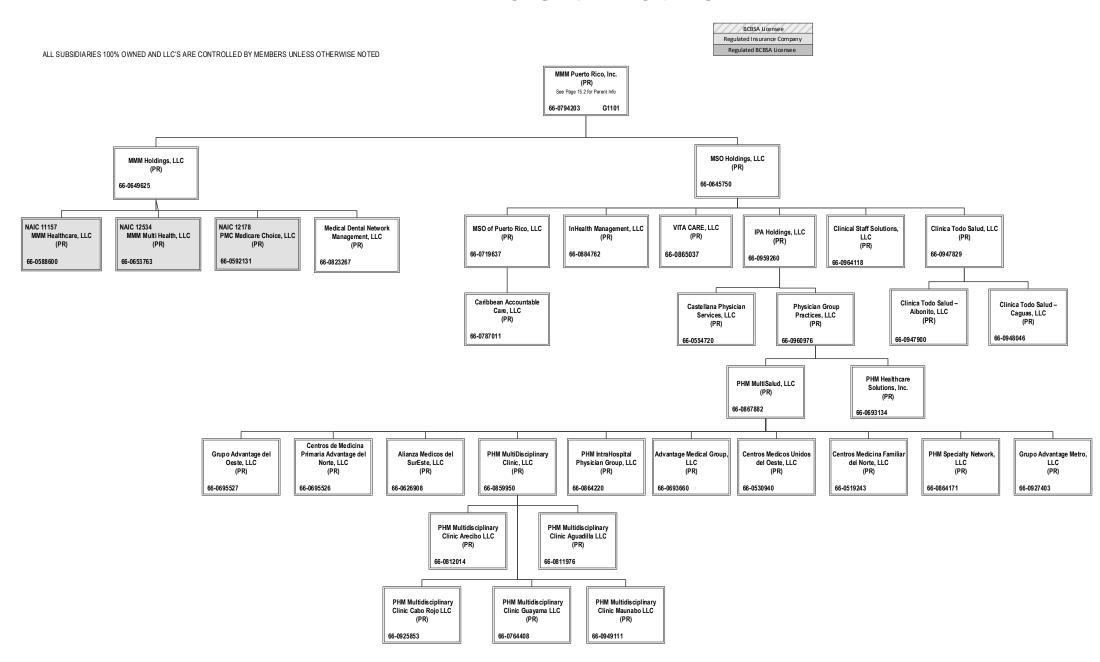


- 13 AMH Health, LLC is a joint venture 50% owned by MaineHealth (non-affiliate) and 50% owned by Anthem Partnership Holding Company, LLC
- 14 Momentum Health Partners, LLC is a joint venture 50% owned by Anthem Partnership Holding Company, LLC and 50% owned by Blue Cross and Blue Shield of North Carolina (non-affiliate)
- 15 GR Health Solutions, LLC is a joint venture 50% owned by Anthem Partnership Holding Company, LLC and 50% owned by Independence Blue Cross, LLC (non-affiliate)
- 16 Anthem Partnership Holding Company, LLC holds a 95% interest in Community Care Health Plan of Nebraska, Inc., and Blue Cross and Blue Shield of Nebraska, Inc. (non-affiliate) holds the remaining 5%

¹¹ Community Care Health Plan of Louisiana, Inc. is a joint venture 75% owned by Anthem Partnership Holding Company, LLC and 25% owned by Louisiana Health Service & Indemnity Company d/b/a Blue Cross and Blue Shield of Louisiana (non-affiliate)

¹² CCHA, LLC is a joint venture 50% owned by Anthem Partnership Holding Company, LLC and 50% owned by Colorado Community Health Alliance, LLC (non-affiliate)

SCHEDULE Y – INFORMATION CONCERNING ACTIVITIES OF INSURER MEMBERS OF A HOLDING COMPANY GROUP PART 1 – ORGANIZATIONAL CHART



16

SCHEDULE Y

The Company		PART 1A - DETAIL OF INSURANCE HOLDING COMPANY SYSTEM														
Name of Securities Part Name of Securities Part Section Part	1	2	3	4	5	6	7	8	9	10	11	12	13	14	15	16
Name of Securities Name of												Type	If			
Court Cour													Control			
Part															ls an	
Part							Name of Securities			Pelation-			-			
Company Comp									Domi							
Company Decided Deci			NAIC					Names of	-	- 1						
Code	0			ID.	F11						Discrete Controlled by			Lillian ata Cantanilia a		
Section Company Comp		One on Name				OUZ	(0.5. or									
Martin 10 10 10 10 10 10 10 1			Code		RSSD		international)									_ ^
Control Cont																
Martin M																
Mart No.																
Description																
Section Sect	06/1	Anthem, Inc.		. 30-3092030		0001100039			IL	NIA	Imaging Management Holdings, L.L.C.		100.000	Anthem, Inc.	N	
April Company Compan	0674	Anthon Inc	15544	46 4700600		0001150000		America's ist choice of South Carolina, Inc.	00	1.4	ATH Halding Company 11 C	Ownership	100,000	Anthon Inc	M	
Mart Not Not	0071	Arithem, Inc.	10044	40-4/29002		0001100039		MEDICOOLD Community Core of New Maying Inc	30	IA	ATH HOTOTHY COMPANY, LLC	. Owner Ship	100.000	Anthem, Inc.	N	
Martin No. N	0671	Anthon Inc	10054	20 2072500		0001156020		AMERICANOUP Community care of New Mexico, Inc.	NM	1.6	AMEDICPOID Corporation	Ownership	100 000	Anthom Inc	N	
Author, No.		,,	12004					AMEDICACIDE Corporation								1
Description																
April Apri			16168													1
Attitude Co. 1980 47-986-197 1980									TY							
April Anther,																1
April Control Contro																
April Apri			14276													1
April Apri			95832													
Activate Inc.		Anthem. Inc.	16145			0001156039			MS	IA		Ownership.	100.000	Anthem. Inc.		
## Anther Inc										IA		Ownership.	100.000			1
Anthon Fr.			10767			0001156039			OH	IA		Ownership.	100.000	Anthem, Inc.		
Anthon Fr.	0671	Anthem, Inc.	15994	81-2781685		0001156039		AMERIGROUP Oklahoma, Inc.	0K	IA	AMERIGROUP Corporation	. Ownership	100.000	Anthem, Inc.	N	
Anther, Inc.	0671	Anthem, Inc.		. 36-3897080		0001156039			IL	NIA	Health Ventures Partner, L.L.C.	Owner ship.	75.000	Anthem, Inc.	N	
Anthern nc 1941 29-176897 2001195039 ARERIGRAP Ferensses nc N. A. ARERIGRAP Corporation 100-000 Anthern nc N. N.	0671	Anthem, Inc.				0001156039			IL	NIA	UNICARE Illinois Services, Inc	Owner ship	25.000	Anthem, Inc.		
Anthers Inc. 95314 75-900231 000159039 AREHORDY Pleass, Inc. IA AREHORDY Corporation 0 morethip 0.00,000 Anthers, Inc. N. 0.0074 Anthers, Inc. 1229 05-169618 000159039 AREHORDY Pleasington, Inc. N. 1.0000 Anthers, Inc. N. 0.0000	0671	Anthem, Inc.	16339	82-3734368		0001156039			PA	IA		Ownership	100.000	Anthem, Inc.	N	
Anthers No. 14473 27-5510384 0001150393 MARSIGUE Visionistics No. No		Anthem, Inc.								IA	AMERIGROUP Corporation	. Ownership				
Anthem. Inc. 1229 06-169/189 0001150/39 ARP Georgia Managed Care Company Inc. 0,4 1. Anthem. 1. 0.000 Anthem. Inc. 1. 0.000										IA						
Anthere Inc. 18633 85-2435/50 001156/309 Alf Heal IT LC LE LA Anthere Partnership Holding Corpany, LLC Dimership 50,000 Anthere Inc. N 0/02				27-3510384												
Anther Inc. 1677																
Anthera Inc.																0102
D671 Anthen Inc S2025 95-4331852 0.001150099 0.0000000000000000000000000000000	0671	Anthem, Inc.	16774	84–4181695		0001156039			ME	IA	AMH Health, LLC	Ownership	100.000	Anthem, Inc.	N	
1,0571																
D671 Anthem. Inc.			62825													
1,0671 Anthem, Inc. 52618 31-1705652 0001156039 Anthem Health Plans of Naine, Inc. ME IA ATH Holding Company, LC Unwership, 100,000 Anthem, Inc. N. 0,0671 Anthem, Inc. 71835 54-0357120 40003317 0001156039 Anthem Health Plans of New Heapshire, Inc. N. IA ATH Holding Company, LC Unwership, 100,000 Anthem, Inc. N. 1,0671 Anthem, Inc. 1																
D671 Anthem, Inc. S3759 Q2-0510530 Q001156039 Anthem Heal th Plans of New Hampshire, Inc. M. I.A. All Holding Company, LLC Quientship. 100,000 Anthem, Inc. 0.671 Anthem, Inc. 0.661 0.6613846 0.001156039 Anthem Netwers' Company, LLC 0.671 Anthem, Inc. 0.671																·
Anthem, Inc. 1835 54-035720 40003317 0001156039 Anthem, Inc. 10,000 Anthem, Inc. 10,																
D871					40000047											·
D671					4000331/											
D671 Anthem, Inc. S207 S5-781558 D001156039 Anthem, Inc. D671 Anthem, Inc. 28207 35-0781558 D001156039 Anthem Insurance Companies, Inc. IN, UIP. Anthem, Inc. D001156039 Anthem Insurance Companies, Inc. IN, IA Anthem Inc. D001156039 Anthem, Inc. D001156039 Anthem Insurance Companies, Inc. IN, IA Anthem Inc. D001156039 Anthem, Inc. D001156039 Anthem Inc. D001156			00217	61 1450020												
D671	1 100,	mittion, mc.		6066641-11-1		8600011000	New York Stock Evolungs	Anthon horumy ourp.	11%	NIA	mittion, IIIo.	omici sitip		. Antion, mc.	N.	
.0671	0671	Anthem Inc		35_21/5715		0001156030		Anthem Inc	IN	IIID				Anthem Inc	N	
D671							(NIOL)				Legato Holdings I Inc	Ownership	100 000			
D671			28207	35-0781558												1
D671																1
.0671				1 - 00,0,,,				2 a broading mod and company								
D671	0671	Anthem. Inc.	61069	35-0980405		0001156039		Anthem Life Insurance Company	IN	IA		Ownership.	100.000	Anthem. Inc.	N.	J
.0671					l]
D671														Anthem, Inc.		
														Anthem, Inc.		
Anthem Blue Cross Life and Health Insurance													100.000]
			1		1					1		е				1 1
					.							Ownership			N	
	0671	Anthem, Inc.		. 30-0606541	.	0001156039		Anthem Workers' Compensation, LLC	IN	NI A	HealthLink, Inc.	Owner ship	25.000	Anthem, Inc.	N	0109

	PART 1A - DETAIL OF INSURANCE HOLDING COMPANY SYSTEM														
1	2	3	4	5	6	7	8	9	10	11	12	13	14	15	16
											Type	If			
											of Control	Control			
											(Ownership,	is		Is an	
						Name of Securities			Relation-		Board,	Owner-		SCA	
						Exchange		Domi-	ship		Management,	ship		Filing	
		NIAIO					Names of	-	- 1			- 1			
		NAIC	I.D.	F		if Publicly Traded	Names of	ciliary	to	Discoult Constanting the	Attorney-in-Fact,	Provide	LINE COLUMN COLU	Re-	.
Group		Company	, ID	Federal	0114	(U.S. or	Parent, Subsidiaries	Loca-	Reporting	Directly Controlled by	Influence,	Percen-	Ultimate Controlling	quired?	
Code	Group Name	Code	Number	RSSD	CIK	International)	Or Affiliates	tion	Entity	(Name of Entity/Person)	Other)	tage	Entity(ies)/Person(s)	(Y/N)	
0671	Anthem, Inc.		. 80-0531799		0001156039		Applied Pathways, LLC	IL	NIA	American Imaging Management, Inc.	Ownership.	53.520	Anthem, Inc.	N	0108
0671	Anthem, Inc.		. 80-0531799		0001156039		Applied Pathways, LLC	<u>IL</u>	NIA	HEP AP Holdings, Inc.	Owner ship	46.480	Anthem, Inc.	N	0108
0671	Anthem, Inc.		95-4640529		0001156039		Arcus Enterprises, Inc.	DE	NIA	Anthem Holding Corp.	Ownership.	100.000	Anthem, Inc.	N	
0671	Anthem, Inc.		. 90-1057454		0001156039		Aspire Health, Inc.	DE	NIA	Nash Holding Company, LLC	Owner ship	100.000	Anthem, Inc.	N	
0671	Anthem, Inc.		35-1292384		0001156039		Associated Group, Inc.	IN	NIA	Anthem Insurance Companies, Inc.	Owner ship	100.000	Anthem, Inc.	N	
0671	Anthem, Inc.		. 11–3713086 27–4004185		0001156039		ATH Holding Company, LLC	IN DE	NIA	Anthem, Inc.	Ownership	100.000	Anthem, Inc.	N	
0671	Anthem, Inc.		27-4607996		0001156039 0001156039		Beacon CBHM LLC	. UE DE	NIA	Beacon Health Financing LLC	Owner ship	100.000	Anthem, Inc.	N	
0671	Anthem, Inc.		. 27-4607996 . 80-0429754		0001156039		Beacon Health Financing LLC	DE	NIA NIA	Beacon Health Holdings, LLCFHC Health Systems, Inc.	Ownership	100.000	Anthem, Inc.	NN	
0671	Anthem, Inc.		. 80-0429754 . 82-5334761		0001156039		Beacon Health Options Care Services, Inc	. DE	NIA	FHC Health Systems, Inc.	Ownership	100.000	Anthem, Inc.	N	
0671	Anthem, Inc.		95-4297571		0001156039		Beacon Health Options of California, Inc	DE	IA	Beacon Health Options, Inc.	Ownership	100.000	Anthem, Inc.	N	0101
0671	Anthem, Inc.	47025	23-2918735		0001156039		Beacon Health Options of Pennsylvania, Inc	PA	IA	Beacon Health Options, Inc.	Owner ship	100.000	Anthem, Inc.	N	10101
0671	Anthem, Inc.	4/025	. 80-0427425		0001156039		Beacon Health Options Holdco, Inc.	PA	NIA	BVO Holdings. LLC	Owner ship.	100.000	Anthem. Inc.	N	
0671	Anthem. Inc.		85-4218041		0001156039		Beacon Health Options of Ohio, Inc.	OH	NIA	Beacon Health Options. Inc.	Owner ship	100.000	Anthem. Inc.	N	
0671	Anthem. Inc.		. 54-1414194		0001156039		Beacon Health Options, Inc.	VA	NIA	FHC Health Systems, Inc.	Owner ship	100.000	Anthem. Inc.	N	
0671	Anthem, Inc.		04-3324848		0001156039		Beacon Health Strategies LLC	MA	NIA	Beacon Health Financing LLC	Owner ship.	100.000	Anthem. Inc.	N	
0671	Anthem. Inc.		47-1871128		0001156039		Beacon Health Vista Parent, Inc.	DE	NIA	Beacon Health Options Holdco, Inc.	Ownership	100.000	Anthem. Inc.	N	
0671	Anthem, Inc.		46-2507551		0001156039		Beacon Plan Funding, LLC	DE	NIA	Beacon Health Financing LLC	Ownership	100.000	Anthem, Inc.	N	
0671	Anthem, Inc.		45-5208205		0001156039		BHS IPA, LLC	NY	NIA	Beacon Health Strategies LLC	Ownership.	100.000	Anthem. Inc.	N	
	Transition, Trio.		10 0200200		0001100000		Blue Cross Blue Shield Healthcare Plan of			Double Hourth Stratogree LLS	owner on p		/uttion, mo.		1
0671	Anthem. Inc.	96962	58-1638390		0001156039		Georgia. Inc.	GA	IA	Cerulean Companies, Inc.	Ownership	100.000	Anthem. Inc.	N	
0671	Anthem. Inc.	54003	39-0138065		0001156039		Blue Cross Blue Shield of Wisconsin	WI	IA	Crossroads Acquisition Corp.	Ownership	100.000	Anthem. Inc.	N	1
0671	Anthem. Inc.		95-3760980		0001156039		Blue Cross of California	CA	IA	WellPoint California Services, Inc.	Ownership	100.000	Anthem. Inc.	N	0101
	,						Blue Cross of California Partnership Plan.						, , , , , , , , , , , , , , , , , , , ,		1
0671	Anthem, Inc.		. 20-2994048		0001156039		Inc.	CA	IA	Blue Cross of California	Ownership.	100.000	Anthem, Inc.	N	0101
0671	Anthem, Inc.		47-2272036		0001156039		BVO Holdings, LLC	DE	NIA	Anthem, Inc.	Ownership.	100.000	Anthem, Inc.	N	
0671	Anthem, Inc.		. 84-1782311		0001156039		CareMarket, Inc.	IN	NIA	ATH Holding Company, LLC	Ownership	100.000	Anthem, Inc.	N	
0671	Anthem, Inc.		95-4694706		0001156039		CareMore Health Plan	CA	IA	CareMore Health System	Ownership	100.000	Anthem, Inc.	N	0101
0671	Anthem, Inc.	13562	38-3795280		0001156039		CareMore Health Plan of Arizona, Inc	AZ	IA	CareMore Health System	Ownership	100.000	Anthem, Inc.	N	
0671	Anthem, Inc.	13605	26-4001602		0001156039		CareMore Health Plan of Nevada	NV	IA	CareMore Health System	Ownership	100.000	Anthem, Inc.	N	
0671	Anthem, Inc.		. 27-1625392		0001156039		CareMore Health Plan of Texas, Inc	TX	NIA	CareMore Health System	Ownership	100.000	Anthem, Inc.	N	
0671	Anthem, Inc.		32-0373216		0001156039		CareMore, LLC	IN	NIA	CareMore Health System	Ownership	100.000	Anthem, Inc.	N	
0671	Anthem, Inc.		. 20-2076421		0001156039		CareMore Health System	CA	NIA	ATH Holding Company, LLC	Ownership	100.000	Anthem, Inc.	N	
0671	Anthem, Inc.		66-0787011	.	0001156039		Caribbean Accountable Care, LLC	PR	NIA	MSO of Puerto Rico, LLC	Ownership	100.000	Anthem, Inc.	N	
0671	Anthem, Inc.		. 66-0554720		0001156039		Castellana Physician Services, LLC	PR	NIA	IPA Holdings, LLC	Ownership	100.000	Anthem, Inc.	N	
	l			1			Centros de Medicina Primaria Advantage del	l =-			l	40	l		
0671	Anthem, Inc.		. 66-0695526		0001156039		Norte, LLC	PR	NIA	PHM MultiSalud, LLC	Owner ship.	100.000	Anthem, Inc.	N	
0671	Anthem, Inc.		66-0519243	-	0001156039		Centros Medicina Familiar del Norte, LLC	PR	NIA	PHM MultiSalud, LLC	Ownership	100.000	Anthem, Inc.	N	
0671	Anthem, Inc.		. 66-0530940		0001156039		Centros Medicos Unidos del Oeste, LLC	PR	NIA	PHM MultiSalud, LLC	Owner ship	100.000	Anthem, Inc.	N	
0671	Anthem, Inc.		. 58-2217138	-	0001156039		Cerulean Companies, Inc.	GA	NIA	Anthem Holding Corp.	Owner ship	100.000	Anthem, Inc.	N	
0671	Anthem, Inc.	16345	. 39-1413702 82-1853423	·	0001156039		Claim Management Services, Inc.	WI	NIA	Blue Cross Blue Shield of Wisconsin	Owner ship	100.000	Anthem, Inc.	N	
0671	Anthem, Inc.	16345	82-1853423		0001156039 0001156039		CHA, LLC	CO	IA NIA	Anthem Partnership Holding Company, LLC	Ownership	50.000	Anthem, Inc.	N	0102
0671			66-0947900					PR		Beacon Health Options, Inc.			/ t	N	
0671	Anthem, Inc.		66-0947900	-	0001156039 0001156039		Clinica Todo Salud-Aibonito, LLC	. PK . PR	NIA NIA	Clinica Todo Salud, LLC	Ownership	100.000	Anthem, Inc.	N	
0671	Anthem, Inc.		. 66-0948046		0001156039		Clinica Todo Salud-Caguas, LLC	. PK PR	NIA		Ownership	100.000	Anthem, Inc.	NN	
0671	Anthem, Inc.		66-094/829	1	0001156039		Clinical Staff Solutions, LLC	PK	NIA NIA	MSO Holdings, LLC	Ownership	100.000	Anthem, Inc.	NN	
1 100	Antholi, IIIC.		01 1 10 00 00 00 00 00 00 00 00 00 00 0		6600611000		Community Care Health Plan of Louisiana, Inc	rn	NIA	INDU HUTUINGS, LLC	Owner Strip.	100.000	AITTIGII, TIIC.	IN	
0671	Anthem. Inc.	14064	26-4674149	1	0001156039		Community Gale Health Flam Of Louislana, Inc	LA	IA	Anthem Partnership Holding Company, LLC	Ownership	75.000	Anthem, Inc.	N	0104
0671	Anthem, Inc.	15951	47-5456872	1	0001156039		Community Care Health Plan of Nebraska, Inc	NE	IA	Anthem Partnership Holding Company, LLC	Owner ship.	95.000	Anthem. Inc.	N	0104
0671	Anthem, Inc.	12586	20-3317697		0001156039		Community Care Health Plan of Nevada, Inc.	NV	IA	AMERIGROUP Corporation	Owner ship	100.000	Anthem, Inc.	N	0110
	Anthem, Inc.		31-1440175		0001156039		Community Insurance Company	OH	IIA	ATH Holding Company, LLC	Owner ship.	100.000	Anthem. Inc.	N	1
1 100			1 11 170 170	1			Compcare Health Services Insurance			Staring company, LLC			Taranam, Inio		
0671	Anthem, Inc.	95693	39-1462554		0001156039		Corporation	WI	IA	Blue Cross Blue Shield of Wisconsin	Ownership	100.000	Anthem. Inc.	N	
	· · · · · · · · · · · · · · · · · · ·						1 F M + 1		·						

	PART 1A - DETAIL OF INSURANCE HOLDING COMPANY SYSTEM														
1	2	3	4	5	6	7	8	9	10	11	12	13	14	15	16
											Type	If			
											of Control	Control			
											(Ownership,	is		Is an	
						Name of Securities			Relation-		Board,	Owner-		SCA	
						Exchange		Domi-	ship		Management,	ship		Filing	
		NAIC				if Publicly Traded	Names of	ciliary	to		Attorney-in-Fact,	Provide		Re-	
Group		Company	ID	Federal		(U.S. or	Parent, Subsidiaries	Loca-	Reporting	Directly Controlled by	Influence,	Percen-	Ultimate Controlling	quired?	.
Code	Group Name		Number	RSSD	CIIV	International)	Or Affiliates	tion	Entity	(Name of Entity/Person)	Other)		Entity(ies)/Person(s)	(Y/N)	*
.0671	Anthem. Inc.	Code	20-0334650	KSSD	O001156039	international)	Crossroads Acquisition Corp.	DE	NIA	Anthem Holding Corp.	Ownership	tage 100,000	Anthem. Inc.		+
0671	Anthem, Inc.		82-3027094		0001156039		DBG Holdings. Inc.	DE	NIA	Anthem Holding Corp.	Ownership	100.000	Anthem, Inc.	N N	
0671	Anthem, Inc.		41-1905556		0001156039		DeCare Analytics, LLC	IN	NIA	DeCare Dental, LLC	Owner ship	100.000	Anthem, Inc.	NN.	
0671	Anthem, Inc.		02-0574609		0001156039		DeCare Dental Health International, LLC	MN	NIA	DeCare Dental, LLC	Owner ship	100.000	Anthem, Inc.	N	1
0671	Anthem, Inc.		. 02-03/4003		0001156039		DeCare Dental Insurance Ireland, Ltd	IRL	NIA	DeCare Dental, LLC	Ownership	100.000	Anthem. Inc.	N	1
0671	Anthem, Inc.		73-1665525		0001156039		DeCare Dental Networks, LLC	MN	NIA	DeCare Dental, LLC	Ownership.	100.000	Anthem, Inc.	N	1
0671	Anthem. Inc.		01-0822645		0001156039		DeCare Dental, LLC	MN	NIA	Anthem Holding Corp.	Ownership	100.000	Anthem. Inc.	N	1
0671	Anthem. Inc.		0. 0022010		0001156039		DeCare Operations Ireland, Limited	IRL	NIA	DeCare Dental, LLC	Ownership	100.000	Anthem. Inc.	N	1
0671	Anthem, Inc.		20-0660775		0001156039		Delivery Network, LLC	FL	NIA	Highland Acquisition Holdings, LLC	Ownership	100.000	Anthem, Inc.	N	
0671	Anthem, Inc.		26-2544715		0001156039		Designated Agent Company, Inc.	KY	NIA	Anthem Health Plans of Kentucky, Inc	Ownership.	100.000	Anthem, Inc.	N	
0671	Anthem, Inc.		27-2844373	.	0001156039		EasyScripts Cutler Bay, LLC	FL	NIA	Highland Acquisition Holdings, LLC	Ownership	100.000	Anthem, Inc.	N	
0671	Anthem, Inc.		26-2974996		0001156039		EasyScripts Hialeah, LLC	FL	NIA	Highland Acquisition Holdings, LLC	Owner ship	100.000	Anthem, Inc.	N	
0671	Anthem, Inc.		30-0478573	.	0001156039		EasyScripts LLC	FL	NIA	Highland Acquisition Holdings, LLC	Owner ship	100.000	Anthem, Inc.	N	
0671	Anthem, Inc.		46-0613819		0001156039		EasyScripts Westchester, LLC	FL	NIA	Highland Acquisition Holdings, LLC	Owner ship	100.000	Anthem, Inc.	N	
0671	Anthem, Inc.		13-3934328		0001156039		EHC Benefits Agency, Inc.	NY	NIA	WellPoint Holding Corp	Ownership	100.000	Anthem, Inc.	N	
0671	Anthem, Inc.		23-7391136		0001156039		Empire HealthChoice Assurance, Inc.	NY	UDP	WellPoint Holding Corp	Ownership	100.000	Anthem, Inc.	N	
0671	Anthem, Inc.		13-3874803		0001156039		Empire HealthChoice HMO, Inc.	NY	RE	Empire HealthChoice Assurance, Inc	Ownership	100.000	Anthem, Inc.	N	
0671	Anthem, Inc.	16244	82-1454637		0001156039		Empower Healthcare Solutions, LLC	AR	IA	Beacon Health Options, Inc.	Owner ship.	16.600	Anthem, Inc.	N	0115
0671	Anthem, Inc.		26-4286154		0001156039		Federal Government Solutions, LLC	WI	NIA	ATH Holding Company, LLC	Owner ship	100.000	Anthem, Inc.	N	4
0671	Anthem, Inc.	10119	. 54-1230110 41-2128275		0001156039 0001156039		FHC Health Systems, Inc.	VA	NIA	Beacon Health Vista Parent, Inc.	Ownership	100.000	Anthem, Inc.	N N	
0671 0671	Anthem, Inc.		95-2907752		0001156039		Golden West Health Plan, Inc.	FL	IA IA	WellPoint California Services, Inc.	Ownership	100.000	Anthem, Inc.	N	0101
0671	Anthem, Inc.		84-4672692		0001156039		GR Health Solutions LLC	PA	NIA	Anthem Partnership Holding Company, LLC	Owner ship.	50.000	Anthem. Inc.	NN.	0101
	Anthell, mc.		04-40/2092		0001130039		on hearth solutions LLC	rn	NIA	Blue Cross Blue Shield Healthcare Plan of	Owner Sirrp		Anthell, mc.		0 102
0671	Anthem. Inc.	97217	58-1473042		0001156039		Greater Georgia Life Insurance Company	GA	14	Georgia. Inc.	Ownership.	100.000	Anthem. Inc.	N	
0671	Anthem. Inc.	12812	30-0326654		0001156039		Group Retiree Health Solutions. Inc.	PA	IA.	GR Health Solutions LLC	Ownership	100.000	Anthem. Inc.	N	0102
0671	Anthem. Inc.		66-0695527		0001156039		Grupo Advantage del Oeste, LLC	PR	NIA	PHM MultiSalud, LLC	Ownership	100.000	Anthem. Inc.	N	1
.0671	Anthem. Inc.		66-0927403		0001156039		Grupo Advantage Metro, LLC	PR	NIA	PHM MultiSalud. LLC	Ownership	100.000	Anthem, Inc.	N	
0671	Anthem, Inc.		51-0365660		0001156039		Health Core, Inc.	DE	NIA	Arcus Enterprises, Inc.	Ownership.	100.000	Anthem, Inc.	N	.]
0671	Anthem, Inc.		54-1237939		0001156039		Health Management Corporation	VA	NIA	Southeast Services, Inc.	Ownership	100.000	Anthem, Inc.	N	
0671	Anthem, Inc.		36-3897701		0001156039		Health Ventures Partner, L.L.C.	IL	NIA	UNICARE National Services, Inc	Ownership	100.000	Anthem, Inc.	N	
0671	Anthem, Inc.	95169	54-1356687		0001156039		HealthKeepers, Inc.	VA	IA	Anthem Southeast, Inc.	Ownership	92.510	Anthem, Inc.	N	
0671	Anthem, Inc.		54-1356687		0001156039		HealthKeepers, Inc.	VA	IA	UNICARE National Services, Inc.	Ownership	7.490	Anthem, Inc.	N	
0671	Anthem, Inc.	96475	43-1616135		0001156039		HealthLink HMO, Inc.	MO	IA	HealthLink, Inc.	Ownership	100.000	Anthem, Inc.	N	
0671	Anthem, Inc.		43-1364135		0001156039		HealthLink, Inc.	IL	NIA	RightCHOICE Managed Care, Inc.	Owner ship	100.000	Anthem, Inc.	N	
0671	Anthem, Inc.		82-4966088		0001156039		HealthLink Insurance Company	IL	NIA	AMERIGROUP Corporation	Ownership	100.000	Anthem, Inc.	N	
0671	Anthem, Inc.	16574	13-3865627		0001156039		HealthPlus HP, LLC	NY	IA	AMERIGROUP Corporation	Ownership	100.000	Anthem, Inc.	N	0100
0671	Anthem, Inc.	10122	20-0982649 46-5250294	-	0001156039		HealthSun Health Plans, Inc.	FL	IA NIA	AMERIGROUP Corporation	Ownership	100.000	Anthem, Inc.	N	
0671	Anthem, Inc.		. 46-5250294 46-3434016		0001156039 0001156039		HealthSun Physicians Network, LLC HealthSun Physicians Network I, LLC	FL	NIA	Delivery Network, LLC HealthSun Physicians Network, LLC	Ownership	100.000	Anthem, Inc.	N N	
0671	Anthem, Inc.		86-0257201		0001156039		Healthy Alliance Life Insurance Company		NIA	RightCHOICE Managed Care, Inc.	Ownership	100.000	Anthem, Inc.	N	
0671	Anthem, Inc.		47-3953545		0001156039		HEP AP Holdings, Inc.	DE	NIA	Imaging Management Holdings, L.L.C.	Owner ship	100.000	Anthem. Inc.	NN.	
0671	Anthem, Inc.		81-3471305		0001156039		Highland Acquisition Holdings, LLC	DE	NIA	Highland Intermediate Holdings, LLC	Owner ship	100.000	Anthem Inc	N	
0671	Anthem, Inc.		81-3487249		0001156039		Highland Intermediate Holdings, LLC	DE	NIA	Highland Investor Holdings, LLC	Ownership.	100.000	Anthem. Inc.	N	1
0671	Anthem, Inc.		81-3493196		0001156039		Highland Investor Holdings, LLC	DE	NIA	ATH Holding Company, LLC	Ownership.	98.000	Anthem. Inc.	N	0107
0671	Anthem. Inc.		81-3493196		0001156039		Highland Investor Holdings, LLC	DE	NIA	AMERIGROUP Corporation	Ownership	2.000	Anthem. Inc.	N N	0107
	,			1						Rocky Mountain Hospital and Medical		2.000			
0671	Anthem, Inc.	95473	84-1017384		0001156039		HMO Colorado, Inc.	CO MO	IA	Service, Inc.	Ownership	100.000	Anthem, Inc.	N	
0671	Anthem, Inc.	95358	37-1216698		0001156039		HMO Missouri, Inc.	MO	IA	RightCHOICE Managed Care, Inc.	Ownership.	100.000	Anthem, Inc.	N.	
0671	Anthem, Inc.		83-2158120	.	0001156039		IEC Group Holdings, Inc.	ID	NIA	ATH Holding Company, LLC	Ownership	100.000	Anthem, Inc.	N	
0671	Anthem, Inc.		82-0497661	.	0001156039		IEC Group, Inc. d/b/a AmeriBen	ID	NIA	IEC Group Holdings, Inc.	Ownership.	100.000	Anthem, Inc.	N	
0671	Anthem, Inc.		75-2619605		0001156039		Imaging Management Holdings, L.L.C	DE	NIA	ATH Holding Company, LLC	Ownership	100.000	Anthem, Inc.	N	
0671	Anthem, Inc.		82-3062245		0001156039		IngenioRX, Inc.	IN	NIA	DBG Holdings, Inc.	Ownership	100.000	Anthem, Inc.	N	
0671	Anthem, Inc.	.	66-0884762		0001156039		InHealth Management, LLC	PR	NIA	MSO Holdings, LLC	Ownership	100.000	Anthem, Inc.	N	

	PART 1A - DETAIL OF INSURANCE HOLDING COMPANY SYSTEM														
1	2	3	4	5	6	7	8	9	10	11	12	13	14	15	16
					-						Type	If			
											of Control	Control			
											(Ownership,	is		Is an	
						Name of Securities			Relation-		Board,	Owner-		SCA	
						Exchange		Domi-	ship		Management,	ship		Filing	
		NAIC					Names of								
0		NAIC	I.D.	F		if Publicly Traded	Names of	ciliary	to	D'and Ondallada	Attorney-in-Fact,	Provide	LIII CAALA OA AAA II AA	Re-	
Group		Company	, ID	Federal	0114	(U.S. or	Parent, Subsidiaries	Loca-	Reporting	Directly Controlled by	Influence,	Percen-	Ultimate Controlling	quired?	
Code	Group Name	Code	Number	RSSD	CIK	International)	Or Affiliates	tion	Entity	(Name of Entity/Person)	Other)	tage	Entity(ies)/Person(s)	(Y/N)	*
0671	Anthem, Inc.		. 66-0959260		0001156039		IPA Holdings, LLC	PR	NIA	MSO Holdings, LLC	Owner ship.	100.000	Anthem, Inc.	N	
0671	Anthem, Inc.		. 98-1397080		0001156039		Legato Health Technologies LLP	IN	NIA	Legato Holdings I, Inc.	Owner ship	100.000	Anthem, Inc.	N	0105
0671	Anthem, Inc.				0001156039		Legato Health Technologies Ireland, Ltd	IRL	NIA	Legato Holdings I, Inc.	Ownership	100.000	Anthem, Inc.	N	
0671	Andhan Ina		98-1490582		0001156039		Legato Health Technologies Philippines, Inc.	PHL	NIA	Legato Holdings I, Inc.	Ownership	100.000	Anthem. Inc.	N	0106
0671	Anthem, Inc.		98-1490582		0001156039		Legato Health Technologies Puerto Rico, LLC.	PR	NIA	Legato Holdings I, Inc.	Ownership.	100.000	Anthem, Inc.	N	0106
0671	Anthem, Inc.		82-3030791		0001156039		Legato Holdings I, Inc.	FN	NIA	Anthem. Inc.	Owner ship	100.000	Anthem. Inc.	N	
0671	Anthem. Inc.		82-3030791		0001156039		Legato Holdings II, LLC	IN	NIA	Legato Holdings I. Inc.	Owner ship	100.000	Anthem. Inc.	N	
0671	Anthem, Inc.		02-0581429		0001156039		Living Complete Technologies, Inc.	MD	NIA	ATH Holding Company, LLC	Owner ship	100.000	Anthem. Inc.	N	
0671	Anthem, Inc.	.	. 04-3307857	1	0001156039		Massachusetts Behavioral Health Partnership	MA	NIA	Beacon Health Options, Inc.	Owner ship	50.000	Anthem, Inc.	N	0111
0671	Anthem, Inc.		04-3307857		0001156039		Massachusetts Behavioral Health Partnership	MA	NIA	OPTIONS Health Care, Inc.	Owner ship	50.000	Anthem, Inc.	N N	0111
	minon, mo.	.		1			macoachiacette bonavioral health i altheiship			Anthem Health Plans of New Hampshire, Inc.	omioi sirip		Author, IIIV.		
0671	Anthem. Inc.	95527	02-0494919		0001156039		Matthew Thornton Health Plan, Inc.	NH	IA	Antinem hearth frans of New Hampshire, Inc.	Owner ship.	100.000	Anthem. Inc.	N	
0671	Anthem, Inc.		66-0823267		0001156039		Medical Dental Network Management, LLC	PR	NIA	MMM Holdings, LLC	Ownership	100.000	Anthem. Inc.	N	
	7 III III III III III III III III III I						modrour borrear Notwork management, LLO			Composare Health Services Insurance	omor omp.		Author, mo.		
0671	Anthem, Inc.		. 39-2013971		0001156039		Meridian Resource Company, LLC	WI	NIA	Corporation	Ownership.	100.000	Anthem. Inc.	N	
0671	Anthem. Inc.	12913	20-5862801		0001156039		Missouri Care, Incorporated	MO	IA	ATH Holding Company, LLC	Ownership	100.000	Anthem. Inc.	N	1
0671	Anthem. Inc.	11157	66-0588600		0001156039		MMM Healthcare, LLC	PR	IA	MMM Holdings. LLC	Ownership	100.000	Anthem. Inc.	N	1
0671	Anthem, Inc.		. 66-0649625		0001156039		MMM Holdings, LLC	PR	NIA	MMM Puerto Rico. Inc.	Ownership	100.000	Anthem. Inc.	N	1
0671	Anthem. Inc.		66-0653763		0001156039		MMM Multi Health, LLC	PR	IA	MMM Holdings. LLC	Ownership	100.000	Anthem, Inc.	N]
0671	Anthem. Inc.		. 66-0794203		0001156039		MMM Puerto Rico, Inc.	PR	NIA	ATH Holding Company, LLC	Ownership.	100.000	Anthem. Inc.	N]
0671	Anthem, Inc.		82-4684953		0001156039		Momentum Health Partners, LLC	NC	NIA	Anthem Partnership Holding Company, LLC	Ownership.	50.000	Anthem, Inc.	N	0102
0671	Anthem, Inc.		. 66-0645750		0001156039		MSO Holdings, LLC	PR	NIA	MMM Puerto Rico, Inc.	Ownership	100.000	Anthem, Inc.	N	
0671	Anthem, Inc.		. 66-0719637		0001156039		MSO of Puerto Rico, LLC	PR	NIA	MSO Holdings, LLC	Ownership	100.000	Anthem, Inc.	N	
0671	Anthem, Inc		. 84-1811105		0001156039		myNEXUS Holdings, Inc.	DE	NIA	ATH Holding Company, LLC	Ownership	100.000	Anthem, Inc.	N	
0671	Anthem, Inc.		. 47-4671638		0001156039		MyNexus, Inc.	DE	NIA	myNEXUS Management, Inc.	Ownership	100.000	Anthem, Inc.	N	
0671	Anthem, Inc.		. 84-1801030		0001156039		myNEXUS Management, Inc.	DE	NIA	myNEXUS Holdings, Inc.	Ownership	100.000	Anthem, Inc.	N	
0671	Anthem, Inc.		81-4603181		0001156039		myNEXUS NPHO of TEXAS	TX	NIA	MyNexus, Inc.	Ownership	100.000	Anthem, Inc.	N	
0671	Anthem, Inc.		. 85-0541810		0001156039		myNEXUS NY IPA, LLC	NY	NIA	MyNexus, Inc.	Ownership	100.000	Anthem, Inc.	N	
0671	Anthem, Inc.		83-0892028		0001156039		Nash Holding Company, LLC	DE	NIA	ATH Holding Company, LLC	Ownership	100.000	Anthem, Inc.	N	
0671	Anthem, Inc.		. 35–1840597		0001156039		National Government Services, Inc.	IN	NIA	Federal Government Solutions, LLC	Ownership	100.000	Anthem, Inc.	N	
0671	Anthem, Inc.		. 04-2919509		0001156039		New England Research Institute, Inc.	MA	NIA	Health Core, Inc.	Ownership.	100.000	Anthem, Inc.	N	
0671	Anthem, Inc.		. 81–5476630		0001156039		NGS Federal, LLC	IN	NIA	Federal Government Solutions, LLC	Ownership	100.000	Anthem, Inc.	N	
0074	A-Ab I	1	00 4047000		0004450000		North Florida Behavioral Health Partners,	FL	AU A	December 14 Add O Allege 1	0	F0 000	Andhan In-		0440
0671 0671	Anthem, Inc.	12259	. 20-1847098 20-1336412		0001156039 0001156039		Inc. Optimum Healthcare. Inc.	FL	NIA IA	Beacon Health Options, Inc.	Ownership	50.000	Anthem, Inc.	N N	0113
0671	Anthem. Inc.	12209	. 54-1826967		0001156039		OPTIONS Health Care. Inc.	DE	NIA	Beacon Health Options, Inc.	Ownership	100.000	Anthem, Inc.	N N	
0671	Anthem, Inc.		. 95-4249368		0001156039		Park Square Holdings, Inc.	CA	NIA	WellPoint California Services, Inc.	Ownership	100.000	Anthem, Inc.	N	
0671	Anthem, Inc.	-	95-4249368	1	0001156039		Park Square Holdings, Inc.	CA	NIA	WellPoint California Services, Inc	Owner ship	100.000	Anthem. Inc.	N	1
0671	Anthem, Inc.		. 95-4366221		0001156039		Park Square II, Inc.	CA	NIA	WellPoint California Services, Inc.	Owner ship	100.000	Anthem. Inc.	N	
0671	Anthem, Inc.	.	27-1991772	1	0001156039		Pasteur Medical Bird Road, LLC	FL	NIA	Highland Acquisition Holdings, LLC	Owner ship	100.000	Anthem. Inc.	N	1
0671	Anthem. Inc.		. 20-2749389		0001156039		Pasteur Medical Center, LLC	FL	NIA	Highland Acquisition Holdings, LLC	Owner ship.	100.000	Anthem. Inc.	N	1
0671	Anthem. Inc.		27-1366915		0001156039		Pasteur Medical Cutler Bay, LLC	FL	NIA	Highland Acquisition Holdings, LLC	Ownership	100.000	Anthem Inc	N	1
0671	Anthem. Inc.		. 20-0610128		0001156039		Pasteur Medical Group, LLC	FL	NIA	Highland Acquisition Holdings, LLC	Owner ship.	100.000	Anthem. Inc.	N	
0671	Anthem. Inc.	1	37-1668303	1	0001156039		Pasteur Medical Hialeah Gardens, LLC	FL	NIA	Highland Acquisition Holdings, LLC	Ownership	100.000	Anthem. Inc.	N	1
0671	Anthem. Inc.		47-3464152	1	0001156039		Pasteur Medical Kendall, LLC	FL	NIA	Highland Acquisition Holdings, LLC	Ownership	100.000	Anthem. Inc.	N	1
0671	Anthem, Inc.		27-2810478		0001156039		Pasteur Medical Management, LLC	FL	NIA	Highland Acquisition Holdings, LLC	Ownership	100.000	Anthem. Inc.	N	
0671	Anthem. Inc.	.	33-1217936	.]	0001156039		Pasteur Medical Miami Gardens, LLC	FL	NIA	Highland Acquisition Holdings, LLC	Ownership.	100.000	Anthem. Inc.	N]
0671	Anthem, Inc.		27-2651017		0001156039		Pasteur Medical North Miami Beach, LLC	FL	NIA	Highland Acquisition Holdings, LLC	Ownership.	100.000	Anthem, Inc.	N	
0671	Anthem, Inc.		. 26-0813665		0001156039		Pasteur Medical Partners, LLC	FL	NIA	Highland Acquisition Holdings, LLC	Owner ship.	100.000	Anthem, Inc.	N	
0671	Anthem, Inc.		66-0693134		0001156039		PHM Healthcare Solutions, Inc.	PR	NIA	Physician Group Practices, LLC	Ownership.	100.000	Anthem, Inc.	N	
0671	Anthem, Inc.		. 66-0864220		0001156039		PHM IntraHospital Physician Group, LLC	PR	NIA	PHM MultiSalud, LLC	Ownership.	100.000	Anthem, Inc.	N	
0671	Anthem, Inc.		66-0812014		0001156039		PHM Multidisciplinary Clinic Arecibo LLC	PR	NIA	PHM MultiDisciplinary Clinic, LLC	Ownership	100.000	Anthem, Inc.	N	.[]
0671	Anthem, Inc.		. 66-0811976	.	0001156039		PHM Multidisciplinary Clinic Aguadilla LLC	PR	NIA	PHM MultiDisciplinary Clinic, LLC	Ownership	100.000	Anthem, Inc.	N	.1

1	2	3	4	5	6	7	8	9	10	11	12	13	14	15	16
·	_	Ů	•	Ů	ŭ	•	, and the second	•		• •	Type	If			
											of Control	Control			
														lo on	
									5		(Ownership,	is		ls an	
						Name of Securities		l	Relation-		Board,	Owner-		SCA	
						Exchange		Domi-	ship		Management,	ship		Filing	
		NAIC				if Publicly Traded	Names of	ciliary	to		Attorney-in-Fact,	Provide		Re-	
Group		Company	ID	Federal		(U.S. or	Parent, Subsidiaries	Loca-	Reporting	Directly Controlled by	Influence,	Percen-	Ultimate Controlling	quired?	
Code	Group Name	Code	Number	RSSD	CIK	International)	Or Affiliates	tion	Entity	(Name of Entity/Person)	Other)	tage	Entity(ies)/Person(s)	(Y/N)	*
0671	Anthem, Inc.		66-0925853		0001156039		PHM Multidisciplinary Clinic Cabo Rojo LLC	PR	NIA	PHM MultiDisciplinary Clinic, LLC	Ownership.	100.000	Anthem, Inc.	N	
0671	Anthem, Inc.		66-0859950		0001156039		PHM MultiDisciplinary Clinic, LLC	PR	NI A	PHM MultiSalud, LLC	Ownership.	100.000	Anthem, Inc.	N	
0671	Anthem, Inc.		66-0764408		0001156039		PHM Multidisciplinary Clinic Guayama LLC	PR	NI A	PHM MultiDisciplinary Clinic, LLC	Ownership.	100.000	Anthem, Inc.	N	.]
0671	Anthem. Inc.		66-0949111		0001156039		PHM Multidisciplinary Clinic Maunabo LLC	PR	NIA	PHM MultiDisciplinary Clinic, LLC	Owner ship.	100.000	Anthem. Inc.	N	
0671	Anthem, Inc.		66-0867882		0001156039		PHM MultiSalud, LLC	PR	NI A	Physician Group Practices, LLC	Ownership.	100.000	Anthem, Inc.	N.	
0671	Anthem. Inc.		66-0864171		0001156039		PHM Specialty Network, LLC	PR	NIA	PHM MultiSalud, LLC	Ownership	100.000	Anthem. Inc.	N	
0671	Anthem, Inc.		66-0960976		0001156039		Physician Group Practices, LLC	PR	NI A.	IPA Holdings, LLC	Ownership.	100.000	Anthem, Inc.	N	
0671	Anthem. Inc.	12178	66-0592131		0001156039		PMC Medicare Choice, LLC	PR	IA	MMM Holdings. LLC	Ownership.	100.000	Anthem. Inc.	N	
	Anthem, Inc.		56-2396739		0001156039		Resolution Health, Inc.	DE	NIA	Anthem Southeast, Inc.	Ownership.	100.000	Anthem, Inc.	N	
0671	Anthem, Inc.	l	47-0851593		0001156039		RightCHOICE Managed Care, Inc.	DE	NI A	Anthem Holding Corp.	Ownership.	100.000	Anthem, Inc.	N	J
							Rocky Mountain Hospital and Medical Service,			3 . 1					
0671	Anthem, Inc.	11011	84-0747736	l	0001156039		Inc.	CO	IA	ATH Holding Company, LLC	Ownership.	100.000	Anthem, Inc.	N	J
	Anthem. Inc.		20-0473316		0001156039		SellCore. Inc.	DE	NI A	Anthem. Inc.	Ownership.	100.000	Anthem. Inc.	N.	
	Anthem. Inc.	13726	27-0945036		0001156039		Simply Healthcare Plans, Inc.	FL	IA	AMERIGROUP Corporation	Ownership	100.000	Anthem. Inc.	N	
	Anthem. Inc.		55-0712302		0001156039		Southeast Services, Inc.	VA	NIA	Anthem Southeast, Inc.	Ownership	100.000	Anthem. Inc.	N	
	Anthem. Inc.		45-4071004		0001156039		State Sponsored Services, Inc.	IN	NIA	UNICARE Specialty Services, Inc.	Ownership	100.000	Anthem. Inc.	N.	
	Anthem. Inc.		35-1835818		0001156039		The Anthem Companies, Inc.	IN	NIA	ATH Holding Company, LLC	Ownership.	100.000	Anthem. Inc.	N	
	Anthem. Inc.		45-5443372		0001156039		The Anthem Companies of California, Inc.	CA	NIA	ATH Holding Company, LLC	Ownership	100.000	Anthem. Inc.	N	
	Anthem. Inc.				0001156039		TriaDD NY. LLC dba MvCompass	NY	NIA	Alliance Care Management, LLC	Owner ship.	25.000	Anthem. Inc.	N	0117
	Anthem. Inc.		43-1967924		0001156039		TrustSolutions, LLC	WI	NIA	Federal Government Solutions, LLC	Ownership	100.000	Anthem. Inc.	N	
	Anthem. Inc.	11810	84-1620480		0001156039		UNICARE Health Plan of West Virginia. Inc.	WV	IA	UNICARE National Services. Inc.	Ownership	100.000	Anthem. Inc.	N	
	Anthem. Inc.		36-3899137		0001156039		UNICARE Illinois Services. Inc.	IL	NIA	UNICARE National Services, Inc.	Ownership	100.000	Anthem. Inc.	N.	
	Anthem. Inc.	80314	52-0913817		0001156039		UNICARE Life & Health Insurance Company	IN	IA	UNICARE National Services, Inc.	Ownership.	100.000	Anthem. Inc.	N	
	Anthem. Inc.		95-4635507		0001156039		UNICARE National Services. Inc.	DE	NIA	Anthem Holding Corp.	Ownership	100.000	Anthem. Inc.	N	
	Anthem. Inc.		77-0494551		0001156039		UNICARE Specialty Services, Inc.	DE	NIA	Anthem Holding Corp.	Ownership	100.000	Anthem. Inc.	N	
	Anthem. Inc.		45-4238555		0001156039		ValueOptions Federal Services, Inc.	VA	NIA	Beacon Health Options, Inc.	Ownership	100.000	Anthem Inc	N	
	Anthem. Inc.		20-8819392		0001156039		ValueOptions of Kansas. Inc.	KS	NIA	Beacon Health Options, Inc.	Ownership	100.000	Anthem. Inc.	N	
	Anthem. Inc.	15448	46-2053405		0001156039		ValueOptions of New Jersey, Inc.	NJ	IA	Beacon Health Options, Inc.	Ownership	100.000	Anthem. Inc.	N.	
	Anthem. Inc.		75-2749263		0001156039		ValueOptions of Texas, Inc.	TX	IA	Beacon Health Options, Inc.	Ownership	100.000	Anthem. Inc.	N	
	Anthem. Inc.		82-3300542		0001156039		Valus. Inc.	IN	NIA	DBG Holdings. Inc.	Ownership	100.000	Anthem. Inc.	N	
	Anthem. Inc.		66-0865037		0001156039		VITA CARE. LLC	PR	NIA	MSO Holdings, LLC	Ownership	100.000	Anthem. Inc.	N	
	Anthem. Inc.		20-0660563		0001156039		WellMax Health Medical Centers, LLC	FL	NIA	Delivery Network, LLC	Ownership	100.000	Anthem. Inc.	N N	
	Anthem. Inc.		20-0660644		0001156039		WellMax Health Physicians Network, LLC	FL	NIA	Delivery Network, LLC	Owner ship.	100.000	Anthem. Inc.	N	
	Anthem. Inc.		20-4405193		0001156039		WellPoint Acquisition, LLC	IN	NIA	Anthem. Inc.	Ownership	100.000	Anthem. Inc.	N	
	Anthem. Inc.		95-4640531		0001156039		WellPoint California Services, Inc.	DE	NIA	Anthem Holding Corp.	Ownership	100.000	Anthem Inc	N N	1
	Anthem. Inc.		95-4657170		0001156039		WellPoint Dental Services, Inc.	DE	NIA	UNICARE Specialty Services, Inc.	Ownership	100.000	Anthem, Inc.	N N	
	Anthem. Inc.		81-2874917		0001156039		WellPoint Health Solutions, Inc.	DE	NIA	Federal Government Solutions, LLC	Owner ship.	100.000	Anthem. Inc.	N N	1
	Anthem. Inc.		20-3620996		0001156039		WellPoint Holding Corp	DE	UIP	Anthem, Inc.	Ownership	100.000	Anthem. Inc.	N N	
1 100	701CHOIII, 1710.		20 0020000		5551100005		WellPoint Information Technology Services,			microm, mo.	Omior on p		/urtion, mo.		1
0671	Anthem. Inc.		45-2736438	l	0001156039		Inc.	CA	NIA	Blue Cross of California	Owner ship	100.000	Anthem. Inc.	N	1
	Anthem. Inc.		36-4595641		0001156039		WellPoint Insurance Services, Inc.	HI	NIA	Anthem. Inc.	Ownership	100.000	Anthem. Inc.	N N	1
	Anthem. Inc.		47-2546820		0001156039		WellPoint Military Care Corporation	IN	NIA	Federal Government Solutions, LLC	Ownership	100.000	Anthem. Inc.	N	
	Anthem. Inc.	15929	47-5569628		0001156039		Wisconsin Collaborative Insurance Company	WI	IA	Crossroads Acquisition Corp.	Ownership	55.000	Anthem. Inc.	N	0110
	Anthem. Inc.	15525	47-3025203		0001156039		ZipDrug Inc.	DE	NIA	IngenioRx. Inc.	Owner ship.	100.000	Anthem. Inc.	N.	0110
ו וטע	ATTUICIII, THE.		41-3023203		8600611000		Zipuruy inc.	UE	NIA	Ingeniona, Inc.	Owner Strip	100.000	Antricii, MC.	IV	1

Asterisk	Explanation
0100	Insurer is deemed to be an insurance affiliate in column 10 and has an NAIC Company Code in column 3. However, it does not file an NAIC statutory statement because it is regulated by the New York State Department of Health.
0101	Insurer is deemed to be an insurance affiliate in column 10, but does not have an NAIC Company Code in column 3 because it is regulated by the California Department of Managed Health Care.
0102	50% owned by unaffiliated investors
0103	30.09% owned by unaffiliated investors

Asterisk	Explanation Explanation
0104	25% owned by an unaffiliated investor
0105	Legato Health Technologies LLP is a Limited Liability Partnership formed under the laws of India, and is 99% owned by Legato Holdings I, Inc. an Indiana corporation, and 1% owned by Legato Holdings II, LLC, an Indiana Limited Liability Company.
0106	Legato Health Technologies Philippines, Inc. was incorporated under with the Republic of the Philippines, and is 100% owned by Legato Holdings I, Inc. an Indiana corporation.
	Highland Investor Holding LLC is a Limited Liability Company formed under the laws of Delaware, and is 98% owned by ATH Holding Company, LLC. an Indiana limited liability company, and Amerigroup Corporation holds the remaining 2% interest.
	Applied Pathways, LLC is a Limited Liability Company formed under the laws of Illinois, and is 53.52% owned by American Imaging Management, Inc. an Illinois limited liability company, and 46.48% owned by HEP AP Holdings, Inc., a Delaware corporation.
0109	Anthem Worker's Compensation, LLC is owned 75% by Anthem Blue Cross Life and Health Insurance Company and 25% by HealthLink, Inc.
	45% of WCIC is owned by Aurora Health Care, Inc. (non-affiliate) and 55% by Crossroads Acquisition Corp
0111	Massachusetts Behavioral Health Partnership is a General Partnership formed under the laws of Massachusetts, and is 50% owned by Beacon Health Options, Inc., a Virginia corporation, and 50% owned by OPTIONS Health Care, Inc., a Delaware corporation.
0112	Florida Health Partners, Inc. is 50% owned by Beacon Health Options, Inc. and 50% owned by Florida Behavioral Health, Inc. (non-affiliate)
0113	North Florida Behavioral Health Partners, Inc. is 50% owned by Beacon Health Options, Inc. and 50% owned by North Florida Behavioral Health Network, Inc. (non-affiliate)
0114	75% owned by an unaffiliated investor
	83.4% owned by unaffiliated investors
	5% owned by an unaffiliated investor
0117	TriaDD NY , LLC dba MyCompass (NY) is owned 25% by Alliance Care Management, LLC and 75% by non-affiliates.

SUPPLEMENTAL EXHIBITS AND SCHEDULES INTERROGATORIES

The following supplemental reports are required to be filed as part of your statement filing. However, in the event that your company does not transact the type of business for which the special report must be filed, your response of NO to the specific interrogatory will be accepted in lieu of filing a "NONE" report and a bar code will be printed below. If the supplement is required of your company but is not being filed for whatever reason enter SEE EXPLANATION and provide an explanation following the interrogatory questions.

			Response
1.	Will the Medicare Part D Coverage Supplement be filed with the state of domicile and the I	NAIC with this statement?	NO
	Explanation:		
1.			
1.	Bar Code: Medicare Part D Coverage Supplement [Document Identifier 365]		

OVERFLOW PAGE FOR WRITE-INS

Additional Write-ins for Assets Line 25

			Current Statement Date)	4
		1	2	3	
				Net Admitted Assets	Prior Year Net
		Assets	Nonadmitted Assets	(Cols. 1 - 2)	Admitted Assets
2504.	Premium Tax Recoverable	1,369,899		1,369,899	1,574,457
2505.	Miscellaneous Receivables	1,251,849		1,251,849	801,862
2506.	New York Assessment	492,329		492,329	3,089,575
2507.	State Income Tax Recoverable	235,016		235,016	0
2508.	Stop Loss Receivables (NY Regulation 4321, 4322 & 4327)	194 , 103			
2509.	Blue Card Program Receivables	160 , 116	85,708	74,408	116,362
2597.	Summary of remaining write-ins for Line 25 from overflow page	3,703,312	85,708	3,617,604	5,776,359

Additional Write-ins for Liabilities Line 23

			Current Period		Prior Year
		1	2	3	4
		Covered	Uncovered	Total	Total
2304.	Other premium liability	128,911		128,911	280,510
2305.	Out of Area Program Payable	833		833	180,000
2397.	Summary of remaining write-ins for Line 23 from overflow page	129,744	0	129,744	460,510

SCHEDULE A - VERIFICATION

Real Estate

		1	2
			Prior Year Ended
		Year to Date	December 31
1.	Book/adjusted carrying value, December 31 of prior year		
2.	Cost of acquired:		
	2.1 Actual cost at time of acquisition		
	2.2 Additional investment made after acquisition		
3.	Current year change in encumbrances		
4.	Total gain (loss) on disposals		
5.	Deduct amounts received on disposals		
6.	Total foreign exchange change in book/adjusted rying		
7.	Deduct current year's other than temporary impailment recognized		
8.	Deduct current year's depreciation		
9.	Book/adjusted carrying value at the end of current period (Lines 1+2+3+4-5+6-7-8)		
10.	Deduct total nonadmitted amounts		
11.	Statement value at end of current period (Line 9 minus Line 10)		

SCHEDULE B - VERIFICATION

Mortgage Loans

	wortgage Loans	1	2
		I	Prior Year Ended
		Year to Date	December 31
			December 31
1.	Book value/recorded investment excluding accrued interest, December 31 of prior year		
2.	Cost of acquired:		
	2.1 Actual cost at time of acquisition		
	2.2 Additional investment made after acquisition		
3.	Capitalized deferred interest and other		
4.	Accrual of discount		
5.	Unrealized valuation increase (decrease)		
6.	Total gain (loss) on disposals		
7.	Deduct amounts received on disposals		
8.	Deduct amortization of premium and mortgage in lest parameter and symitmen lessees		
9.	Total foreign exchange change in book value/recorded investment excurse accrued atterest		
10.	Deduct current year's other than temporary impairment recognized		
11.	Book value/recorded investment excluding accrued interest at end of current period (Lines 1+2+3+4+5+6-7-8+9-10)		
12.	Total valuation allowance		
13.	Subtotal (Line 11 plus Line 12)		
14.	Deduct total nonadmitted amounts		
15.	Statement value at end of current period (Line 13 minus Line 14)		

SCHEDULE BA - VERIFICATION

Other Long-Term Invested Assets

	Other Long-Term invested Assets		_
		1	2
			Prior Year Ended
		Year to Date	December 31
1.	Book/adjusted carrying value, December 31 of prior year		
2.	Cost of acquired:		
	2.1 Actual cost at time of acquisition		
	2.2 Additional investment made after acquisition		
3.	Capitalized deferred interest and other		
4.	Accrual of discount		
5.	Unrealized valuation increase (decrease)		
6.	Total gain (loss) on disposals		
7.	Deduct amounts received on disposals		
8.	Deduct amortization of premium and depreciation		
9.	Total foreign exchange change in book/adjusted carrying value		
10.	Deduct current year's other than temporary impairment recognized		
11.	Book/adjusted carrying value at end of current period (Lines 1+2+3+4+5+6-7-8+9-10)		
12.	Deduct total nonadmitted amounts		
13.	Statement value at end of current period (Line 11 minus Line 12)		

SCHEDULE D - VERIFICATION

Bonds and Stocks

		1	2
			Prior Year Ended
		Year to Date	December 31
1.	Book/adjusted carrying value of bonds and stocks, December 31 of prior year	311,064,048	313, 107, 531
2.	Cost of bonds and stocks acquired	45,970,383	93, 190, 892
3.	Accrual of discount		150,250
4.	Unrealized valuation increase (decrease)	229, 160	(222,435)
5.	Total gain (loss) on disposals	664,874	3,134,657
6.	Deduct consideration for bonds and stocks disposed of	40,777,872	95,455,892
7.	Deduct amortization of premium	1,576,369	2,843,424
8.	Total foreign exchange change in book/adjusted carrying value		
9.	Deduct current year's other than temporary impairment recognized		
10.	Total investment income recognized as a result of prepayment penalties and/or acceleration fees	212, 192	2,469
11.	Book/adjusted carrying value at end of current period (Lines 1+2+3+4+5-6-7+8-9+10)	315,861,549	311,064,048
12.	Deduct total nonadmitted amounts		
13.	Statement value at end of current period (Line 11 minus Line 12)	315,861,549	311,064,048

SCHEDULE D - PART 1B

Showing the Acquisitions, Dispositions and Non-Trading Activity
During the Current Quarter for all Bonds and Preferred Stock by NAIC Designation

Duning ti	1	r all Bonds and Prefe	3	4	5	6	7	8
	Book/Adjusted	2	· ·	7	Book/Adjusted	Book/Adjusted	Book/Adjusted	Book/Adjusted
	Carrying Value	Acquisitions	Dispositions	Non-Trading Activity	Carrying Value	Carrying Value	Carrying Value	Carrying Value
NAIC Designation	Beginning of Current Quarter	During Current Quarter	During Current Quarter	During Current Quarter	End of First Quarter	End of Second Quarter	End of Third Quarter	December 31 Prior Year
NAIC Designation	of Current Quarter	Current Quarter	Current Quarter	Current Quarter	First Quarter	Second Quarter	Tilliu Quartei	FIIOI Teal
BONDS								
1. NAIC 1 (a)	210,298,360	18,281,072	15,026,424	(27,935)	210,298,360	213,525,073	0	205,511,955
2. NAIC 2 (a)	99,581,757	6,883,685	9,634,152	(711,224)	99,581,757	96,120,066	0	96,939,744
3. NAIC 3 (a)	6,583,095	0	938.728	, , ,	6,583,095	5,744,443	0	8,083,222
	0,000,000			100,070	0,000,000	0,744,440		
4. NAIC 4 (a)				(7, 400)				500 407
5. NAIC 5 (a)	514,089	0	34,683	(7,439)	514,089	471,967	0	529 , 127
6. NAIC 6 (a)	. 0				0	0		
7. Total Bonds	316,977,301	25,164,757	25,633,987	(646,522)	316,977,301	315,861,549	0	311,064,048
PREFERRED STOCK								
PREFERRED STOCK								
8. NAIC 1	0				0	0		0
9. NAIC 2	0				0	0		0
10. NAIC 3	0				0	0		0
11. NAIC 4	0				0	0		0
12. NAIC 5	0				0	0		0
13. NAIC 6	0				0	0		
14. Total Preferred Stock	0	0	0	0	0	0	0	(
	316,977,301	25,164,757	25,633,987	(646,522)	316,977,301	315,861,549	0	311,064,048
15. Total Bonds and Preferred Stock	3 IU, 31 I, 3U I	20, 104, 737	20,000,987	(040,322)	3 10, 911, 30 I	313,001,349	U	311,004,048

a	Book/Ad	usted	Carrying	Value	e column	for the	end of	f the c	urrent	reporting	neri	od ind	dudes	the t	followin	a amour	t of sh	ort-terr	n and	cash 6	equivale	ent bond	ls by	/ NAI	C desi	anatio	วท

Schedule DA - Part 1 - Short-Term Investments

NONE

Schedule DA - Verification - Short-Term Investments

NONE

Schedule DB - Part A - Verification - Options, Caps, Floors, Collars, Swaps and Forwards ${f N}$ ${f O}$ ${f N}$ ${f E}$

Schedule DB - Part B - Verification - Futures Contracts

NONE

Schedule DB - Part C - Section 1 - Replication (Synthetic Asset) Transactions (RSATs) Open **NONE**

Schedule DB-Part C-Section 2-Reconciliation of Replication (Synthetic Asset) Transactions Open **NONE**

Schedule DB - Verification - Book/Adjusted Carrying Value, Fair Value and Potential Exposure of Derivatives

NONE

SCHEDULE E - PART 2 - VERIFICATION

(Cash Equivalents)

	, , ,	1	2
		Year To Date	Prior Year Ended December 31
1.	Book/adjusted carrying value, December 31 of prior year	15,000,000	
2.	Cost of cash equivalents acquired	49,000,001	255,000,000
3.	Accrual of discount		
4.	Unrealized valuation increase (decrease)		
5.	Total gain (loss) on disposals		(19,992)
6.	Deduct consideration received on disposals	64,000,001	239,980,008
7.	Deduct amortization of premium		
8.	Total foreign exchange change in book/adjusted carrying value		
9.	Deduct current year's other than temporary impairment recognized		
10.	Book/adjusted carrying value at end of current period (Lines 1+2+3+4+5-6-7+8-9)	0	15,000,000
11.	Deduct total nonadmitted amounts		
12.	Statement value at end of current period (Line 10 minus Line 11)	0	15,000,000

Schedule A - Part 2 - Real Estate Acquired and Additions Made **NONE**

Schedule A - Part 3 - Real Estate Disposed **N O N E**

Schedule B - Part 2 - Mortgage Loans Acquired and Additions Made **NONE**

Schedule B - Part 3 - Mortgage Loans Disposed, Transferred or Repaid

NONE

Schedule BA - Part 2 - Other Long-Term Invested Assets Acquired and Additions Made NONE

Schedule BA - Part 3 - Other Long-Term Invested Assets Disposed, Transferred or Repaid **NONE**

Show All Long-Term	Danda and Staal	Acquired During the	Current Quarter

		Show All I	ong-Term Bonds and Stock Acquired During the Current Quarter				
1 2	3	4	5 6	7	8	9	10 NAIC
							Designation, NAIC Designation Modifier
CUSIP		Date	Numbe Share:			Paid for Accrued Interest and	and SVO Admini- strative
Identification Description	Foreign	Acquired	Name of Vendor Stoo		Par Value	Dividends	Symbol
383820-4C-1 GOVERNMENT NATIONAL MORTGAGE SERIES 2021-77 CLASS BA 1.000% 07/20/50		05/19/2021	First Tennessee Capital		410,000	308	
383820-F7-0		05/06/2021 04/30/2021	Carmona Motley & Co. Inc			356 945	
38382T-HL-1		05/06/2021	Bank of America		475,000		
38382T-NQ-3 GOVERNMENT NATIONAL MORTGAGE SERIES 2021-91 CLASS MF 1.000% 05/20/51		05/06/2021	ROBERT W. BAIRD CO.INCO			356	
0599999. Subtotal - Bonds - U.S. Governments				3,073,704	3,095,000	2,321	
452151-LF-8 ILLINOIS ST 5. 100% 06/01/33		06/10/2021	Morgan Stanley	1,409,851	1,205,000	5,798	
1799999. Subtotal - Bonds - U.S. States, Territories and Possessions		04/07/0004	W.11- C	1,409,851	1,205,000	5,798	XXX
153476-GU-4 CENTRL FL EXPRESSIVAY AUTH SR L 4.000% 07/01/35		04/07/2021	Wells Fargo		575,000 440,000		1.C FE 1.F FE
762196-ZY-2 RHODE ISLAND ST HLTH & EDUCTNL SERIES D 4.000% 05/15/36		05/06/2021	Carmona Motley & Co. Inc		470,000		1.D FE
3199999. Subtotal - Bonds - U.S. Special Revenues				1,800,010	1,485,000	0	
03881V-AN-9 ARBOR MULTIFAMILY MORTGAGE SE SERIES 2021-MF2 CLASS AS 144A 2.700% 06/15/54		06/10/2021	J P Morgan		620,000	1,116	1.A FE
04685A-2W-0 ATHENE GLOBAL FUNDING SERIES 144A 1.000% 04/16/24		04/13/2021	Goldman Sachs & Co	1,143,386	1,145,000		1.F FE
05377R-DY-7 AVIS BUDGET RENTAL CAR FUNDIN SERIES 2020-2A CLASS A 144A 2.020% 02/20/27		06/02/2021	Wells Fargo		175,000 670.000	137	1.B FE 1.F FE
05606F-AG-8 BX TRUST SERIES 2019-0C11 CLASS B 144A 3.605% 12/09/41		05/11/2021	J P Morgan	417.093	385.000		
12530M-AA-3 CF HIPPOLYTA ISSUER LLC SERIES 2020-1 CLASS A1 144A 1.690% 07/15/60		05/14/2021	Goldman Sachs & Co		205, 191	29	1.D FE
12530M-AE-5 CF HIPPOLYTA ISSUER LLC SERIES 2021-1A CLASS A1 144A 1.428% 03/15/61		05/17/2021	Goldman Sachs & Co		205,000	35	
12655Q-AA-3 CREDIT SUISSE MORTGAGE TRUST SERIES 2020-WEST CLASS A 144A 3.040% 02/15/35		05/18/2021 04/27/2021	Salomon Bros		710,000 350,000		1.A FE 1.D FM
174610-AW-5 CITIZENS FINANCIAL GROUP SERIES WI 2.638% 09/30/32		04/27/2021	Tax Free Exchange	965,603	970,000		2.B FE
24703T-AJ-5 DELL INT LLC EMC CORP 8.100% 07/15/36		06/15/2021	Tax Free Exchange	1,254,659	1,025,000	34,594	2.C FE
262108-AF-0 DRIVE AUTO RECEIVABLES TRUST SERIES 2021-1 CLASS D 1.450% 01/16/29		05/18/2021	RBC DOMINION SECURITIES	634,725	630,000		2.B FE
33767#-AC-7 FIRSTKEY HOMES 2020 SFR1 TRUST SERIES 2021-SFR1 CLASS B 144A 1.788% 08/17/28		06/29/2021 05/11/2021	Morgan Stanley				1.D FE 1.F FE
36261H-AJ-9 GS MORTGAGE BACKED SECURITIES SERIES 2021-PJ5 CLASS A8 144A 2.500% 10/25/51		05/11/2021	Goldman Sachs & Co	276,244	270,000		1.A FE
36261X-AE-5 GLS AUTO RECEIVABLES TRUST SERIES 2021-2A CLASS C 144A 1.080% 06/15/26		06/08/2021	J P Morgan		385,000	0	1.F FE
36261X-AG-0 GLS AUTO RECEIVABLES TRUST SERIES 2021-2A CLASS D 144A 1.420% 04/15/27		06/08/2021	J P Morgan		305,000		2.C FE
37045X-DL-7 GENERAL MOTORS FINL CO 2.700% 06/10/31		06/07/2021 06/24/2021	Barclays		515,000 535,000		2.0 FE 1.F FE
42806M-AF-6		06/24/2021	Deutsche Bank	614.708	615,000		1.F FE
46592N-AF-3 JP MORGAN MORTGAGE TRUST SERIES 2021-7 CLASS A4 144A 2.500% 11/25/51		05/24/2021	J P Morgan		800,000		1.A FE
46653P-AF-4 JP MORGAN MORTGAGE TRUST SERIES 2021-6 CLASS A4 144A 2.500% 10/25/51		04/26/2021	J P Morgan		505,000	1,017	1.A FE
55389T-AB-7		05/10/2021	Bank of America		525,000 720,000	0	1.F FE 1.A FE
67623C-AD-1 OFFICE PPTY INCOME TRST 2.650% 06/15/26		05/13/2021	Bank of America		750,000	0	2.0 FE
68236J-AA-9 ONE BRYANT PARK SERIES 2019-OBP CLASS A 144A 2.516% 09/15/54		05/27/2021	Bank of America		135,000		1.D FM
74333D-AC-8	-	04/26/2021	Wells Fargo		200,000		1.D FE
74333E-AB-8	-	06/23/2021	Various		360,000 490,000		1.D FE
78403D-AT-7 SBA TOWER TRUST SERIES 144A 1.631% 05/15/51		05/26/2021	Barclays	872,514	870,000		1.F FE
81748W-AA-4 SEQUOIA MORTGAGE TRUST SERIES 2021-4 CLASS A1 144A 2.500% 06/25/51		05/06/2021	J P Morgan		1, 185,000	1,646	1.A FE
87264A-BD-6 T MOBILE USA INC SERIES WI 3.750% 04/15/27	.	05/21/2021	Tax Free Exchange	1,051,045	1,000,000		2.C FE
3899999. Subtotal - Bonds - Industrial and Miscellaneous (Unaffiliated)				18,881,191	18,420,191	53,811	XXX
8399997. Total - Bonds - Part 3				25, 164, 756	24,205,191	61,930	
8399998. Total - Bonds - Part 5				XXX	XXX	XXX	XXX
8399999. Total - Bonds				25, 164, 756	24,205,191	61,930	XXX
8999997. Total - Preferred Stocks - Part 3				0	XXX	0	XXX
8999998. Total - Preferred Stocks - Part 5				XXX	XXX	XXX	XXX
8999999. Total - Preferred Stocks				0	XXX	0	XXX
9799997. Total - Common Stocks - Part 3				0	XXX	0	XXX
9799998. Total - Common Stocks - Part 5				XXX	XXX	XXX	XXX

SCHEDULE D - PART 3

Show All Long-Term Bonds and Stock Acquired During the Current Quarter

1	2	3	4	5	6	7	8	9	10
									NAIC
									Designation, NAIC
									Designation
									Modifier
									and
									SVO
					Number o			Paid for Accrued	Admini-
CUSIP			Date		Shares of			Interest and	strative
Identification	Description	Foreign	Acquired	Name of Vendor	Stock	Actual Cost	Par Value	Dividends	Symbol
9799999. Total - Common St	ocks					0	XXX	0	XXX
9899999. Total - Preferred an	nd Common Stocks	·			·	0	XXX	0	XXX
9999999 - Totals						25, 164, 756	XXX	61,930	XXX

					Show All Lor	ng-Term Bo	onds and Stoc	ck Sold, Red	leemed or C	Otherwise	Disposed of	of During t	he Current Quarter							
1	2	3	4	5	6	7	8	9	10				Carrying Value	16	17	18	19	20	21	22
								-		11	12	13	14 15							NAIC
																				Desig-
																				nation,
																				NAIC
													Total Total							Desig-
												Current						Bond		nation
												Current Year's	Change in Foreign	Book/				Interest/		Modifier
									Prior Year		Current		Book/ Exchange		Foreign			Stock	Stated	and
										l loro olimod	Current	Other Than	, ,	Adjusted	Foreign	Poolized		Dividends	Con-	SVO
CUSIP					Number of				Book/	Unrealized		Temporary	Carrying Book	Carrying	Exchange		Total Cain			
		Far	Dianagal	Nama		Consid-		A atual	Adjusted	Valuation	(Amor-	Impairment	t Value /Adjusted	Value at	Gain	Gain	Total Gain	Received	tractual	Admini-
Ident-	Description	For-	Disposal	Name of Durchager	Shares of		Dor Value	Actual	Carrying	Increase/	tization)/	Recog-	(11 + 12 - Carrying	Disposal	(Loss) on	(Loss) on	(Loss) on	During	Maturity	strative
ification	Description GOVERNMENT NATIONAL MORTGAGE SERIES 2021-77	eign	Date	of Purchaser	Stock	eration	Par Value	Cost	Value	(Decrease)	Accretion	nized	13) Value	Date	Disposal	Disposal	Disposal	Year	Date	Symbol
38382Q-4C-1	CLASS BA 1.000% 07/20/50		06/01/2021 .	Paydown		5, 160	5, 160	5, 123	0	0	37	0	37 0	5, 160	0	0	0	4	07/20/2050 .	1 Δ
303024-40-1	GOVERNMENT NATIONAL MORTGAGE SERIES 2021-78		00/01/2021 .	. rayuowii					y		الو								9172072030 .	
383820-F7-0	CLASS LA 1.000% 05/20/51		06/01/2021 .	. Paydown		3,840	3,840	3,804	0	0	36	0		3,840	0	0	0	3	.05/20/2051 .	1.A
	GOVERNMENT NATIONAL MORTGAGE SERIES 2021-83			,																
38382Q-QL-7	CLASS CA 1.000% 05/20/51		06/01/2021 .	. Paydown		14,798	14,798	14,700	0	0	98	0	980	14,798	0	0	0	12	05/20/2051 .	1.A
	GOVERNMENT NATIONAL MORTGAGE SERIES 2021-87			L .														l		1
38382T-HL-1	CLASS EG 1.000% 05/20/51		06/01/2021 .	. Paydown		5, 148	5,148	5,116	0	0	32	0		5, 148	0	0	0	4	05/20/2051 .	1.A
38382T-NQ-3	GOVERNMENT NATIONAL MORTGAGE SERIES 2021-91 CLASS MF 1.000% 05/20/51		06/01/2021 .	Paydown		5,703	5,703	5,672	^	^	31	_	310	5,703	0	^	0	E	05/20/2051 .	1 Δ
	Subtotal - Bonds - U.S. Governments		00/01/2021 .	. rayuuwii		34.649	34.649	34,415	0	0	234	0	234 0	34.649	0	0	0		XXX	XXX
0399999.	STATE OF QATAR SERIES 144A 2.375% 06/02/21					34,049	34,049	34,415	U	U	234	U	234 0	34,049	U	U	U	28	^^^	^^^
74727P-AT-8	3181E 01 QATAN 3ENTES 144A 2.3/3/0 00/02/21	n	06/02/2021 .	. Maturity		1,200,000	1,200,000	1,187,088	1, 198,853	0	1,147	0	1, 1470	1,200,000	0	0	0	14,250	06/02/2021 .	1.D FE
91087B-AM-2	UNITED MEXICAN STATES 2.659% 05/24/31	D	06/03/2021 .			276,797		285,000	285,000	0	0	0	0	285,000	0	(8,203)	(8,203)	4,063	05/24/2031 .	2.B FE
	Subtotal - Bonds - All Other Governme	ents				1,476,797	1,485,000	1,472,088	1,483,853	0	1,147	0	1,147 0	1,485,000	0		(8,203)	18,313	XXX	XXX
				Merrill Lynch Pierce		1, 110,101	1,100,000	1, 112,000	1,100,000		.,		.,	1,100,000	Ĭ	(0,200)	(0,200)	10,010		
	HOUSTON TEX SERIES A 5.000% 03/01/28		05/18/2021 .	Fenner		1,559,137	1,260,000	1,508,648	1,432,725	0	(10,035)	0	(10,035)0	1,422,690	0	136 , 446	136,446	45,325	.03/01/2028 .	1.D FE
476576-MZ-3	JERSEY CITY NJ SERIES A 5.000% 11/01/29		05/18/2021 .	. Piper Jeffries & Co		338,610	270,000	324,694	307,952	0	(1,960)	0	(1,960)0	305,992	0	32,618	32,618	7,463	11/01/2029 .	1.D FE
2499999.	Subtotal - Bonds - U.S. Political Subdi	vision	s of States,		essions	1,897,747	1,530,000	1,833,342	1,740,677	0	(11,995)	0	(11,995) 0	1,728,682	0	169,064	169,064	52,788	XXX	XXX
	CLIFTON TX HGR EDU FIN CORP ED 5.000%			BNY Capital Markets Inc,						_			()		_					
187145-HR-1	08/15/28		04/01/2021 .	. Rose		255,960	200,000	235,244	228,084	0	(872)	0		227,212	0	28,748	28,748	6,417	08/15/2028 .	1.A FE
196479-5U-9	COLORADO ST HSG & FIN AUTH SERIES H 4.250%		05/03/2021 .	. Call 100.0000		20,000	20,000	21,938	21,671	٥	(64)	0		21,607	0	(1,607)	(1,607)	425	11/01/2049 .	1.E FE
3133KJ-TX-0	FHLMC POOL RA3266 2.000% 08/01/50		05/06/2021	. CLARKE + CO		1, 127, 697	1, 114,076	1, 151, 240	1, 150, 760	0	(293)		(293)0	1,150,468	0	(22,771)	(22,771)	9,903	08/01/2050 .	1.A
3133KJ-TX-0	FHLMC POOL RA3266 2.000% 08/01/50		05/01/2021	Pavdown		24.096	24,096	24,900	24,889	0	(793)	0	(793) 0	24.096	0	0	0	190	08/01/2050 .	
	FANNIE MAE SERIES 2019-58 CLASS LP 3.000%			,																
3136B6-HH-9	10/25/49		06/01/2021 .	. Paydown		75,068	75,068	77 , 125	76, 164	0	(1,097)	0	(1,097)0	75,068	0	0	0	917	10/25/2049 .	1.A
040000 044 0	FANNIE MAE SERIES 2021-6 CLASS ML 3.500%		05 (05 (0004			475 070	447.057	400.000			(4.045)		(4.045)	470 504		(4.540)	(4.540)	5 044	00 (05 (0050	
3136BD-2M-9	06/25/50 FANNIE MAE SERIES 2021-6 CLASS ML 3.500%		05/05/2021 .	. Mizuho Securities		475,076	447,657	483,836	0	0	(4,245)	0	(4,245)0	479,591	0	(4,516)	(4,516)	5,614	06/25/2050 .	1.A
3136BD-2M-9	06/25/50		05/01/2021 .	. Paydown		32,343	32,343	34,957	n	۸	(2,614)	0	(2,614)	32,343	0	0	0	354	06/25/2050 .	1 A
10000-2111-9	FANNIE MAE SERIES 2021-6 CLASS MC 3.500%										(2,014)									1.7
3136BD-2T-4	06/25/50		05/06/2021 .	. Mizuho Securities		908,910	857,462	923,982	0	0	(9,384)	0	(9,384)0	914,598	0	(5,688)	(5,688)	10,837	.06/25/2050 .	1.A
	FANNIE MAE SERIES 2021-6 CLASS MC 3.500%																			
3136BD-2T-4	06/25/50		05/01/2021 .	Paydown		42,538	42,538	45,838	0	0	(3,300)	0	(3,300)0	42,538	0	0	0	496	06/25/2050 .	1.A
0407FN DV 4	FREDDIE MAC SERIES 4908 CLASS BD 3.000%		00 (04 (0004	Decoderme		75 557	75 557	77 007	70.000	_	(700)	_	(700)	75 557	_	_		050	04/05/0040	1.4
3137FN-BV-1	04/25/49		06/01/2021 .	. Paydown		75,557	75,557	77,987	76,320	0	(763)	0	(763)0	75,557	0	0	0	859	04/25/2049 .	
3137G0-EW-5	3.392% 10/25/27		06/25/2021	Paydown		221,232	221,232	224,057	179,503	n	(2,587)	0	(2,587) 0	221,232	0	0	n	2,805	10/25/2027 .	1.D
	FREDDIE MAC STACR SERIES 15-DNA3 CLASS M3			,			22.,202	22.,007			[· · · · · · · · · · · · · · · · · · ·
3137G0-GW-3	4.792% 04/25/28		06/25/2021 .	. Paydown		47 , 188	47, 188	49,111	0	0	(1,923)	0	(1,923)0	47 , 188	0	0	0	1,060	04/25/2028 .	1.D
				Carmona Motley & Co. Inc																1
31385X-LY-1	FNMA POOL 555743 5.000% 09/01/33		04/22/2021 .			349,447	305,528	328,012	326,256	0	(88)	ļ0		326, 168	0	23,279	23,279	6, 153	. 09/01/2033 .	1.A
31385X-LY-1 3140FX-FR-8	FNMA POOL 555743 5.000% 09/01/33 FNMA POOL BF0175 2.500% 01/01/57		04/01/2021 . 06/01/2021 .	Paydown		7,386	7,386 56,540	7,930 54,086		0	(501)	ļ0	(501)0	7,386	J	ļ	0 	123	09/01/2033 . 01/01/2057 .	
3140FX-FH-8	FNMA POOL BF0175 2.500% 01/01/57		06/01/2021 .	Paydown Paydown							(516)	0 n	(516)			0	u		01/01/2057 .	1.A 1.A
3140HJ-JS-1	FNMA POOL BK4772 4.000% 08/01/48		06/01/2021 .	Paydown		96,869	96,869	104,407	0	0	(7,538)		(7,538)0	96,869	0	0	0	592	08/01/2042 .	
				Carmona Motley & Co. Inc							,,,,,,,,,									
3140J8-4A-8	FNMA POOL BM4416 5.000% 10/01/41		04/22/2021 .			296,401	259, 148	276,762	276,214	0	28	0		276,242	0	20 , 159	20 , 159	5,219	. 10/01/2041 .	1.A
3140J8-4A-8	FNMA POOL BM4416 5.000% 10/01/41		04/01/2021 .	. Paydown		7,295	7,295	7,790	7,775	0	(480)	0	(480)0	7,295	0	0	0	122	. 10/01/2041 .	1.A
400051/ 41: 5	GUAM GOVT HOTEL OCCUPANCY TAX SERIES A		05 (00 (005)	400 0000		700 0	700.000	205 255	705	F0 5=:	/5 5==:		54 400		_	(57 655)	(57.055)		11 (01 (005-	
40065K-AM-5	6.000% 11/01/26	1	05/03/2021	. Call 100.0000	L	780.000	780.000	895,073	785,741	56.874	(5.386)	1 0	51.488 0	837.229	0	(57, 229)	(57,229)	23,400	11/01/2026 .	3.B FE

Show All Long-Term	Ronds and Stock Sold	. Redeemed or Otherwis	e Disposed of During	the Current Quarter
SHOW All LUNG-16111	i bullus allu stuck sulu.	. Neuccilleu di Otileiwis		liie Guirelli Quallei

				Show All Lo	ng-Term Bo	inds and Stoc	k Sold, Red	leemed or C	Otherwise I	Disposed o	of During th	he Current Quarter							
1	2	3 4	5	6	7	8	9	10				Carrying Value	16	17	18	19	20	21	22
							-		11	12	13	14 15	1						NAIC
																			Desig-
																			nation,
																			NAIC
												Total Total							Desig-
											Current	Change in Foreign					Bond		nation
											Year's	Book/ Exchange	Book/				Interest/		Modifier
								Prior Year		Current	Other Than	Adjusted Change in	Adjusted	Foreign			Stock	Stated	and
								Book/	Liproplized			, ,	Carrying	Exchange	Realized		Dividends	Con-	SVO
CUSIP				Number of				Adjusted	Unrealized Valuation	(Amor-	Temporary	Carrying Book Value /Adjusted	Value at	Gain	Gain	Total Gain	Received	tractual	Admini-
Ident-		For- Dispo	sal Name	Shares of	Consid-		Actual	Carrying		`	Impairment	,	Disposal	(Loss) on		(Loss) on	During	Maturity	
ification	Description	eign Dat		Stock	eration	Par Value	Cost	Value	Increase/ (Decrease)	tization)/ Accretion	Recog- nized	(11 + 12 - Carrying 13) Value	Date	Disposal	Disposal	Disposal	Year	Date	Symbol
ilication	HILLSDALE OH LOCAL SCH DIST CO 4.000%	eigii Dai	e on unchaser	Stock	Ciation	i ai vaiue	COSt	value	(Decrease)	Accietion	HIZEU	13) Value	Date	Disposai	Disposai	Disposai	i cai	Date	Symbol
432580-AL-2	12/01/30		021 Barclays		593,504	485,000	596,366	592,041	0	(4, 101)	0	(4,101) 0	587,940	0	5,565	5,565	9, 107	12/01/2030 .	1.F FE
	LOUISIANA ST GRANT ANTICIPATIO SERIES A		Janney Montgomery Scott																
54641C-AL-9	5.000% 09/01/30					700,000	856,275	830,483	0	(6,034)	0	(6,034)0	824,450	0	70,717	70,717	25, 181	09/01/2030 .	1.C FE
3199999.	Subtotal - Bonds - U.S. Special Reven	ues			6,434,716	5,901,425	6,523,895	4,684,898	56,874	(50, 163)	0	6,711 0	6,378,059	0	56,657	56,657	111,043	XXX	XXX
	AMERN AIRLINE 16-2 A PTT SERIES A 3.650%		Redemption 100.000											1					
023764-AA-1 037833-DU-1	12/15/29				22,500	22,500 1,250,000	22,500 .	21,010	1,490	0	0	1,4900 387 0	22,500	0	0	0	411	06/15/2028 .	
03/833-00-1	APPLE INC 1.650% 05/11/30 BANC OF AMERICA ALT LN TR SERIES 2006-5 CLASS		021 Goldman Sachs & Co	·	1,234,050	1,250,000	1,241,200	1,241,718	l0	387	0		1,242,105	············	(8,055)	(8,055)	12,604	05/11/2030 .	1.B FE
05950B-AG-9	CB7 6.000% 06/25/46		021 Paydown	[l	34,683		23,750	37,524	1,031	(3,872)	0	(2,841)0	34.683	n	0	0	876	06/25/2046 .	5.B FM
	BANK OF AMERICA CORP SERIES MTN 2.676%												,						
06051G-JE-0	06/19/41		021 Various	.	714,363	745,000	772,342	771,879	0	(492)	0	(492)0	771,387	0	(57,024)	(57,024)	9,701	06/19/2041 .	1.G FE
	BRISTOL MYERS SQUIBB CO SERIES WI 3.875%					.=			_				.===	_					
110122-DC-9	08/15/25		021 Corporate Action		(597, 152)	(528,000)	(563, 157)	(559,982)	0	1,001	0		(558,982)	0	(38, 170)	(38, 170)	(455)	08/15/2025 .	1.F FE
110122-DC-9	BRISTOL MYERS SQUIBB CO SERIES WI 3.875% 08/15/25	04/01/2	021 Call 113.0970		597 , 152	528,000	563 , 157	559,982	0	(1,001)	0	(1,001) 0	558,982	0	(30.982)	(30,982)	79,837	08/15/2025 .	1.F FE
110122 00 3	COMM MORTGAGE TRUST SERIES 2014-CR20 CLASS A3		021 0811 110.0370							(1,001)		(1,001)			(00,302)	(00,302)		90/ 13/ 2023 .	. 1.1 12
12592L-BH-4	3.326% 11/10/47		021 Paydown		29,513	29,513	31,548	31,544	0	(2,031)	0	(2,031)0	29,513	0	0	0	435	11/10/2047 .	1.D FM
	COMM MORTGAGE TRUST SERIES 2013-CR8 CLASS A4		,			·													
12625K-AD-7	3.334% 06/10/46		,		402,818	402,818	404,975	403,874	0	(1,057)	0	(1,057)0	402,818	0	0	0	4,477	06/10/2046 .	1.D FM
4000E0 PD 4	01/0 (01 DE1/14 D) (00 DD		Redemption 100.000)	0.540	0.540	0 500	0.400		(07)		(07)	0.400		(054)	(054)	044	40 (40 (0000	0.0
126650-BP-4 126650-DN-7	CVS/CAREMARK CORP 6.036% 12/10/28				8,512 1,159,126	8,512 1,205,000	9,520 1,203,024	9,190	0	(27)	0	(27)	9, 163	0	(651)	(651)(44, 050)	214	12/10/2028 . 08/21/2030 .	2.B 2.B FE
120000 DN 7	CHASE MORTGAGE FINANCE CORP SERIES 2006-A1		DZ1 Well's raigo		1, 155, 120		1,200,024						1,200,170		(44,000)	(44,050)		90/21/2000 .	. 2.5 12
16163C-AH-5	CLASS 2A3 3.056% 09/25/36		021 Paydown		21,481	18,401	8,913	12, 141	0	9,339	0	9,3390	21,481	0	0	0	294	09/25/2036 .	1.D FM
	CITIZENS FINANCIAL GROUP SERIES 144A 2.638%																		
174610-AV-7	09/30/32		021 Tax Free Exchange		965,603	970,000	965,360	965,444	0	159	0	1590	965,603	0	0	0	18,694	09/30/2032 .	. 2.B FE
24422E-UG-2	JOHN DEERE CAPITAL CORP SERIES GMTN 0.681% 06/07/23		001 Walla Farga		1 011 400	1 200 000	1,200,000	1 200 000	0	0	0		1 200 000		11 420	11,438	4,045	06/07/2022	1 5 55
24422E-00-2	DIAMOND 1 FIN DIAMOND 2 SERIES 144A 8.100%		021 Wells Fargo		1,211,438	1,200,000	1,200,000	1,200,000					1,200,000		11,438	11,400	4,040	06/07/2023 .	. 1.7 75
25272K-AN-3	07/15/36		021 Tax Free Exchange		1,254,659	1,025,000	1,288,979	1, 259, 199	0	(4,539)	0	(4,539)0	1,254,659	0	0	0	76,106	07/15/2036 .	2.C FE
	GS MORTGAGE SECURITIES TRUST SERIES 2019-GC40		, and the second											1					
36257H-BP-0	CLASS A4 3.160% 07/10/52		021 Various	.	416,309	385,000	396,534	394,973	0	(408)	0	(408)0	394,565	0	21,744	21,744	5,578	07/10/2052 .	1.D FM
36257U-AL-1	GS MORTGAGE SECURITIES TRUST SERIES 2019-GC42		Norious		379,924	355,000	365,647	204 440	_	(373)	_	(373)0	364,045	_	15 070	15,878	4,878	09/01/2052 .	1 0 50
30237U-AL-1	CLASS A4 3.001% 09/01/52		021 Various				000,047	364,418		(3/3)					15,878	10,078	4,0/8	2002 / 1 0 / 54	. I.U FIII
36261H-AJ-9	CLASS A8 144A 2.500% 10/25/51		021 Paydown		1,669	1,669	1,707	0	0	(39)	0	(39)0	1,669	0	0	0	3	10/25/2051 .	1.A FE
369604-BW-2	GENERAL ELECTRIC CO 3.625% 05/01/30		021 Various		1, 116, 910	1,000,000	951,910	954,420	0	1,904	0	1,904	956,324	0	160,586	160,586	23, 160	05/01/2030 .	2.B FE
37045X-CJ-3	GENERAL MOTORS FINL CO 3.550% 04/09/21	04/09/2	021 Maturity		400,000	400,000	399,844	399,985	0	15	0		400,000	0	0	0	7, 100	04/09/2021 .	2.C FE
4000CD ALL 0	HERTZ VEHICLE FINANCING LLC SERIES 16-2A	00 (05 (004		00.404	96,464	96,442	96,463	0		0		00,404			0	1, 176	00/05/0000	1 5 55
42806D-AU-3	CLASS A 144A 2.950% 03/25/22		021 Paydown		96,464	90,404	90,442	90,403				u	96,464		0		1, 1/0	03/25/2022 .	1.F FE
46592N-AF-3	A4 144A 2.500% 11/25/51		021 Paydown		4,491	4,491	4,605	0	0	(114)	0		4,491	0	0	0	9	11/25/2051 .	1.A FE
	JP MORGAN CHASE COMMERCIAL MOR SERIES 2018-		-,																
46649X-AA-5	AON CLASS A 144A 4.128% 07/05/31		021 J P Morgan	.	615,480	580,000	605,675	595,674	0	(3,030)	0	(3,030)0	592,644	0	22,836	22,836	13,768	07/05/2031 .	1.A FE
400500 45 4	JP MORGAN MORTGAGE TRUST SERIES 2021-6 CLASS	00 (01 (004		40.000	40.000	40.004	•		(054)		(054)	40.000	_	_			40 (05 (005 3	4 4 55
46653P-AF-4	A4 144A 2.500% 10/25/51				12,680	12,680	13,031	0	······0	(351)	0		12,680	0	0	0	43	10/25/2051 .	1.A FE
477143-AH-4	11/15/33			<u>'</u>	7,316	7,316	7,316	7,316	n	n	0	0 0	7,316	n	n	n	101	11/15/2033 .	1.F FE
	MVW OWNER TRUST SERIES 2021-1WA CLASS B 144A				,,,,,,,,	,,,,,,,,,,,,,,,,,,,,,,,,,,,,,,,,,,		,,,,,,,,,,,,,,,,,,,,,,,,,,,,,,,,,,	l				,,,,,,,,,,,,,,,,,,,,,,,,,,,,,,,,,,,,,,,						
55389T-AB-7	1.536% 01/22/41		021 Paydown		10,542	10,542	10,540	0	0	2	0	20	10,542	0	0	0	13	01/22/2041 .	1.F FE
	NAVIENT STUDENT LOAN TRUST SERIES 2020-FA	l I							1										
	CLASS A 144A 1.220% 07/15/69				25,589	25,589	25,877	0	0	(288)	0	(288)0	25,589	0	0	0	98	07/15/2069 .	
69352P-AE-3	PPL CAPITAL FUNDING INC 3.500% 12/01/22		021 Call 104.2830		1,736,312	1,665,000	1,694,937		0	(2,072)	L0	(2,072)0	1,670,062	0	(5.062)	(5.062)	105, 144	12/01/2022 .	2.A FE

					Show All Lo	ng-Term Bo	onds and Sto	ck Sold, Red	leemed or C	Otherwise I	Disposed o	of During th	ne Current	Quarter							
1	2	3	4	5	6	7	8	9	10	Ch	ange In Bo	ok/Adjusted	Carrying Va	lue	16	17	18	19	20	21	22
										11	12	13	14	15							NAIC
																					Desig-
																					nation,
																					NAIC
													Total	Total							Desig-
												Current	Change in	Foreign					Bond		nation
												Year's	Book/	Exchange	Book/				Interest/		Modifier
									Prior Year		Current	Other Than		Change in	Adjusted	Foreign			Stock	Stated	and
									Book/	Unroplized	Year's		,	Book	Carrying	_	Realized		Dividends	Con-	SVO
CUSIP					Number of				Adjusted	Unrealized Valuation		Temporary			Value at	Gain	Gain	Total Gain	Received	tractual	Admini-
Ident-		For-	Disposal	Name	Shares of	Consid-		Actual	Carrying		(Amor-	Impairment		/Adjusted	Disposal	(Loss) on			During	Maturity	
ification	Description		Disposal	of Purchaser	Stock		Par Value	Actual	Value	Increase/	tization)/	Recog-	(11 + 12 -	Carrying	Disposal	Disposal	(Loss) on	(Loss) on Disposal	Year	Date	strative
	Description	eign		Call 108.9660	Slock	eration		Cost811,136		(Decrease)	Accretion	nized	13)	Value	803,253	Disposai	Disposal	(3,253)			Symbol
09332P-AN-9	PPL CAPITAL FUNDING INC 3.950% 03/15/24 SEQUOIA MORTGAGE TRUST SERIES 2021-4 CLASS A1		06/30/2021	Call 108.9000		871,728	800,000		803,868	0	(615)	0	(615)	0			(3, 253)	(3,203)	96,745		2.A FE
81748W-AA-4	144A 2.500% 06/25/51	 	06/01/2021	Paydown	<u> </u>	3,241	3,241	3,299	0	0	(58)	0	(58)	0	3,241	0	0	0	7	06/25/2051	1.A FE
	SIERRA RECEIVABLES FUNDING CO SERIES 2020-2A		1	,			,	,					(42)							•	
826525-AA-5			06/20/2021	Paydown		28, 175	28, 175	28 , 170	28,170	0	5	0	5	0	28, 175	0	0	0	153	07/20/2037 .	1.A FE
0005011 44 0	SIERRA RECEIVABLES FUNDING CO SERIES 2019-3A		00 (00 (000)			200 047	040.005	040.004	040.005		(04)		(04)		040.005		5 440	5 440	0.050	00 /00 /0000	
82652N-AA-6			06/03/2021	Wells Fargo		222,017	216,635	216,934	216,925	0	(21)	0	(21)	0	216,905	0	5, 112	5, 112	2,352	08/20/2036	1.A FE
82652N-AA-6	SIERRA RECEIVABLES FUNDING CO SERIES 2019-3A CLASS A 144A 2.340% 08/20/36		05/20/2021	Paydown		18,818		18,844	18,843	0	(25)	0	(25)	0	18,818	١ ،	0	0	162	08/20/2036	1.A FE
84265V-AH-8	SOUTHERN COPPER CORP 3.875% 04/23/25			Morgan Stanley		1,092,000	1,000,000	975,000	982.844	0	1,760	0	1,760	0	984,604	0	107,396	107,396	25,941	04/23/2025 .	
	SPRINT SPECTRUM SPEC I SERIES A-1 3.360%			Redemption 100.0000																	
85208N-AA-8			06/20/2021			51,250	51,250	51,601	51,303	0	(40)	0	(40)	0	51,263	0	(13)	(13)	861	09/20/2021 .	2.A FE
	T MOBILE USA INC SERIES 144A 3.750%									_						_		_			
87264A-BC-8	US AIRWAYS SER 2013-1 CLASS A PTT EETC		05/21/2021	Tax Free Exchange		1,051,045	1,000,000	1,059,260	1,054,221	0	(3, 175)	0	(3, 175)	0	1,051,045	0	0	0	22,500	04/15/2027 .	2.C FE
90346W-AA-1			05/15/2021	Redemption 100.0000		78,780	78,780	79,308	72,901	6. 115	(16)	0	6,099	0	79,000	١ ،	(219)	(219)	1 556	11/15/2025 .	3 A FF
20040II AA I	UNITED AIR 2020 1 A PTT SERIES 20-1 5.875%			Redemption 100.0000						, 113	(10)						(210)	(213)	,,,,,,,,,,,,,,,,,,,,,,,,,,,,,,,,,,	17 13/2023 .	U.N IL
90931G-AA-7			04/15/2021			23,812	23,812	26,424	0	0	(115)	0	(115)	0	26,309	0	(2,497)	(2,497)	350	10/15/2027	1.G FE
				Redemption 100.0000																	
90932L-AA-5	UNITED AIR 2015-1 A PTT 3.450% 06/01/29		06/01/2021			60,441	60,441		60,551	0	(7)	0	(7)	0	60,544	0	(103)	(103)	1,043	12/01/2027 .	1.E FE
12563X-AC-5	CK HUTCHISON INTL 17 LTD SERIES 144A 3.250%	n	05/19/2021	Various		1,083,322	995,000	989,010	990,747	0	219		219	0	990,966	0	92,363	92,363	20,755	09/29/2027	1.F FE
	Subtotal - Bonds - Industrial and Misce	llane				16,467,061	15,735,202	16,065,755	15,922,367	8,636	(8,888)	0	(252)		16,007,602	0		247,274	558.308	XXX	XXX
	Total - Bonds - Part 4	ilalic	ous (Orianni	aleu)		26,310,970	24,686,276	25,929,495	23,831,795	65,510	(69,665)	- u	(4, 155)		25,633,992	0		464.792	740.480	XXX	XXX
	Total - Bonds - Part 5					XXX	XXX	23,929,493 XXX	XXX	XXX	XXX	XXX	XXX	XXX	XXX	XXX	XXX	XXX	XXX	XXX	XXX
	Total - Bonds					26,310,970	24,686,276	25,929,495	23,831,795	65,510	(69,665)		(4, 155)		25,633,992	0	+	464,792	740,480	XXX	XXX
	Total - Bolius Total - Preferred Stocks - Part 4					20,310,970	XXX XXX	25,929,495	23,831,795	00,010	(09,000)	0	(4, 100)	0	20,033,992	0		404,792		XXX	XXX
	Total - Preferred Stocks - Part 5					XXX	XXX	XXX	XXX	XXX	XXX	XXX	XXX	XXX	XXX	XXX	XXX	XXX	XXX	XXX	XXX
	Total - Preferred Stocks - Part 5					^^^	XXX	^^^	^^^	^^^	^^^	^^^	^^^	^^^	^^^	7//	+		^^^	XXX	XXX
	Total - Preferred Stocks Total - Common Stocks - Part 4					0	XXX	0	0	0	0	0	0	0	0	0		0	0	XXX	XXX
	Total - Common Stocks - Part 4 Total - Common Stocks - Part 5					XXX	XXX	XXX	XXX	XXX	XXX	XXX	XXX	XXX	XXX	XXX	XXX	XXX	XXX	XXX	XXX
	Total - Common Stocks - Part 5					^^^	XXX	-	^^^			^^^		^^^	^^^	1	-		^^^	XXX	XXX
						0		0	0	0	0	0	0	0	0	0	_	0	0		
	Total - Preferred and Common Stocks					0	XXX	0	0	0	0		0		U	0		0	•	XXX	XXX
9999999 -	lotais					26,310,970	XXX	25,929,495	23,831,795	65,510	(69,665)	0	(4, 155)	0	25,633,992	0	464,792	464,792	740,480	XXX	XXX

Schedule DB - Part A - Section 1 - Options, Caps, Floors, Collars, Swaps and Forwards Open NONE

Schedule DB - Part B - Section 1 - Futures Contracts Open NONE

Schedule DB - Part B - Section 1B - Brokers with whom cash deposits have been made **NONE**

Schedule DB - Part D - Section 1 - Counterparty Exposure for Derivative Instruments Open NONE

Schedule DB - Part D-Section 2 - Collateral for Derivative Instruments Open - Pledged By NONE

Schedule DB - Part D-Section 2 - Collateral for Derivative Instruments Open - Pledged To **NONE**

Schedule DB - Part E - Derivatives Hedging Variable Annuity Guarantees

NONE

SCHEDULE DL - PART 1 SECURITIES LENDING COLLATERAL ASSETS Reinvested Collateral Assets Owned Current Statement Date collateral assets reported in aggregate on Line 10 of the Assets page and not included on Sched

1	es lending collateral assets reported in aggregate on Line 10 2	of the 3	4 NAIC Designation, NAIC Designation Modifier and SVO	not included on Sche	6	<u>DB and E)</u> 7
CUSIP Identification	Description	Code	Administrative Symbol	Fair Value	Book/Adjusted Carrying Value	Maturity Date
912810-QK-7 912810-RF-7	CREDIT SUISSE GROUP CREDIT SUISSE GROUP		1.A	2,723 873	2,723 873	08/15/2040 .02/15/2044
912810-RF-7 912810-RL-4	CREDIT SUISSE GROUP					02/15/2044
912810-RN-0 912810-SF-6	CREDIT SUISSE GROUP CREDIT SUISSE GROUP		1.A	259	259 1,794	08/15/2045
912810-SQ-2	JP MORGAN		1.A	36,783	36,783	08/15/2040
912828-2A-7 912828-2A-7	JP MORGAN				30,320	08/15/2026 08/15/2026
912828-2P-4	CREDIT SUISSE GROUP		1.A	5	5	07/31/2022
912828-2R-0 912828-3D-0	CREDIT SUISSE GROUP				1, 118 507	08/15/2027 10/31/2024
912828-3F-5 912828-3P-3	CREDIT SUISSE GROUP CREDIT SUISSE GROUP		1.A	1,361560	1,361 560	11/15/2027
912828-3R-9	CREDIT SUISSE GROUP		1.A	1,713	1,713	01/15/2028
912828-4F-4 912828-4H-0	CREDIT SUISSE GROUP			4,068	4,068 3,221	03/31/2025
912828-4V-9	CREDIT SUISSE GROUP CREDIT SUISSE GROUP		1.A	1,237	1,237	08/15/2028
912828-4Z-0 912828-5C-0	CREDIT SUISSE GROUP		1.A	1,418	161 1,418	08/31/2025
912828-5M-8 912828-5N-6	CREDIT SUISSE GROUP CREDIT SUISSE GROUP		1.A		32 2.406	11/15/2028
912828-5U-0	CREDIT SUISSE GROUP		1.A		1,293	12/31/2023
912828-6A-3 912828-6B-1	CREDIT SUISSE GROUP CREDIT SUISSE GROUP		1.A	1,991719	1,991	01/31/2026
912828-6F-2	CREDIT SUISSE GROUP		1.A	74	74	02/28/2026
912828-6L-9 912828-6N-5	CREDIT SUISSE GROUP CREDIT SUISSE GROUP					03/31/2026
912828-6S-4	CREDIT SUISSE GROUP		1.A	949	949	04/30/2026
912828-6T-2 912828-7D-6	CREDIT SUISSE GROUP		1.A		608 278	05/15/2029
912828-B2-5 912828-B6-6	CREDIT SUISSE GROUP		1.A		136 1,558	01/15/2024 02/15/2024
912828-D5-6	CREDIT SUISSE GROUP JP MORGAN		1.A	102,620	102,620	08/15/2024
912828-D5-6 912828-G3-8	CREDIT SUISSE GROUP CREDIT SUISSE GROUP				96 3,259	08/15/2024
912828-K7-4	JP MORGAN		1.A	136,481	136,481	08/15/2025
912828-K7-4 912828-L5-7	CREDIT SUISSE GROUP CREDIT SUISSE GROUP		1.A	592	592	08/15/2025
912828-M5-6	CREDIT SUISSE GROUP			2,760	2,760	11/15/2025
912828-M8-0 912828-N7-1	CREDIT SUISSE GROUP CREDIT SUISSE GROUP				1,889 3,432	11/30/2022
912828-Q2-9	CREDIT SUISSE GROUP		1.A		928	03/31/2023
912828-R3-6 912828-R6-9	CREDIT SUISSE GROUP CREDIT SUISSE GROUP					05/15/2026
912828-TE-0	CREDIT SUISSE GROUP		1.A	2,313	2,313	07/15/2022
912828-U2-4 912828-UH-1	CREDIT SUISSE GROUP CREDIT SUISSE GROUP				1,333 9,178	11/15/2026
912828-V4-9	CREDIT SUISSE GROUP		1.A	2,095	2,095	01/15/2027
912828-V8-0 912828-V9-8	CREDIT SUISSE GROUP CREDIT SUISSE GROUP		1.A		383	01/31/2024
912828-VB-3 912828-VS-6	CREDIT SUISSE GROUP CREDIT SUISSE GROUP		1.A	2,273	2,273 127	05/15/2023
912828-W7-1	CREDIT SUISSE GROUP		1.A	127 2,088	2,088	03/31/2024
912828-WJ-5 912828-WU-0	CREDIT SUISSE GROUP CREDIT SUISSE GROUP					05/15/2024
912828-X8-8	CREDIT SUISSE GROUP		1.A	496	496	05/15/2027
912828-XB-1 912828-XL-9	CREDIT SUISSE GROUP			949 232	949 232	05/15/2025
912828-XW-5	CREDIT SUISSE GROUP		1.A	4,289	4,289	06/30/2022
912828-YL-8 912828-YM-6	CREDIT SUISSE GROUP		1.A	982 454	982 454	10/15/2024 10/31/2024
912828-Z5-2 912828-ZJ-2	CREDIT SUISSE GROUP		1.A	589	589	01/31/2025
912828-ZP-8	CREDIT SUISSE GROUP		1.A	954	954	05/15/2023
912828-ZS-2 91282C-AC-5	CREDIT SUISSE GROUP		1.A		3,202 1,048	05/31/2027
91282C-AT-8	CREDIT SUISSE GROUP		1.A	3,811	3,811	10/31/2025
91282C-AU-5 91282C-AY-7	CREDIT SUISSE GROUP		1.A 1.A		872 455	10/31/202711/30/2027
91282C-AZ-4	JP MORGAN		1.A	37,845	37,845	11/30/2025
91282C-BD-2	ctal - Bonds - U.S. Governments - Issuer Obligations		1.A	1,763 444.023	1,763 444.023	12/31/2022 XXX
	I - U.S. Government Bonds			444,023	444,023	XXX
1099999. Total	I - All Other Government Bonds			0	0	XXX
	I - U.S. States, Territories and Possessions Bonds			0	0	XXX
	I - U.S. Political Subdivisions Bonds I - U.S. Special Revenues Bonds			0	0	XXX
	I - Industrial and Miscellaneous (Unaffiliated) Bonds			0	0	XXX
4899999. Tota	I - Hybrid Securities			0	0	XXX
	I - Parent, Subsidiaries and Affiliates Bonds			0	0	XXX
	otal - SVO Identified Funds otal - Unaffiliated Bank Loans			0	0	XXX
6399999. Tota	I - Issuer Obligations			444,023	444,023	XXX
6499999. Tota	I - Residential Mortgage-Backed Securities			0	0	XXX
	I - Commercial Mortgage-Backed Securities			0	0	XXX
	I - Other Loan-Backed and Structured Securities I - SVO Identified Funds			0	0	XXX
	I - Affiliated Bank Loans			0	0	XXX
	I - Unaffiliated Bank Loans			0	0	XXX
7099999. Total	I Bonds I - Preferred Stocks (Schedule D, Part 2, Section 1 type)			444,023	444,023	XXX
	I - Common Stocks (Schedule D, Part 2, Section 1 type)			0	0	XXX
8099999. Tota	I - Preferred and Common Stocks			0	0	XXX
000000-00-0	MORGAN STANLEY		1.E			10/04/2021
000000-00-0 000000-00-0	Antalis SA BOFA SECURITIES, INC		1.E			09/01/2021
000000-00-0	MORGAN STANLEY		1.E		523,826	12/28/2021
000000-00-0 000000-00-0	CREDIT SUISSE GROUP		1.A	3,410	2,058 3,410	10/07/2021 10/31/2021
000000-00-0 000000-00-0	CREDIT SUISSE GROUP		1.A		2,481 759	10/31/2021
	CREDIT SUISSE GROUP		1.A	40	40	11/30/2021
000000-00-0	OPENIT OLLOGE OPOUR	1	1.A		2,748	01/15/2022
000000-00-0	CREDIT SUISSE GROUP					
000000-00-0 000000-00-0 000000-00-0	CREDIT SUISSE GROUP		1.A1.A		53 262	01/15/2022
000000-00-0 000000-00-0	CREDIT SUISSE GROUP		1.A 1.A		53	01/15/2022

SCHEDULE DL - PART 1 SECURITIES LENDING COLLATERAL ASSETS Reinvested Collateral Assets Owned Current Statement Date

(Securitie	es lending collateral assets reported in aggregate on	Line 10 of the	Assets page and	not included on Sch	edules A, B, BA, D,	DB and E)
1	2	3	4	5	6	7
			NAIC			
			Designation,			
			NAIC			
			Designation			
			Modifier and SVO			
CUSIP			Administrative		Book/Adjusted	
Identification	Description	Code	Symbol	Fair Value	Carrying Value	Maturity Date
8999999 Total	I - Short-Term Invested Assets (Schedule DA type)			1,377,901	1,377,882	XXX
000000-00-0	CANADIAN IMPERIAL BANK TOR					07/01/2021
000000-00-0	LANDESBANK BADEN-WURTTEMBERG LDN			69.843	69,843	07/01/2021
000000-00-0	NATL BANK CANADA			174,609	174,609	07/07/2021
000000-00-0	CHINA CONSTRUCTION BANK CORP NY			69.842		07/14/2021
00000-00-0	IND AND COM BK OF CHINA LTD, NY BR			.69,840		07/22/2021
0-00-00-00	SHINKIN CENTRAL BANK				20,953	08/18/2021
000000-00-0	AUSTRALIA NEW ZEALAND NY				174,609	07/02/2021
000000-00-0	SHINKIN CENTRAL BANK			258,421	258,421	08/24/2021
000000-00-0	Mitsubishi UFJ Trust & Bank Co			139,674	139,620	07/27/2021
000000-00-0	AUSTRALIA NEW ZEALAND BK GC					07/06/2021
000000-00-0	BARCLAYS NEW YORK			174,595	174,609	09/09/2021
000000-00-0	SHINKIN CENTRAL BANK			244,452	244,452	07/20/2021
000000-00-0	UNITED OVERSEAS BANK LTD, NY				286,358	09/03/2021
000000-00-0	SUMITOMO MITSUI TRUST BANK LTD, LDN				195, 465	08/27/2021
000000-00-0	CIC LONDON			174,537	174,531	10/12/2021
000000-00-0	SUMITOMO BK NY			209,530	209,530	12/17/2021
000000-00-0	SUMITOMO BK NY			104,768	104,765	09/10/2021
000000-00-0	MIZUHO BANK LIMITED NEW YORK			104,778 .	104,765	09/14/2021
000000-00-0	SUMITOMO MITSUI TRUST BANK LTD, LDN			363,026	362,780	10/20/2021
000000-00-0	BANK OF MONTREAL CHICAGO			453,988	453,983	12/01/2021
00000-00-0	TORONTO DOMINION NY				69,843	12/09/2021
00000-00-0	SUMITOMO MITSUI TRUST BANK LTD, LDN			20,946 34,922	20,927 34,922	09/20/2021
00000-00-0	NORDEA BANK ABP, NEW YORK BRANCH					10/07/2021
000000-00-0	ROYAL BANK OF CANADA					12/02/2021
000000-00-0	TORONTO DOMINION NY			69,844	69,843	07/02/2021
000000-00-0	TORONTO DOMINION NY			34,919	34,922	10/08/2021
9099999. Total				4.085.648	4,085,166	XXX
018616-74-8	ALLIANCE BERNSTEIN GOVT FD	I	1.A	4,080,648	4,085,186	07/01/2021
261908-10-7	DREYFUS TREASURY & AGENCY LEX			28.378	28.378	07/01/2021
325252-88-5	INVESCO GOVT AND AGCY LEX					07/01/2021
09248U-70-0	TFDXX LEX BLACKROCK FED FUND			174,609		07/01/2021
44330V-48-0	HSBC US GOVT FUND LEX		1.A			07/01/2021
	BANK OF AMERICA N.A.		1.C	174,609	174,609	07/01/2021
	BOFA SECURITIES, INC			78.781		07/01/2021
	ING BANK NV. AMSTERDAM			32, 128		07/01/2021
	ING BANK NV, AMSTERDAM			175,266	175, 266	07/01/2021
	ING BANK NV, LONDON BRANCH			1,171,974	1, 171, 974	07/01/2021
	NATIXIS FINANCIAL PRODUCTS LLC		1.E			07/01/2021
	UNITED OF OMAHA LIFE INSURANCE			69,843		07/16/2021
	UNITED OF OMAHA LIFE INSURANCE		1.E	13,969	13,969	07/30/2021
	UNITED OF OMAHA LIFE INSURANCE			182,990		07/30/2021
	BANK OF MONTREAL, LONDON SCM USD			148,767	148,767	08/04/2021
	CITIGROUP GLOBAL MARKETS INC			69,843	69,843	08/04/2021
	CITIGROUP GLOBAL MARKETS INC			139,687	139,687	08/04/2021
	CITIGROUP GLOBAL MARKETS INC		1. <u>E</u>	83,812	83,812	08/04/2021
	CITIGROUP GLOBAL MARKETS INC				69,843	08/04/2021
	CITIGROUP GLOBAL MARKETS INC			174,609 .		08/04/2021
	ING BANK NV, LONDON BRANCH			279,374	279,374	08/04/2021
	ING BANK NV, LONDON BRANCH			174,609	174,609	08/04/2021
	ING FINANCIAL MARKETS LLC RPEQ				174,609	08/04/2021
	NATIXIS FINANCIAL PRODUCTS LLC		1.E			08/04/2021
	ROYAL BANK CANADA TORONTO		1 ^	349,217		08/04/2021
	ROYAL BANK CANADA TORONTO			349,217	349,217	08/04/2021
	ROYAL BANK CANADA TORONTO					09/03/2021
	ROYAL BANK CANADA TORONTO		1.C			09/03/2021
	CREDIT SUISSE GROUP		1. A	8,984	8,984	09/03/2021
	CREDIT SUISSE GROUP		1.A	430	430	08/05/2021
	CREDIT SUISSE GROUP		1.4	1.848	1.848	08/15/2021
	CREDIT SUISSE GROUP		1.A	1,037	1,041	08/31/2021
0100000 Total	I - Cash Equivalents (Schedule E Part 2 type)			6,710,597	6,710,601	XXX
2 (22222 Uldi	ı - Gasıı Equivalenlə (Schedule E Fall 2 lype)			0,710,097	100,011,0	^^^
9999999 - Tota	1-		+	12,618,169	12,617,672	XXX

interrogatories.			
Total activity for the year	Fair Value \$	Book/Adjusted Carrying Value \$2,235,083	
Average balance for the year	Fair Value \$	Book/Adjusted Carrying Value \$13,946,307	
Reinvested securities lending co	ollateral assets book/adjusted carrying	value included in this schedule by NAIC designation:	
NAIC 1 \$12,617,672 NA	AIC 2 \$ NAIC 3 \$	NAIC 4 \$ NAIC 5 \$	NAIC 6 \$
	Average balance for the year Reinvested securities lending co	Total activity for the year Fair Value \$2,235,520 Average balance for the year Reinvested securities lending collateral assets book/adjusted carrying	

SCHEDULE DL - PART 2 SECURITIES LENDING COLLATERAL ASSETS Reinvested Collateral Assets Owned Current Statement Date

(Securiti	es lending collateral assets included on Schedules A, B, BA,	D, DB	and E and not re	eported in aggregate	on Line 10 of the As	sets page)
1	2	3	4	5	6	7
			NAIC			
			Designation,			
			NAIC			
			Designation			
			Modifier and SVO			
CUSIP			Administrative		Book/Adjusted Carrying Value	
Identification	Description	Code	Symbol	Fair Value	Carrying Value	Maturity Date
					ļ	
					 	
					<u> </u>	
					·	· · · · · · · · · · · · · · · · · · ·
			\			· · · · · · · · · · · · · · · · · · ·
					 	
					[
		<i></i>			ļ	
					ļ [!]	
9999999 - Tota	ıls					XXX

General	Int	erro	ogat	tories:
---------	-----	------	------	---------

Total activity for the year
 Average balance for the year

Fair Value \$Fair Value \$ Book/Adjusted Carrying Value \$
Book/Adjusted Carrying Value \$

SCHEDULE E - PART 1 - CASH

Month End Depository Balances

1	2	3	4	5	Book Ba	lance at End of Ea	ch Month	9
				uring Current Quart	ter			
			Amount of	Amount of	6	7	8	
			Interest Received					
		Rate of		at Current				
Depository	Code	Interest	Quarter	Statement Date	First Month	Second Month	Third Month	*
101 S. Tryon Street, 19th								
Floor, Charlotte, NC 28255								
Bank of America		0.000	0	0	4,964,186	5,582,316	4,873,368	XXX
4 New York Plaza, 13th								
JP Morgan Chase Floor, New York, NY 10004		0.000	0	0	3,459,501	34,027,297	8,603,211	XXX
0199998. Deposits in depositories that do not								
exceed the allowable limit in any one depository (See								
instructions) - Open Depositories	XXX	XXX						XXX
0199999. Totals - Open Depositories	XXX	XXX	0	0	8,423,687	39,609,613	13,476,579	XXX
0299998. Deposits in depositories that do not								
exceed the allowable limit in any one depository (See								
instructions) - Suspended Depositories	XXX	XXX						XXX
0299999. Totals - Suspended Depositories	XXX	XXX	0	0	0	0	0	XXX
0399999. Total Cash on Deposit	XXX	XXX	0	0	8,423,687	39,609,613	13,476,579	XXX
0499999. Cash in Company's Office	XXX	XXX	XXX	XXX				XXX
	· · · · · · · · · · · · · · · · · · ·							
	ļ							
	ļ	ļ						
					0.400.00	00 000 2:2	10 170	
0599999. Total - Cash	XXX	XXX	0	0	8,423,687	39,609,613	13,476,579	XXX

Schedule E - Part 2 - Cash Equivalents - Investments Owned End of Current Quarter NONE