Substance Abuse and Mental Health Services

41 Anthony Ave, Augusta, ME 04333 Tel: (207)-287-4243 or (207)-287-4250 http://www.maine.gov/dhhs/mh/index.shtml

Statewide Report of Unmet Resource Needs for Fiscal Year 2013 Quarter 2

(Oct, Nov, Dec 2012)

Purpose of Report:

This report examines:

- a.) level of unmet resource needs for 14 categories
- b.) geographical variations in the reports of unmet resource needs
- c.) trends across quarters

Data for this report is compiled from individuals who indicate a need on their ISP (individualized support plan) for a resource that is not available within prescribed timeframes. Some needs classified as unmet may have subsequently been met before the end of the quarter. Compiled data is based on:

- the client's address
- completed RDS (Resource Data Summary) reports by case managers (CI, ACT, and CRS)
- both class members and non-class members

Data collection and reporting:

Enrollment and RDS data is entered by providers into APS Healthcare's CareConnection at the time of the Initial Prior Authorization (PA) request and at all Continuing Stay Reviews. Data is then fed to the EIS Database on a monthly basis.

Unmet resource need data is reported and reviewed one quarter after the quarter ends as this method gives a more accurate picture of unmet resource needs.

Statewide data is reported first, followed by individual CSN reports.

As of Sept 19, 2011 all "other" categories within each major resource need category were no longer an available option for reporting within APS CareConnections. There remains one stand alone "other resource need" category for those resources that are not available within any other category. As a result of this change, OAMHS will no longer be reporting on those "other" categories within each resource need category.

Statewide Report of Unmet Resource Needs for Fiscal Year 2013 Q2

Table 1: Distinct People with a Resource Data Summary (RDS) by CSN

| CSN | Counties | Distinct People |
|--------------|--|-----------------|
| CSN 1 | Aroostook | 361 |
| CSN 2 | Hancock, Penobscot, Piscataquis & Washington | 1,665 |
| CSN 3 | Kennebec & Somerset | 1,950 |
| CSN 4 | Knox, Lincoln, Sagadahoc & Waldo | 805 |
| CSN 5 | Androscoggin, Franklin & Oxford | 1,885 |
| CSN 6 | Cumberland | 1,951 |
| CSN 7 | York | 517 |
| Not Assigned | No legal address | 328 |
| Statewide | | 9,462 |

Table 2: Distinct People and Unmet Resource Needs across four Quarters

| | | 2012 Q3 | | 20 | 2012 Q4 | | 2013 Q1 | | | 2013 Q2 | | |
|-------|-------------------------------|--------------------|--------------------------|-------------------------------|--------------------|--------------------------|-------------------------------|--------------------|--------------------------|-------------------------------|--------------------|--------------------------|
| | People with Unmet Needs | Distinct People | % With Unmet Needs |
| CSN 1 | 100 | 348 | 28.7% | 93 | 335 | 27.8% | 99 | 345 | 28.7% | 109 | 361 | 30.2% |
| CSN 2 | 466 | 1,770 | 26.3% | 490 | 1,792 | 27.3% | 480 | 1,759 | 27.3% | 456 | 1,665 | 27.4% |
| CSN 3 | 331 | 1,876 | 17.6% | 326 | 1,967 | 16.6% | 323 | 1,957 | 16.5% | 355 | 1,950 | 18.2% |
| CSN 4 | 228 | 757 | 30.1% | 220 | 775 | 28.4% | 233 | 817 | 28.5% | 237 | 805 | 29.4% |
| CSN 5 | 542 | 1,756 | 30.9% | 607 | 1,812 | 33.5% | 657 | 1,866 | 35.2% | 618 | 1,885 | 32.8% |
| CSN 6 | 575 | 1,888 | 30.5% | 566 | 1,909 | 29.6% | 560 | 1,953 | 28.7% | 593 | 1,951 | 30.4% |
| CSN 7 | 164 | 488 | 33.6% | 162 | 477 | 34.0% | 148 | 458 | 32.3% | 166 | 517 | 32.1% |
| N/A | 104 | 391 | 26.6% | 102 | 378 | 27.0% | 90 | 368 | 24.5% | 83 | 328 | 25.3% |
| Total | 2,510 | 9,274 | 27.1% | 2,566 | 9,445 | 27.2% | 2,590 | 9,523 | 27.2% | 2,617 | 9,462 | 27.7% |

Statewide Report of Unmet Resource Needs for Fiscal Year 2013 Q2

Graph 1: Number of Unmet Resource Needs by Category over four Quarters

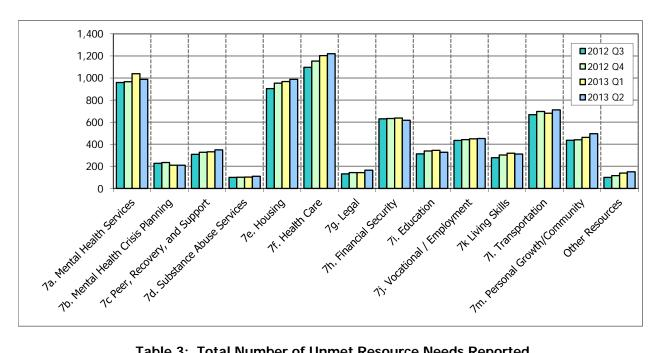


Table 3: Total Number of Unmet Resource Needs Reported

| Reported Unmet Resource Needs | 2012 Q3 | 2012 Q4 | 2013 Q1 | 2013 Q2 |
|-----------------------------------|---------|---------|---------|---------|
| 7a. Mental Health Services | 959 | 967 | 1,039 | 988 |
| 7b. Mental Health Crisis Planning | 228 | 235 | 210 | 211 |
| 7c Peer, Recovery, and Support | 309 | 328 | 332 | 349 |
| 7d. Substance Abuse Services | 101 | 102 | 103 | 110 |
| 7e. Housing | 904 | 954 | 969 | 988 |
| 7f. Health Care | 1,097 | 1,154 | 1,203 | 1,220 |
| 7g. Legal | 133 | 144 | 144 | 165 |
| 7h. Financial Security | 631 | 633 | 638 | 618 |
| 7i. Education | 313 | 340 | 345 | 328 |
| 7j. Vocational / Employment | 435 | 442 | 450 | 453 |
| 7k Living Skills | 278 | 304 | 319 | 312 |
| 7I. Transportation | 669 | 697 | 681 | 712 |
| 7m. Personal Growth/Community | 437 | 441 | 463 | 496 |
| Other Resources | 100 | 117 | 139 | 151 |
| Total Statewide Unmet Needs | 2,510 | 2,566 | 2,590 | 2,617 |

Mary C. Mayhew, Commissioner

Report of Unmet Resource Needs

Statewide

(All CSNs)

Fiscal Year 2013 Quarter 2

(Oct, Nov, Dec 2012)

| | 2012 Q3 | 2012 Q4 | 2013 Q1 | 2013 Q2 |
|---|---------|---------|---------|---------|
| Distinct Clients with a RDS | 9,274 | 9,445 | 9,523 | 9,462 |
| 7a. Mental Health Services | | | | |
| 7a-i Assertive Community Treatment (ACT) | 29 | 26 | 36 | 32 |
| 7a-iii Dialectical Behavioral Therapy | 32 | 33 | 34 | 32 |
| 7a-iv Family Psycho-Educational Treatment | 14 | 14 | 8 | 8 |
| 7a-v Group Counseling | 36 | 37 | 36 | 32 |
| 7a-vi Individual Counseling | 387 | 398 | 452 | 423 |
| 7a-vii Inpatient Psychiatric Facility | 3 | 2 | 5 | 2 |
| 7a-viii Intensive Case Management | 10 | 11 | 20 | 18 |
| 7a-x Psychiatric Medication Management | 477 | 472 | 484 | 473 |
| Total Unmet Resource Needs | 959 | 967 | 1,039 | 988 |
| Distinct Clients with Unmet | 781 | 777 | 829 | 784 |
| Resource Needs | | | | |
| 7b. Mental Health Crisis Planning 7b-i Development of Mental Health Crisis Plan | 167 | 174 | 159 | 158 |
| 7b-ii Mental Health Advance Directives | 61 | 61 | 51 | 53 |
| Total Unmet Resource Needs | 228 | 235 | 210 | |
| Distinct Clients with Unmet | 228 | 230 | 210 | 211 |
| Resource Needs | 201 | 214 | 192 | 190 |
| 7c Peer, Recovery, and Support | | | | |
| 7c-i Peer Recovery Center | 35 | 46 | 51 | 43 |
| 7c-ii Recovery Workbook Group | 3 | 2 | 1 | 3 |
| 7c-iii Social Club | 120 | 115 | 115 | 122 |
| 7c-iv Peer-Run Trauma Recovery Group | 36 | 39 | 36 | 36 |
| 7c-v Wellness Recovery and Action Planning | 17 | 16 | 18 | 21 |
| 7c-vi Family Support | 98 | 110 | 111 | 124 |
| Total Unmet Resource Needs | 309 | 328 | 332 | 349 |
| Distinct Clients with Unmet | 261 | 280 | 277 | 293 |
| Resource Needs | | | | |
| 7d Substance Abuse Services | 1 00 | | | |
| 7d-i Outpatient Substance Abuse Services | 83 | 85 | 86 | 94 |
| 7d-ii Residential Treatment Substance Abuse Services | 18 | 17 | 17 | 16 |
| Total Unmet Resource Needs | 101 | 102 | 103 | 110 |
| Distinct Clients with Unmet Resource Needs | 95 | 97 | 97 | 106 |
| 7e Housing | | | | |

7e. Housing

Mary C. Mayhew, Commissioner

Report of Unmet Resource Needs

Statewide

(All CSNs)

Fiscal Year 2013 Quarter 2

(Oct, Nov, Dec 2012)

| | 2012 Q3 | 2012 Q4 | 2013 Q1 | 2013 Q2 |
|---|---------|---------|---------|---------|
| Distinct Clients with a RDS | 9,274 | 9,445 | 9,523 | |
| 7e-i Supported Apartment | 98 | 100 | 117 | 109 |
| 7e-ii Community Residential Facility | 35 | 40 | 37 | 30 |
| 7e-iii Residential Treatment Facility (group home) | 16 | 16 | 17 | 15 |
| 7e-iv Assisted Living Facility | 33 | 42 | 39 | 45 |
| 7e-v Nursing Home | 3 | 6 | 4 | 5 |
| 7e-vi Residential Crisis Unit | 2 | 2 | 1 | 2 |
| 7e-vii Rent Subsidy (Section 8, BRAP, Shelter Plus) | 717 | 748 | 754 | 782 |
| Total Unmet Resource Needs | 904 | 954 | 969 | 988 |
| Distinct Clients with Unmet | 0.40 | 004 | 005 | 04.6 |
| Resource Needs | 840 | 884 | 895 | 916 |
| 7f. Health Care | | | | |
| 7f-i Dental Services | 581 | 604 | 619 | 631 |
| 7f-ii Eye Care Services | 230 | 244 | 253 | 251 |
| 7f-iii Hearing Services | 59 | 63 | 64 | 57 |
| 7f-iv Physical Therapy | 29 | 31 | 35 | 38 |
| 7f-v Physician/Medical Services | 198 | 212 | 232 | 243 |
| Total Unmet Resource Needs | 1,097 | 1,154 | 1,203 | 1,220 |
| Distinct Clients with Unmet | 000 | 057 | 07.4 | 000 |
| Resource Needs | 820 | 856 | 874 | 902 |
| 7g. Legal | - | | | |
| 7g-i Advocate | 82 | 85 | 83 | 98 |
| 7g-ii Guardian (private) | 41 | 45 | 47 | 51 |
| 7g-iii Guardian (public) | 10 | 14 | 14 | 16 |
| Total Unmet Resource Needs | 133 | 144 | 144 | 165 |
| Distinct Clients with Unmet | 100 | 104 | 120 | 150 |
| Resource Needs | 122 | 134 | 132 | 152 |
| 7h. Financial Security | | | | |
| 7h-i Assistance with Managing Money | 367 | 373 | 379 | 361 |
| 7h-ii Assistance with Securing Public Benefits | 223 | 227 | 221 | 216 |
| 7h-iii Representative Payee | 41 | 33 | 38 | 41 |
| Total Unmet Resource Needs | 631 | 633 | 638 | 618 |
| Distinct Clients with Unmet | | | 5.00 | 550 |
| Resource Needs | 557 | 555 | 569 | 559 |
| | | | | |
| 7i. Education | | | | |

Mary C. Mayhew, Commissioner

Report of Unmet Resource Needs

Statewide

(All CSNs)

Fiscal Year 2013 Quarter 2

(Oct, Nov, Dec 2012)

| | 2012 Q3 | 2012 Q4 | 2013 Q1 | 2013 Q2 |
|--|---------|---------|---------|---------|
| Distinct Clients with a RDS | 9,274 | 9,445 | 9,523 | 9,462 |
| 7i-i Adult Education (other than GED) | 79 | 76 | 64 | 74 |
| 7i-ii GED | 70 | 79 | 82 | 85 |
| 7i-iii Literacy Assistance | 25 | 28 | 29 | 33 |
| 7i-iv Post High School Education | 116 | 134 | 141 | 110 |
| 7i-v Tuition Reimbursement | 23 | 23 | 29 | 26 |
| Total Unmet Resource Needs | 313 | 340 | 345 | 328 |
| Distinct Clients with Unmet Resource Needs | 287 | 313 | 318 | 302 |
| 7j. Vocational / Employment | | | | |
| 7j-i Benefits Counseling Related to Employment | 34 | 32 | 49 | 45 |
| 7j-ii Club House and/or Peer Vocational Support | 16 | 21 | 27 | 25 |
| 7j-iii Competitive Employment (no supports) | 65 | 70 | 65 | 68 |
| 7j-iv Supported Employment | 38 | 42 | 42 | 37 |
| 7j-v Vocational Rehabilitation | 282 | 277 | 267 | 278 |
| Total Unmet Resource Needs | 435 | 442 | 450 | 453 |
| Distinct Clients with Unmet | 392 | 391 | 399 | 401 |
| Resource Needs 7k Living Skills | | | | |
| 7k. Living Skills 7k-i Daily Living Support Services | 177 | 206 | 207 | 217 |
| 7k-ii Day Support Services | 19 | 21 | 32 | 26 |
| 7k-iii Occupational Therapy | 8 | 11 | 10 | 13 |
| 7k-iv Skills Development Services | 74 | 66 | 70 | 56 |
| Total Unmet Resource Needs | 278 | 304 | 319 | 312 |
| Distinct Clients with Unmet | 270 | 304 | 317 | 312 |
| Resource Needs | 253 | 282 | 291 | 289 |
| 71. Transportation | _ | | | |
| 7I-i Transportation to ISP-Identified Services | 350 | 336 | 340 | 359 |
| 7-ii Transportation to Other ISP Activities | 164 | 187 | 183 | 194 |
| 7-iii After Hours Transportation | 155 | 174 | 158 | 159 |
| Total Unmet Resource Needs | 669 | 697 | 681 | 712 |
| Distinct Clients with Unmet | 400 | F02 | 402 | F01 |
| Resource Needs | 499 | 502 | 493 | 501 |
| 7m. Personal Growth/Community | | | | |
| 7m-i Avocational Activities | 19 | 23 | 25 | 20 |
| 7m. Personal Growth/Community | | | | |

Mary C. Mayhew, Commissioner

Report of Unmet Resource Needs

Statewide

(All CSNs)

Fiscal Year 2013 Quarter 2

(Oct, Nov, Dec 2012)

| | 2012 Q3 | 2012 Q4 | 2013 Q1 | 2013 Q2 |
|-----------------------------|---------|---------|---------|---------|
| Distinct Clients with a RDS | 9,274 | 9,445 | 9,523 | 9,462 |
| | | | | |
| 7m-ii Recreation Activities | 115 | 128 | 128 | 135 |
| 7m-iii Social Activities | 261 | 249 | 257 | 282 |
| 7m-iv Spiritual Activities | 42 | 41 | 53 | 59 |
| Total Unmet Resource Needs | 437 | 441 | 463 | 496 |
| Distinct Clients with Unmet | 332 | 328 | 343 | 359 |
| Resource Needs | 332 | 328 | 343 | 309 |
| Other Resources | | | | |
| Other Resources | 100 | 117 | 139 | 151 |
| Total Unmet Resource Needs | 100 | 117 | 139 | 151 |
| Distinct Clients with Unmet | 100 | 117 | 139 | 151 |
| Resource Needs | 100 | 117 | 137 | 101 |
| | | | | |
| Statewide Totals | | | | |
| Total Unmet Resource Needs | 6,594 | 6,858 | 7,035 | 7,101 |
| Distinct Clients With any | 2,510 | 2,566 | 2,590 | 2,617 |
| Unmet Resource Need | 2,310 | 2,300 | 2,390 | 2,017 |
| Distinct Clients with a RDS | 9,274 | 9,445 | 9,523 | 9,462 |

CSN 1 - Aroostook

Table 1: Distinct People and Unmet Resource Needs across four Quarters

| 2012 Q3 | | | 2012 Q4 | | | 2013 Q1 | | | 2013 Q2 | | |
|-------------------------------|--------------------|--------------------|-------------------------------|--------------------|--------------------------|-------------------------------|--------------------|--------------------------|-------------------------------|--------------------|--------------------|
| People with Unmet Needs | Distinct People | % With Unmet Needs | People with Unmet Needs | Distinct People | % With Unmet Needs | People with Unmet Needs | Distinct People | % With Unmet Needs | People with Unmet Needs | Distinct People | % With Unmet Needs |
| 100 | 348 | 28.7% | 93 | 335 | 27.8% | 99 | 345 | 28.7% | 109 | 301 | 30.2% |

Graph 1: Number of Unmet Resource Needs by Category over four Quarters

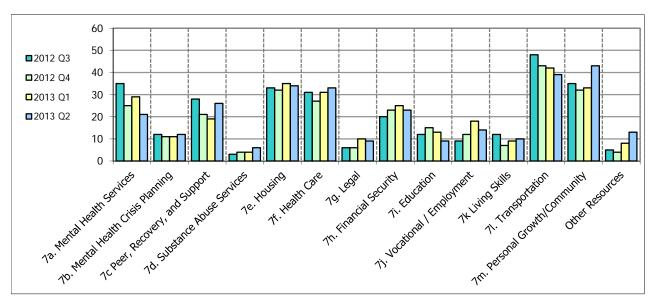


Table 2: Total Number of Unmet Resource Needs Reported

| Reported Unmet Resource Needs | 2012 Q3 | 2012 Q4 | 2013 Q1 | 2013 Q2 |
|-----------------------------------|---------|---------|---------|---------|
| 7a. Mental Health Services | 35 | 25 | 29 | 21 |
| 7b. Mental Health Crisis Planning | 12 | 11 | 11 | 12 |
| 7c Peer, Recovery, and Support | 28 | 21 | 19 | 26 |
| 7d. Substance Abuse Services | 3 | 4 | 4 | 6 |
| 7e. Housing | 33 | 32 | 35 | 34 |
| 7f. Health Care | 31 | 27 | 31 | 33 |
| 7g. Legal | 6 | 6 | 10 | 9 |
| 7h. Financial Security | 20 | 23 | 25 | 23 |
| 7i. Education | 12 | 15 | 13 | 9 |
| 7j. Vocational / Employment | 9 | 12 | 18 | 14 |
| 7k Living Skills | 12 | 7 | 9 | 10 |
| 71. Transportation | 48 | 43 | 42 | 39 |
| 7m. Personal Growth/Community | 35 | 32 | 33 | 43 |
| Other Resources | 5 | 4 | 8 | 13 |
| Total CSN 1 Unmet Needs | 289 | 262 | 287 | 292 |

CSN 1

(Aroostook)

Fiscal Year 2013 Quarter 2

(Oct, Nov, Dec 2012)

| Ta. Mental Health Services 7a.i Assertive Community Treatment (ACT) 7a-iii Dialectical Behavioral Therapy 7a-iv Family Psycho-Educational Treatment 7a-v Group Counseling 7a-vi Individual Counseling 7a-vii Inpatient Psychiatric Facility 7a-viii Intensive Case Management | 348 1 4 1 0 12 2 0 15 35 | 335 0 3 1 2 8 0 0 | 2013 Q1 345 0 3 0 1 9 1 | 0 4 0 0 4 |
|--|---|--|--|-----------------------|
| 7a-i Assertive Community Treatment (ACT) 7a-iii Dialectical Behavioral Therapy 7a-iv Family Psycho-Educational Treatment 7a-v Group Counseling 7a-vi Individual Counseling 7a-vii Inpatient Psychiatric Facility | 4 1 0 12 2 0 15 | 3 1 2 8 0 | 3 0 1 9 | 4 0 0 |
| 7a-i Assertive Community Treatment (ACT) 7a-iii Dialectical Behavioral Therapy 7a-iv Family Psycho-Educational Treatment 7a-v Group Counseling 7a-vi Individual Counseling 7a-vii Inpatient Psychiatric Facility | 4 1 0 12 2 0 15 | 3 1 2 8 0 | 3 0 1 9 | 4 0 0 |
| 7a-iv Family Psycho-Educational Treatment 7a-v Group Counseling 7a-vi Individual Counseling 7a-vii Inpatient Psychiatric Facility | 1 0 12 2 0 15 | 1 2 8 0 | 0 1 9 | 0 |
| 7a-v Group Counseling 7a-vi Individual Counseling 7a-vii Inpatient Psychiatric Facility | 0 12 2 0 15 | 2 8 0 0 | 1 9 1 | 0 |
| 7a-vi Individual Counseling 7a-vii Inpatient Psychiatric Facility | 12 2 0 15 | 8 0 0 | 9 | |
| 7a-vii Inpatient Psychiatric Facility | 2 0 15 | 0 | 1 | 4 |
| , , , | 0 15 | 0 | | |
| 7a-viii Intensive Case Management | 15 | - | n | 1 |
| | - | 11 | | 0 |
| 7a-x Psychiatric Medication Management | 25 | | 15 | 12 |
| Total Unmet Resource Needs | 33 | 25 | 29 | 21 |
| Distinct Clients with Unmet | 27 | 21 | 24 | 17 |
| Resource Needs | 21 | 21 | 24 | 17 |
| 7b. Mental Health Crisis Planning | | | | |
| 7b-i Development of Mental Health Crisis Plan | 8 | 8 | 7 | 9 |
| 7b-ii Mental Health Advance Directives | 4 | 3 | 4 | 3 |
| Total Unmet Resource Needs | 12 | 11 | 11 | 12 |
| Distinct Clients with Unmet | 10 | 10 | 9 | 11 |
| Resource Needs | 10 | 10 | ' | '' |
| 7c Peer, Recovery, and Support | | | | |
| 7c-i Peer Recovery Center | 1 | 1 | 0 | 0 |
| 7c-ii Recovery Workbook Group | 0 | 0 | 0 | 0 |
| 7c-iii Social Club | 21 | 17 | 13 | 18 |
| 7c-iv Peer-Run Trauma Recovery Group | 1 | 0 | 0 | 2 |
| 7c-v Wellness Recovery and Action Planning | 2 | 1 | 2 | 1 |
| 7c-vi Family Support | 3 | 2 | 4 | 5 |
| Total Unmet Resource Needs | 28 | 21 | 19 | 26 |
| Distinct Clients with Unmet | 24 | 20 | 18 | 23 |
| Resource Needs | 24 | 20 | 10 | 25 |
| 7d Substance Abuse Services | | | | |
| 7d-i Outpatient Substance Abuse Services | 3 | 3 | 3 | 5 |
| 7d-ii Residential Treatment Substance Abuse Services | 0 | 1 | 1 | 1 |
| Total Unmet Resource Needs | 3 | 4 | 4 | 6 |
| Distinct Clients with Unmet | 3 | 4 | 4 | 6 |
| Resource Needs | 3 | 4 | 4 | Ь |

7e. Housing

Mary C. Mayhew, Commissioner

Report of Unmet Resource Needs

CSN 1

(Aroostook)

Fiscal Year 2013 Quarter 2

(Oct, Nov, Dec 2012)

| | 2012 Q3 | 2012 Q4 | 2013 Q1 | 2013 Q2 |
|---|----------|---------|---------|---------|
| Distinct Clients with a RDS | 348 | 335 | 345 | 361 |
| 7e-i Supported Apartment | 8 | 7 | 8 | 6 |
| 7e-ii Community Residential Facility | 0 | 1 | 0 | 0 |
| 7e-iii Residential Treatment Facility (group home) | 3 | 2 | 4 | 3 |
| 7e-iv Assisted Living Facility | 3 | 1 | 2 | 2 |
| 7e-v Nursing Home | 0 | 0 | 0 | 0 |
| 7e-vi Residential Crisis Unit | 0 | 0 | 0 | 0 |
| 7e-vii Rent Subsidy (Section 8, BRAP, Shelter Plus) | 19 | 21 | 21 | 23 |
| Total Unmet Resource Needs | 33 | 32 | 35 | 34 |
| Distinct Clients with Unmet | 26 | 26 | 29 | 32 |
| Resource Needs | 20 | 20 | 29 | 32 |
| 7f. Health Care | | | | |
| 7f-i Dental Services | 15 | 13 | 9 | 8 |
| 7f-ii Eye Care Services | 3 | 1 | 4 | 7 |
| 7f-iii Hearing Services | 1 | 0 | 3 | 2 |
| 7f-iv Physical Therapy | 1 | 2 | 2 | 1 |
| 7f-v Physician/Medical Services | 11 | 11 | 13 | 15 |
| Total Unmet Resource Needs | 31 | 27 | 31 | 33 |
| Distinct Clients with Unmet | 27 | 23 | 26 | 29 |
| Resource Needs | 21 | 23 | 20 | 27 |
| 7g. Legal | | | | |
| 7g-i Advocate | 5 | 6 | 8 | 8 |
| 7g-ii Guardian (private) | 1 | 0 | 1 | 0 |
| 7g-iii Guardian (public) | 0 | 0 | 1 | 1 |
| Total Unmet Resource Needs | 6 | 6 | 10 | 9 |
| Distinct Clients with Unmet | 6 | 6 | 10 | 8 |
| Resource Needs | <u> </u> | Ū | 10 | Ū |
| 7h. Financial Security | | | | |
| 7h-i Assistance with Managing Money | 10 | 11 | 15 | 13 |
| 7h-ii Assistance with Securing Public Benefits | 10 | 12 | 10 | 10 |
| 7h-iii Representative Payee | 0 | 0 | 0 | 0 |
| Total Unmet Resource Needs | 20 | 23 | 25 | 23 |
| Distinct Clients with Unmet | 18 | 19 | 22 | 22 |
| Resource Needs | 10 | 17 | | |
| | | | | |
| 7i. Education | | | | |

CSN 1

(Aroostook)

Fiscal Year 2013 Quarter 2

(Oct, Nov, Dec 2012)

| | 2012 Q3 | 2012 Q4 | 2013 Q1 | 2013 Q2 |
|---|---------|---------|---------|---------|
| Distinct Clients with a RDS | 348 | 335 | 345 | 361 |
| 7i-i Adult Education (other than GED) | 5 | 5 | 2 | 1 |
| 7i-ii GED | 4 | 4 | 5 | 5 |
| 7i-iii Literacy Assistance | 0 | 1 | 2 | 2 |
| 7i-iv Post High School Education | 2 | 4 | 3 | 1 |
| 7i-v Tuition Reimbursement | 1 | 1 | 1 | 0 |
| Total Unmet Resource Needs | 12 | 15 | 13 | 9 |
| Distinct Clients with Unmet | 10 | 1.4 | 10 | 0 |
| Resource Needs | 12 | 14 | 13 | 9 |
| 7j. Vocational / Employment | | | | |
| 7j-i Benefits Counseling Related to Employment | 0 | 0 | 4 | 1 |
| 7j-ii Club House and/or Peer Vocational Support | 1 | 0 | 1 | 1 |
| 7j-iii Competitive Employment (no supports) | 1 | 1 | 0 | 1 |
| 7j-iv Supported Employment | 2 | 4 | 5 | 3 |
| 7j-v Vocational Rehabilitation | 5 | 7 | 8 | 8 |
| Total Unmet Resource Needs | 9 | 12 | 18 | 14 |
| Distinct Clients with Unmet | 9 | 11 | 15 | 12 |
| Resource Needs | 9 | 11 | 15 | 12 |
| 7k. Living Skills | | | | |
| 7k-i Daily Living Support Services | 5 | 2 | 4 | 5 |
| 7k-ii Day Support Services | 0 | 1 | 2 | 1 |
| 7k-iii Occupational Therapy | 0 | 0 | 0 | 0 |
| 7k-iv Skills Development Services | 7 | 4 | 3 | 4 |
| Total Unmet Resource Needs | 12 | 7 | 9 | 10 |
| Distinct Clients with Unmet | 9 | 6 | 9 | 9 |
| Resource Needs | 7 | U | 7 | 7 |
| 71. Transportation | | | | |
| 7I-i Transportation to ISP-Identified Services | 25 | 20 | 20 | 18 |
| 7-ii Transportation to Other ISP Activities | 8 | 8 | 7 | 7 |
| 7-iii After Hours Transportation | 15 | 15 | 15 | 14 |
| Total Unmet Resource Needs | 48 | 43 | 42 | 39 |
| Distinct Clients with Unmet | 38 | 31 | 33 | 28 |
| Resource Needs | 30 | 31 | 33 | 20 |
| 7m. Personal Growth/Community | | | | |
| 7m-i Avocational Activities | 0 | 1 | 2 | 0 |
| 7m. Personal Growth/Community | | | | |

Mary C. Mayhew, Commissioner

Report of Unmet Resource Needs

CSN 1

(Aroostook)

Fiscal Year 2013 Quarter 2

(Oct, Nov, Dec 2012)

| | 2012 Q3 | 2012 Q4 | 2013 Q1 | 2013 Q2 |
|-----------------------------|---------|---------|---------|---------|
| Distinct Clients with a RDS | 348 | 335 | 345 | 361 |
| | | | | |
| 7m-ii Recreation Activities | 7 | 10 | 8 | 13 |
| 7m-iii Social Activities | 26 | 20 | 20 | 26 |
| 7m-iv Spiritual Activities | 2 | 1 | 3 | 4 |
| Total Unmet Resource Needs | 35 | 32 | 33 | 43 |
| Distinct Clients with Unmet | 29 | 25 | 25 | 32 |
| Resource Needs | 29 | 20 | 20 | 32 |
| Other Resources | | | | |
| Other Resources | 5 | 4 | 8 | 13 |
| Total Unmet Resource Needs | 5 | 4 | 8 | 13 |
| Distinct Clients with Unmet | 5 | 4 | 8 | 13 |
| Resource Needs | 3 | 4 | 0 | 13 |
| | | | | |
| CSN 1 Totals | | | | |
| Total Unmet Resource Needs | 289 | 262 | 287 | 292 |
| Distinct Clients With any | 100 | 93 | 99 | 109 |
| Unmet Resource Need | 100 | 73 | 77 | 107 |
| Distinct Clients with a RDS | 348 | 335 | 345 | 361 |

Statewide Report of Unmet Resource Needs for Fiscal Year 2013 Q2

CSN 2 - Hancock, Washington, Penobscot, Piscataquis

Table 1: Distinct People and Unmet Resource Needs across four Quarters

| | 2 | 2012 Q3 | | 2 | 2012 Q4 | | 2013 Q1 | | 2013 Q2 | | | |
|---|-----------------------------|--------------------|--------------------|-------------------------------|--------------------|--------------------|-------------------------------|--------------------|--------------------|-------------------------------|--------------------|--------------------|
| ι | ople with Unmet Needs | Distinct People | % With Unmet Needs | People with Unmet Needs | Distinct People | % With Unmet Needs | People with Unmet Needs | Distinct People | % With Unmet Needs | People with Unmet Needs | Distinct People | % With Unmet Needs |
| | 400 | 1,770 | 20.3% | 490 | 1,792 | 21.3% | 480 | 1,759 | 21.3% | 450 | 1,005 | 27.4% |

Graph 1: Number of Unmet Resource Needs by Category over four Quarters

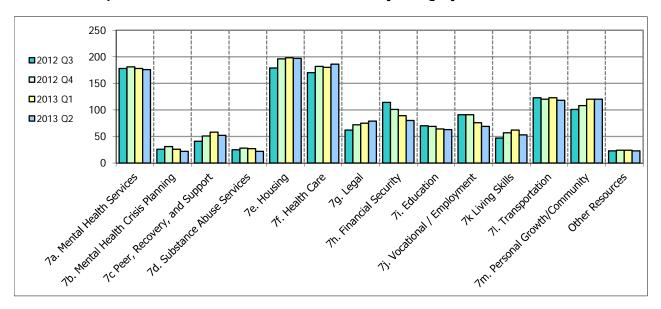


Table 2: Total Number of Unmet Resource Needs Reported

| Reported Unmet Resource Needs | 2012 Q3 | 2012 Q4 | 2013 Q1 | 2013 Q2 |
|-----------------------------------|---------|---------|---------|---------|
| 7a. Mental Health Services | 178 | 181 | 178 | 176 |
| 7b. Mental Health Crisis Planning | 26 | 31 | 26 | 22 |
| 7c Peer, Recovery, and Support | 41 | 51 | 58 | 52 |
| 7d. Substance Abuse Services | 25 | 28 | 27 | 22 |
| 7e. Housing | 179 | 196 | 198 | 197 |
| 7f. Health Care | 170 | 182 | 180 | 186 |
| 7g. Legal | 62 | 72 | 75 | 79 |
| 7h. Financial Security | 114 | 101 | 89 | 80 |
| 7i. Education | 70 | 69 | 64 | 63 |
| 7j. Vocational / Employment | 91 | 91 | 76 | 69 |
| 7k Living Skills | 47 | 57 | 62 | 53 |
| 71. Transportation | 123 | 120 | 123 | 118 |
| 7m. Personal Growth/Community | 101 | 108 | 120 | 120 |
| Other Resources | 23 | 24 | 24 | 23 |
| Total CSN 2 Unmet Needs | 1,250 | 1,311 | 1,300 | 1,260 |

CSN₂

(Hancock, Washington, Penobscot, Piscataquis)

Fiscal Year 2013 Quarter 2

(Oct, Nov, Dec 2012)

| | 2012 Q3 | 2012 Q4 | 2013 Q1 | 2013 Q2 |
|---|---------|---------|---------|---------|
| Distinct Clients with a RDS | 1,770 | 1,792 | 1,759 | 1,665 |
| 7a Mantal Haalth Saniaas | | | | |
| 7a. Mental Health Services 7a-i Assertive Community Treatment (ACT) | 1 | 2 | 2 | 2 |
| 7a-iii Dialectical Behavioral Therapy | 3 | 3 | 3 | 2 |
| 7a-iv Family Psycho-Educational Treatment | 2 | 3 | 2 | 4 |
| 7a-v Group Counseling | 7 | 7 | 8 | 9 |
| 7a-vi Individual Counseling | 83 | 84 | 88 | 86 |
| 7a-vii Inpatient Psychiatric Facility | 0 | 0 | 0 | 0 |
| 7a-viii Intensive Case Management | 1 | 2 | 1 | 1 |
| 7a-x Psychiatric Medication Management | 81 | 80 | 74 | 72 |
| Total Unmet Resource Needs | 178 | 181 | 178 | 176 |
| Distinct Clients with Unmet | | | | |
| Resource Needs | 139 | 136 | 136 | 134 |
| 7b. Mental Health Crisis Planning | | | | |
| 7b-i Development of Mental Health Crisis Plan | 22 | 27 | 24 | 20 |
| 7b-ii Mental Health Advance Directives | 4 | 4 | 2 | 2 |
| Total Unmet Resource Needs | 26 | 31 | 26 | 22 |
| Distinct Clients with Unmet | 0.5 | 00 | 0.4 | 0.1 |
| Resource Needs | 25 | 29 | 26 | 21 |
| 7c Peer, Recovery, and Support | | | | |
| 7c-i Peer Recovery Center | 4 | 9 | 6 | 6 |
| 7c-ii Recovery Workbook Group | 0 | 0 | 0 | 1 |
| 7c-iii Social Club | 15 | 17 | 22 | 15 |
| 7c-iv Peer-Run Trauma Recovery Group | 6 | 9 | 8 | 10 |
| 7c-v Wellness Recovery and Action Planning | 3 | 7 | 8 | 7 |
| 7c-vi Family Support | 13 | 9 | 14 | 13 |
| Total Unmet Resource Needs | 41 | 51 | 58 | 52 |
| Distinct Clients with Unmet | 33 | 39 | 44 | 37 |
| Resource Needs | 33 | 37 | 44 | 37 |
| 7d Substance Abuse Services | | | | |
| 7d-i Outpatient Substance Abuse Services | 22 | 25 | 25 | 19 |
| 7d-ii Residential Treatment Substance Abuse Services | 3 | 3 | 2 | 3 |
| Total Unmet Resource Needs | 25 | 28 | 27 | 22 |
| Distinct Clients with Unmet | 24 | 27 | 26 | 20 |
| Resource Needs | 24 | - 21 | 20 | 20 |

7e. Housing

Mary C. Mayhew, Commissioner

Report of Unmet Resource Needs

CSN₂

(Hancock, Washington, Penobscot, Piscataquis)

Fiscal Year 2013 Quarter 2

(Oct, Nov, Dec 2012)

| | 2012 02 | 2012 04 | 2013 Q1 | 2012 02 |
|---|---------|---------|---------|---------|
| Distinct Clients with a RDS | 1,770 | 1,792 | 1,759 | 1,665 |
| Distilict Clients with a RD3 | 1,770 | 1,772 | 1,707 | 1,000 |
| 7e-i Supported Apartment | 17 | 17 | 22 | 23 |
| 7e-ii Community Residential Facility | 5 | 8 | 6 | 4 |
| 7e-iii Residential Treatment Facility (group home) | 2 | 1 | 1 | 1 |
| 7e-iv Assisted Living Facility | 5 | 6 | 6 | 9 |
| 7e-v Nursing Home | 0 | 1 | 1 | 0 |
| 7e-vi Residential Crisis Unit | 0 | 0 | 0 | 0 |
| 7e-vii Rent Subsidy (Section 8, BRAP, Shelter Plus) | 150 | 163 | 162 | 160 |
| Total Unmet Resource Needs | 179 | 196 | 198 | 197 |
| Distinct Clients with Unmet | 144 | 104 | 100 | 104 |
| Resource Needs | 166 | 184 | 182 | 184 |
| 7f. Health Care | | | | |
| 7f-i Dental Services | 72 | 78 | 77 | 88 |
| 7f-ii Eye Care Services | 51 | 52 | 54 | 45 |
| 7f-iii Hearing Services | 7 | 8 | 5 | 4 |
| 7f-iv Physical Therapy | 5 | 5 | 7 | 7 |
| 7f-v Physician/Medical Services | 35 | 39 | 37 | 42 |
| Total Unmet Resource Needs | 170 | 182 | 180 | 186 |
| Distinct Clients with Unmet | 125 | 136 | 124 | 133 |
| Resource Needs | 123 | 130 | 124 | 133 |
| 7g. Legal | | | | |
| 7g-i Advocate | 25 | 30 | 32 | 31 |
| 7g-ii Guardian (private) | 33 | 38 | 39 | 44 |
| 7g-iii Guardian (public) | 4 | 4 | 4 | 4 |
| Total Unmet Resource Needs | 62 | 72 | 75 | 79 |
| Distinct Clients with Unmet | 52 | 63 | 64 | 70 |
| Resource Needs | 32 | 03 | 04 | 70 |
| 7h. Financial Security | | | | |
| 7h-i Assistance with Managing Money | 65 | 58 | 55 | 47 |
| 7h-ii Assistance with Securing Public Benefits | 45 | 39 | 31 | 33 |
| 7h-iii Representative Payee | 4 | 4 | 3 | 0 |
| Total Unmet Resource Needs | 114 | 101 | 89 | 80 |
| Distinct Clients with Unmet | 98 | 88 | 84 | 75 |
| Resource Needs | 70 | 00 | 04 | /3 |
| | | | | |
| 7i. Education | | | | |

CSN 2

(Hancock, Washington, Penobscot, Piscataquis)

Fiscal Year 2013 Quarter 2

(Oct, Nov, Dec 2012)

| | 2012 03 | 2012 Q4 | 2013 01 | 2013 02 |
|---|---------|---------|---------|---------|
| Distinct Clients with a RDS | 1,770 | 1,792 | 1,759 | 1,665 |
| | | | ' | |
| 7i-i Adult Education (other than GED) | 10 | 9 | 10 | 9 |
| 7i-ii GED | 14 | 13 | 10 | 7 |
| 7i-iii Literacy Assistance | 4 | 3 | 4 | 5 |
| 7i-iv Post High School Education | 32 | 35 | 33 | 30 |
| 7i-v Tuition Reimbursement | 10 | 9 | 7 | 12 |
| Total Unmet Resource Needs | 70 | 69 | 64 | 63 |
| Distinct Clients with Unmet | 64 | 60 | 60 | 55 |
| Resource Needs | 04 | 00 | 00 | 55 |
| 7j. Vocational / Employment | | | | |
| 7j-i Benefits Counseling Related to Employment | 11 | 10 | 10 | 8 |
| 7j-ii Club House and/or Peer Vocational Support | 0 | 2 | 3 | 2 |
| 7j-iii Competitive Employment (no supports) | 22 | 20 | 17 | 17 |
| 7j-iv Supported Employment | 7 | 10 | 7 | 7 |
| 7j-v Vocational Rehabilitation | 51 | 49 | 39 | 35 |
| Total Unmet Resource Needs | 91 | 91 | 76 | 69 |
| Distinct Clients with Unmet | 76 | 72 | 66 | 59 |
| Resource Needs | 70 | 12 | 00 | J7 |
| 7k. Living Skills | | | | |
| 7k-i Daily Living Support Services | 32 | 44 | 43 | 36 |
| 7k-ii Day Support Services | 1 | 2 | 5 | 2 |
| 7k-iii Occupational Therapy | 0 | 1 | 2 | 2 |
| 7k-iv Skills Development Services | 14 | 10 | 12 | 13 |
| Total Unmet Resource Needs | 47 | 57 | 62 | 53 |
| Distinct Clients with Unmet | 44 | 51 | 52 | 45 |
| Resource Needs | 11 | 31 | 32 | 10 |
| 71. Transportation | | | | |
| 7I-i Transportation to ISP-Identified Services | 60 | 57 | 65 | 58 |
| 7-ii Transportation to Other ISP Activities | 26 | 23 | 21 | 21 |
| 7-iii After Hours Transportation | 37 | 40 | 37 | 39 |
| Total Unmet Resource Needs | 123 | 120 | 123 | 118 |
| Distinct Clients with Unmet | 95 | 96 | 96 | 91 |
| Resource Needs | /3 | 70 | 70 | /1 |
| 7m. Personal Growth/Community | | | | |
| 7m-i Avocational Activities | 3 | 4 | 7 | 7 |
| 7m. Personal Growth/Community | | | | |

Mary C. Mayhew, Commissioner

Report of Unmet Resource Needs

CSN₂

ncock, Washington, Penobscot, Piscataquis)

Fiscal Year 2013 Quarter 2

(Oct, Nov, Dec 2012)

| | 2012 Q3 | 2012 Q4 | 2013 Q1 | 2013 Q2 |
|-----------------------------|---------|---------|---------|---------|
| Distinct Clients with a RDS | 1,770 | 1,792 | 1,759 | 1,665 |
| | | | | |
| 7m-ii Recreation Activities | 35 | 35 | 39 | 41 |
| 7m-iii Social Activities | 58 | 63 | 67 | 65 |
| 7m-iv Spiritual Activities | 5 | 6 | 7 | 7 |
| Total Unmet Resource Needs | 101 | 108 | 120 | 120 |
| Distinct Clients with Unmet | 75 | 77 | 84 | 80 |
| Resource Needs | 75 | 11 | 04 | 00 |
| Other Resources | | | | |
| Other Resources | 23 | 24 | 24 | 23 |
| Total Unmet Resource Needs | 23 | 24 | 24 | 23 |
| Distinct Clients with Unmet | 23 | 24 | 24 | 23 |
| Resource Needs | 20 | | | 20 |
| | | | | |
| CSN 2 Totals | | | | |
| Total Unmet Resource Needs | 1,250 | 1,311 | 1,300 | 1,260 |
| Distinct Clients With any | 466 | 490 | 480 | 456 |
| Unmet Resource Need | 400 | 470 | 400 | 430 |
| Distinct Clients with a RDS | 1,770 | 1,792 | 1,759 | 1,665 |

CSN 3 - Kennebec and Somerset

Table 1: Distinct People and Unmet Resource Needs across four Quarters

| 2 | 2012 Q3 | | 2012 Q4 | | 012 Q4 | | 2013 Q1 | | 2013 Q2 | | |
|-------------------------------|--------------------|--------------------------|-------------------------------|--------------------|--------------------------|-------------------------------|--------------------|--------------------------|-------------------------------|--------------------|--------------------|
| People with Unmet Needs | Distinct People | % With Unmet Needs | People with Unmet Needs | Distinct People | % With Unmet Needs | People with Unmet Needs | Distinct People | % With Unmet Needs | People with Unmet Needs | Distinct People | % With Unmet Needs |
| 331 | 1,876 | 17.6% | 320 | 1,967 | 10.0% | 323 | 1,957 | 10.5% | 355 | 1,950 | 18.2% |

Graph 1: Number of Unmet Resource Needs by Category over four Quarters

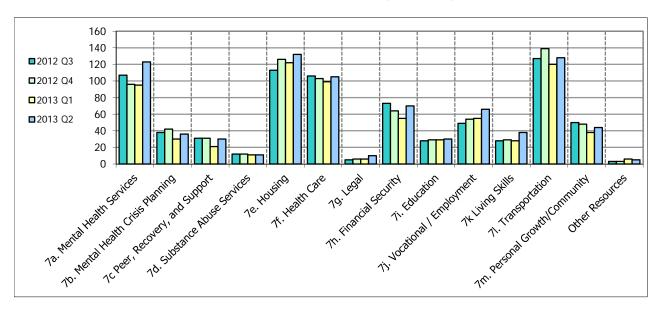


Table 2: Total Number of Unmet Resource Needs Reported

| Reported Unmet Resource Needs | 2012 Q3 | 2012 Q4 | 2013 Q1 | 2013 Q2 |
|-----------------------------------|---------|---------|---------|---------|
| 7a. Mental Health Services | 107 | 96 | 95 | 123 |
| 7b. Mental Health Crisis Planning | 38 | 42 | 30 | 36 |
| 7c Peer, Recovery, and Support | 31 | 31 | 21 | 30 |
| 7d. Substance Abuse Services | 12 | 12 | 11 | 11 |
| 7e. Housing | 113 | 126 | 122 | 132 |
| 7f. Health Care | 106 | 103 | 99 | 105 |
| 7g. Legal | 5 | 6 | 6 | 10 |
| 7h. Financial Security | 73 | 64 | 55 | 70 |
| 7i. Education | 28 | 29 | 29 | 30 |
| 7j. Vocational / Employment | 49 | 54 | 55 | 66 |
| 7k Living Skills | 28 | 29 | 28 | 38 |
| 71. Transportation | 127 | 139 | 120 | 128 |
| 7m. Personal Growth/Community | 50 | 48 | 38 | 44 |
| Other Resources | 3 | 3 | 6 | 5 |
| Total CSN 3 Unmet Needs | 770 | 782 | 715 | 828 |

CSN₃

(Kennebec, Somerset)

Fiscal Year 2013 Quarter 2

(Oct, Nov, Dec 2012)

| | 2012 Q3 | 2012 Q4 | 2013 Q1 | 2013 Q2 |
|--|---------|---------|---------|---------|
| Distinct Clients with a RDS | 1,876 | 1,967 | 1,957 | 1,950 |
| 7a. Mental Health Services | | | | |
| 7a-i Assertive Community Treatment (ACT) | 2 | 4 | 3 | 5 |
| 7a-iii Dialectical Behavioral Therapy | 2 | 0 | 0 | 0 |
| 7a-iv Family Psycho-Educational Treatment | 1 | 2 | 2 | 1 |
| 7a-v Group Counseling | 1 | 4 | 3 | 3 |
| 7a-vi Individual Counseling | 40 | 39 | 37 | 49 |
| 7a-vii Inpatient Psychiatric Facility | 0 | 0 | 1 | 1 |
| 7a-viii Intensive Case Management | 2 | 1 | 1 | 0 |
| 7a-x Psychiatric Medication Management | 59 | 46 | 48 | 64 |
| Total Unmet Resource Needs | 107 | 96 | 95 | 123 |
| Distinct Clients with Unmet | 90 | 76 | 70 | 02 |
| Resource Needs | 90 | /6 | 72 | 93 |
| 7b. Mental Health Crisis Planning | | | | |
| 7b-i Development of Mental Health Crisis Plan | 26 | 29 | 23 | 26 |
| 7b-ii Mental Health Advance Directives | 12 | 13 | 7 | 10 |
| Total Unmet Resource Needs | 38 | 42 | 30 | 36 |
| Distinct Clients with Unmet | 29 | 34 | 26 | 29 |
| Resource Needs | 27 | 34 | 20 | 27 |
| 7c Peer, Recovery, and Support | | | | |
| 7c-i Peer Recovery Center | 1 | 1 | 0 | 3 |
| 7c-ii Recovery Workbook Group | 0 | 0 | 0 | 1 |
| 7c-iii Social Club | 12 | 13 | 7 | 12 |
| 7c-iv Peer-Run Trauma Recovery Group | 3 | 4 | 3 | 0 |
| 7c-v Wellness Recovery and Action Planning | 0 | 0 | 0 | 1 |
| 7c-vi Family Support | 15 | 13 | 11 | 13 |
| Total Unmet Resource Needs | 31 | 31 | 21 | 30 |
| Distinct Clients with Unmet | 29 | 20 | 20 | 20 |
| Resource Needs | 29 | 30 | 20 | 28 |
| 7d Substance Abuse Services | | | | |
| 7d-i Outpatient Substance Abuse Services | 9 | 8 | 7 | 9 |
| 7d-ii Residential Treatment Substance Abuse Services | 3 | 4 | 4 | 2 |
| Total Unmet Resource Needs | 12 | 12 | 11 | 11 |
| Distinct Clients with Unmet | 12 | 12 | 11 | 11 |
| Resource Needs | 12 | 12 | 11 | |

7e. Housing

CSN₃

(Kennebec, Somerset)

Fiscal Year 2013 Quarter 2

(Oct, Nov, Dec 2012)

| | 2012 Q3 | 2012 Q4 | 2013 Q1 | 2013 Q2 |
|---|---------|---------|---------|---------|
| Distinct Clients with a RDS | 1,876 | 1,967 | 1,957 | 1,950 |
| 7e-i Supported Apartment | 3 | 4 | 7 | 9 |
| 7e-ii Community Residential Facility | 6 | 7 | 6 | 4 |
| 7e-iii Residential Treatment Facility (group home) | 0 | 0 | 1 | 2 |
| 7e-iv Assisted Living Facility | 3 | 6 | 4 | 3 |
| 7e-v Nursing Home | 0 | 0 | 0 | 0 |
| 7e-vi Residential Crisis Unit | 0 | 0 | 0 | 0 |
| 7e-vii Rent Subsidy (Section 8, BRAP, Shelter Plus) | 101 | 109 | 104 | 114 |
| Total Unmet Resource Needs | 113 | 126 | 122 | 132 |
| Distinct Clients with Unmet | 109 | 121 | 113 | 123 |
| Resource Needs | | | | |
| 7f. Health Care | | l =- | l = - | |
| 7f-i Dental Services | 50 | 51 | 51 | 53 |
| 7f-ii Eye Care Services | 20 | 14 | 13 | 19 |
| 7f-iii Hearing Services | 9 | 10 | 10 | 7 |
| 7f-iv Physical Therapy | 2 | 2 | 1 | 1 |
| 7f-v Physician/Medical Services | 25 | 26 | 24 | 25 |
| Total Unmet Resource Needs | 106 | 103 | 99 | 105 |
| Distinct Clients with Unmet | 81 | 84 | 85 | 88 |
| Resource Needs | | | | |
| 7g. Legal | | | | _ |
| 7g-i Advocate | 3 | 4 | 3 | 5 |
| 7g-ii Guardian (private) | 0 | 0 | 1 | 2 |
| 7g-iii Guardian (public) | 2 | 2 | 2 | 3 |
| Total Unmet Resource Needs | 5 | 6 | 6 | 10 |
| Distinct Clients with Unmet | 5 | 6 | 6 | 8 |
| Resource Needs | | | | |
| 7h. Financial Security | | | ı | |
| 7h-i Assistance with Managing Money | 43 | 35 | 31 | 39 |
| 7h-ii Assistance with Securing Public Benefits | 27 | 25 | 21 | 28 |
| 7h-iii Representative Payee | 3 | 4 | 3 | 3 |
| Total Unmet Resource Needs | 73 | 64 | 55 | 70 |
| Distinct Clients with Unmet | 65 | 55 | 49 | 64 |
| Resource Needs | | | | |
| 7i. Education | | | | |
| / i. Euucation | | | | |

CSN 3

(Kennebec, Somerset)

Fiscal Year 2013 Quarter 2

(Oct, Nov, Dec 2012)

| | 2012 Q3 | 2012 Q4 | 2013 Q1 | 2013 Q2 |
|---|---------|---------|---------|---------|
| Distinct Clients with a RDS | 1,876 | 1,967 | 1,957 | 1,950 |
| 7i-i Adult Education (other than GED) | 4 | 4 | 4 | 4 |
| 7i-ii GED | 11 | 11 | 10 | 12 |
| 7i-iii Literacy Assistance | 5 | 6 | 6 | 5 |
| 7i-iv Post High School Education | 4 | 6 | 7 | 7 |
| 7i-v Tuition Reimbursement | 4 | 2 | 2 | 2 |
| Total Unmet Resource Needs | 28 | 29 | 29 | 30 |
| Distinct Clients with Unmet | 26 | 27 | 27 | 27 |
| Resource Needs | 20 | 27 | 21 | 27 |
| 7j. Vocational / Employment | | | | |
| 7j-i Benefits Counseling Related to Employment | 3 | 3 | 4 | 7 |
| 7j-ii Club House and/or Peer Vocational Support | 7 | 9 | 8 | 8 |
| 7j-iii Competitive Employment (no supports) | 5 | 6 | 5 | 4 |
| 7j-iv Supported Employment | 2 | 3 | 2 | 5 |
| 7j-v Vocational Rehabilitation | 32 | 33 | 36 | 42 |
| Total Unmet Resource Needs | 49 | 54 | 55 | 66 |
| Distinct Clients with Unmet | 44 | 47 | 49 | 56 |
| Resource Needs | 44 | 47 | 47 | 50 |
| 7k. Living Skills | | | | |
| 7k-i Daily Living Support Services | 19 | 20 | 23 | 30 |
| 7k-ii Day Support Services | 0 | 0 | 0 | 1 |
| 7k-iii Occupational Therapy | 0 | 0 | 0 | 0 |
| 7k-iv Skills Development Services | 9 | 9 | 5 | 7 |
| Total Unmet Resource Needs | 28 | 29 | 28 | 38 |
| Distinct Clients with Unmet | 26 | 28 | 28 | 37 |
| Resource Needs | 20 | 20 | 20 | 37 |
| 71. Transportation | | | | |
| 7I-i Transportation to ISP-Identified Services | 82 | 78 | 70 | 85 |
| 7-ii Transportation to Other ISP Activities | 26 | 36 | 31 | 28 |
| 7-iii After Hours Transportation | 19 | 25 | 19 | 15 |
| Total Unmet Resource Needs | 127 | 139 | 120 | 128 |
| Distinct Clients with Unmet | 102 | 99 | 86 | 98 |
| Resource Needs | 102 | 77 | 00 | 70 |
| 7m. Personal Growth/Community | | | | |
| 7m-i Avocational Activities | 0 | 1 | 0 | 1 |
| 7m. Personal Growth/Community | | | | |

Mary C. Mayhew, Commissioner

Report of Unmet Resource Needs

CSN₃

(Kennebec, Somerset)

Fiscal Year 2013 Quarter 2

(Oct, Nov, Dec 2012)

| | 2012 Q3 | 2012 Q4 | 2013 Q1 | 2013 Q2 |
|-----------------------------|---------|---------|---------|---------|
| Distinct Clients with a RDS | 1,876 | 1,967 | 1,957 | 1,950 |
| | | | | |
| 7m-ii Recreation Activities | 11 | 12 | 9 | 8 |
| 7m-iii Social Activities | 36 | 32 | 26 | 33 |
| 7m-iv Spiritual Activities | 3 | 3 | 3 | 2 |
| Total Unmet Resource Needs | 50 | 48 | 38 | 44 |
| Distinct Clients with Unmet | 40 | 38 | 30 | 37 |
| Resource Needs | 40 | 30 | 30 | 37 |
| Other Resources | | | | |
| Other Resources | 3 | 3 | 6 | 5 |
| Total Unmet Resource Needs | 3 | 3 | 6 | 5 |
| Distinct Clients with Unmet | 3 | 3 | 6 | 5 |
| Resource Needs | ر ا | J | 0 | 5 |
| | | | | |
| CSN 3 Totals | | | | |
| Total Unmet Resource Needs | 770 | 782 | 715 | 828 |
| Distinct Clients With any | 331 | 326 | 323 | 355 |
| Unmet Resource Need | 331 | 320 | 323 | 300 |
| Distinct Clients with a RDS | 1,876 | 1,967 | 1,957 | 1,950 |

Statewide Report of Unmet Resource Needs for Fiscal Year 2013 Q2

CSN 4 - Knox, Lincoln, Sagadahoc, Waldo

Table 1: Distinct People and Unmet Resource Needs across four Quarters

| | 2012 Q3 | | 2 | 2012 Q4 | | 2013 Q1 | | | 2013 Q2 | | |
|-------------------------------|--------------------|--------------------------|-------------------------------|--------------------|--------------------------|-------------------------------|--------------------|--------------------------|-------------------------------|--------------------|--------------------------|
| People with Unmet Needs | Distinct People | % With Unmet Needs |
| 228 | 757 | 30.1% | 220 | 775 | 28.4% | 233 | 817 | 28.5% | 237 | 805 | 29.4% |

Graph 1: Number of Unmet Resource Needs by Category over four Quarters

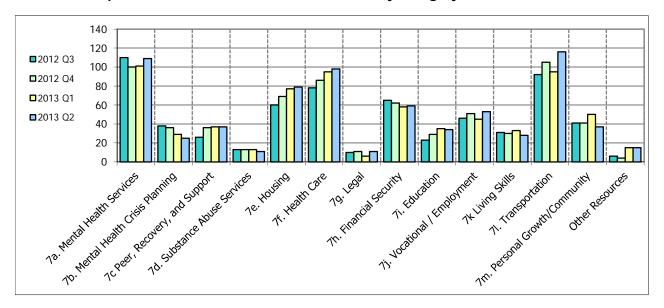


Table 2: Total Number of Unmet Resource Needs Reported

| Reported Unmet Resource Needs | 2012 Q3 | 2012 Q4 | 2013 Q1 | 2013 Q2 |
|-----------------------------------|---------|---------|---------|---------|
| 7a. Mental Health Services | 110 | 100 | 101 | 109 |
| 7b. Mental Health Crisis Planning | 38 | 36 | 29 | 25 |
| 7c Peer, Recovery, and Support | 26 | 36 | 37 | 37 |
| 7d. Substance Abuse Services | 13 | 13 | 13 | 11 |
| 7e. Housing | 60 | 69 | 77 | 79 |
| 7f. Health Care | 78 | 86 | 95 | 98 |
| 7g. Legal | 10 | 11 | 6 | 11 |
| 7h. Financial Security | 65 | 62 | 58 | 59 |
| 7i. Education | 23 | 29 | 35 | 34 |
| 7j. Vocational / Employment | 46 | 51 | 45 | 53 |
| 7k Living Skills | 31 | 30 | 33 | 28 |
| 71. Transportation | 92 | 105 | 95 | 116 |
| 7m. Personal Growth/Community | 41 | 41 | 50 | 37 |
| Other Resources | 6 | 4 | 15 | 15 |
| Total CSN 4 Unmet Needs | 639 | 673 | 689 | 712 |

Paul R. LePage, Governor Mary C. Mayhew, Commissioner

Report of Unmet Resource Needs

CSN 4

(Knox, Lincoln, Sagadahoc, Waldo)

Fiscal Year 2013 Quarter 2

(Oct, Nov, Dec 2012)

| | 2012 Q3 | 2012 Q4 | 2013 Q1 | 2013 Q2 |
|--|---------|---------|---------|---------|
| Distinct Clients with a RDS | 757 | 775 | 817 | 805 |
| 7a. Mental Health Services | | | | |
| 7a-i Assertive Community Treatment (ACT) | 2 | 2 | 4 | 4 |
| 7a-iii Dialectical Behavioral Therapy | 1 | 2 | 1 | 2 |
| 7a-iv Family Psycho-Educational Treatment | 1 | 1 | 0 | 0 |
| 7a-v Group Counseling | 1 | 1 | 3 | 2 |
| 7a-vi Individual Counseling | 45 | 39 | 44 | 50 |
| 7a-vii Inpatient Psychiatric Facility | 0 | 0 | 0 | 0 |
| 7a-viii Intensive Case Management | 1 | 0 | 1 | 0 |
| 7a-x Psychiatric Medication Management | 59 | 55 | 48 | 51 |
| Total Unmet Resource Needs | 110 | 100 | 101 | 109 |
| Distinct Clients with Unmet | 01 | 77 | 70 | 70 |
| Resource Needs | 81 | 77 | 78 | 79 |
| 7b. Mental Health Crisis Planning | | | | |
| 7b-i Development of Mental Health Crisis Plan | 32 | 31 | 24 | 21 |
| 7b-ii Mental Health Advance Directives | 6 | 5 | 5 | 4 |
| Total Unmet Resource Needs | 38 | 36 | 29 | 25 |
| Distinct Clients with Unmet | 34 | 33 | 26 | 23 |
| Resource Needs | 34 | 33 | 20 | 23 |
| 7c Peer, Recovery, and Support | | | | |
| 7c-i Peer Recovery Center | 7 | 9 | 12 | 7 |
| 7c-ii Recovery Workbook Group | 0 | 0 | 0 | 0 |
| 7c-iii Social Club | 7 | 8 | 9 | 8 |
| 7c-iv Peer-Run Trauma Recovery Group | 3 | 4 | 5 | 4 |
| 7c-v Wellness Recovery and Action Planning | 0 | 0 | 0 | 0 |
| 7c-vi Family Support | 9 | 15 | 11 | 18 |
| Total Unmet Resource Needs | 26 | 36 | 37 | 37 |
| Distinct Clients with Unmet | 25 | 32 | 33 | 34 |
| Resource Needs | 25 | 32 | 33 | 34 |
| 7d Substance Abuse Services | | | | |
| 7d-i Outpatient Substance Abuse Services | 12 | 11 | 11 | 9 |
| 7d-ii Residential Treatment Substance Abuse Services | 1 | 2 | 2 | 2 |
| Total Unmet Resource Needs | 13 | 13 | 13 | 11 |
| Distinct Clients with Unmet | 13 | 12 | 12 | 10 |
| Resource Needs | 13 | 12 | 12 | 10 |

7e. Housing

CSN 4

(Knox, Lincoln, Sagadahoc, Waldo)

Fiscal Year 2013 Quarter 2

(Oct, Nov, Dec 2012)

| | 2012 Q3 | 2012 Q4 | 2013 Q1 | 2013 Q2 |
|---|---------|---------|---------|---------|
| Distinct Clients with a RDS | 757 | 775 | 817 | 805 |
| 7e-i Supported Apartment | 9 | 11 | 13 | 8 |
| 7e-ii Community Residential Facility | 1 | 1 | 1 | 1 |
| 7e-iii Residential Treatment Facility (group home) | 2 | 4 | 4 | 4 |
| 7e-iv Assisted Living Facility | 3 | 4 | 4 | 5 |
| 7e-v Nursing Home | 0 | 0 | 0 | 0 |
| 7e-vi Residential Crisis Unit | 0 | 0 | 0 | 0 |
| 7e-vii Rent Subsidy (Section 8, BRAP, Shelter Plus) | 45 | 49 | 55 | 61 |
| Total Unmet Resource Needs | 60 | 69 | 77 | 79 |
| Distinct Clients with Unmet | | | | _, |
| Resource Needs | 58 | 64 | 72 | 76 |
| 7f. Health Care | ' | | | |
| 7f-i Dental Services | 40 | 51 | 58 | 53 |
| 7f-ii Eye Care Services | 15 | 16 | 14 | 17 |
| 7f-iii Hearing Services | 3 | 3 | 4 | 5 |
| 7f-iv Physical Therapy | 4 | 3 | 4 | 4 |
| 7f-v Physician/Medical Services | 16 | 13 | 15 | 19 |
| Total Unmet Resource Needs | 78 | 86 | 95 | 98 |
| Distinct Clients with Unmet | (2 | 70 | 70 | 77 |
| Resource Needs | 62 | 70 | 78 | 77 |
| 7g. Legal | | | | |
| 7g-i Advocate | 7 | 9 | 4 | 8 |
| 7g-ii Guardian (private) | 3 | 2 | 2 | 3 |
| 7g-iii Guardian (public) | 0 | 0 | 0 | 0 |
| Total Unmet Resource Needs | 10 | 11 | 6 | 11 |
| Distinct Clients with Unmet | 10 | 11 | 6 | 11 |
| Resource Needs | 10 | 11 | U | 11 |
| 7h. Financial Security | | | | |
| 7h-i Assistance with Managing Money | 40 | 40 | 36 | 36 |
| 7h-ii Assistance with Securing Public Benefits | 21 | 19 | 16 | 16 |
| 7h-iii Representative Payee | 4 | 3 | 6 | 7 |
| Total Unmet Resource Needs | 65 | 62 | 58 | 59 |
| Distinct Clients with Unmet | 57 | 53 | 51 | 52 |
| Resource Needs | 37 | - 33 | 31 | JZ |
| | | | | |
| 7i. Education | | | | |

Mary C. Mayhew, Commissioner

Report of Unmet Resource Needs

CSN 4

(Knox, Lincoln, Sagadahoc, Waldo)

Fiscal Year 2013 Quarter 2

(Oct, Nov, Dec 2012)

| | 2012 Q3 | 2012 Q4 | 2013 Q1 | 2013 Q2 |
|---|---------|---------|---------|---------|
| Distinct Clients with a RDS | 757 | 775 | 817 | 805 |
| 7i-i Adult Education (other than GED) | 6 | 5 | 4 | 7 |
| 7i-ii GED | 6 | 6 | 10 | 9 |
| 7i-iii Literacy Assistance | 1 | 0 | 0 | 0 |
| 7i-iv Post High School Education | 10 | 14 | 16 | 12 |
| 7i-v Tuition Reimbursement | 0 | 4 | 5 | 6 |
| Total Unmet Resource Needs | 23 | 29 | 35 | 34 |
| Distinct Clients with Unmet | | 0.0 | 0.4 | 00 |
| Resource Needs | 22 | 28 | 34 | 32 |
| 7j. Vocational / Employment | | | | |
| 7j-i Benefits Counseling Related to Employment | 4 | 4 | 4 | 6 |
| 7j-ii Club House and/or Peer Vocational Support | 2 | 2 | 1 | 1 |
| 7j-iii Competitive Employment (no supports) | 8 | 15 | 9 | 9 |
| 7j-iv Supported Employment | 4 | 2 | 3 | 3 |
| 7j-v Vocational Rehabilitation | 28 | 28 | 28 | 34 |
| Total Unmet Resource Needs | 46 | 51 | 45 | 53 |
| Distinct Clients with Unmet | 42 | 46 | 41 | 49 |
| Resource Needs | 42 | 40 | 41 | 49 |
| 7k. Living Skills | | | | |
| 7k-i Daily Living Support Services | 26 | 26 | 26 | 22 |
| 7k-ii Day Support Services | 1 | 0 | 2 | 3 |
| 7k-iii Occupational Therapy | 0 | 0 | 0 | 0 |
| 7k-iv Skills Development Services | 4 | 4 | 5 | 3 |
| Total Unmet Resource Needs | 31 | 30 | 33 | 28 |
| Distinct Clients with Unmet | 30 | 30 | 31 | 28 |
| Resource Needs | 30 | 30 | 31 | 20 |
| 71. Transportation | | | | |
| 7I-i Transportation to ISP-Identified Services | 53 | 52 | 53 | 61 |
| 7-ii Transportation to Other ISP Activities | 29 | 39 | 32 | 40 |
| 7-iii After Hours Transportation | 10 | 14 | 10 | 15 |
| Total Unmet Resource Needs | 92 | 105 | 95 | 116 |
| Distinct Clients with Unmet | 57 | 58 | 60 | 68 |
| Resource Needs | 37 | 30 | 00 | 00 |
| 7m. Personal Growth/Community | | | | |
| 7m-i Avocational Activities | 2 | 3 | 2 | 1 |
| 7m. Personal Growth/Community | | | | |

Mary C. Mayhew, Commissioner

Report of Unmet Resource Needs

CSN 4

(Knox, Lincoln, Sagadahoc, Waldo)

Fiscal Year 2013 Quarter 2

(Oct, Nov, Dec 2012)

| | 2012 Q3 | 2012 Q4 | 2013 Q1 | 2013 Q2 |
|-----------------------------------|---------|---------|---------|---------|
| Distinct Clients with a RDS | 757 | 775 | 817 | 805 |
| | | | | |
| 7m-ii Recreation Activities | 9 | 10 | 12 | 8 |
| 7m-iii Social Activities | 28 | 23 | 29 | 24 |
| 7m-iv Spiritual Activities | 2 | 5 | 7 | 4 |
| Total Unmet Resource Needs | 41 | 41 | 50 | 37 |
| Distinct Clients with Unmet | 33 | 31 | 37 | 29 |
| Resource Needs | 33 | 31 | 37 | 29 |
| Other Resources | | | | |
| Other Resources | 6 | 4 | 15 | 15 |
| Total Unmet Resource Needs | 6 | 4 | 15 | 15 |
| Distinct Clients with Unmet | 6 | 4 | 15 | 15 |
| Resource Needs | 0 | 4 | 10 | 15 |
| | | | | |
| CSN 4 Totals | | | | |
| Total Unmet Resource Needs | 639 | 673 | 689 | 712 |
| Distinct Clients With any | 228 | 220 | 233 | 237 |
| Unmet Resource Need | 220 | 220 | 233 | 237 |
| Distinct Clients with a RDS | 757 | 775 | 817 | 805 |

Statewide Report of Unmet Resource Needs for Fiscal Year 2013 Q2

CSN 5 - Androscoggin, Franklin, Oxford (Includes: Bridgton, Harrison, Naples, Casco)

Table 1: Distinct People and Unmet Resource Needs across four Quarters

| | 2012 Q3 | | 2012 Q4 | | 2013 Q1 | | | 2013 Q2 | | | |
|-------------------------------|--------------------|--------------------|-------------------------------|--------------------|--------------------------|-------------------------------|--------------------|--------------------------|-------------------------------|--------------------|--------------------|
| People with Unmet Needs | Distinct People | % With Unmet Needs | People with Unmet Needs | Distinct People | % With Unmet Needs | People with Unmet Needs | Distinct People | % With Unmet Needs | People with Unmet Needs | Distinct People | % With Unmet Needs |
| 542 | 1,750 | 30.9% | 607 | 1,812 | 33.5% | 057 | 1,866 | 35.2% | 618 | 1,885 | 32.8% |

Graph 1: Number of Unmet Resource Needs by Category over four Quarters

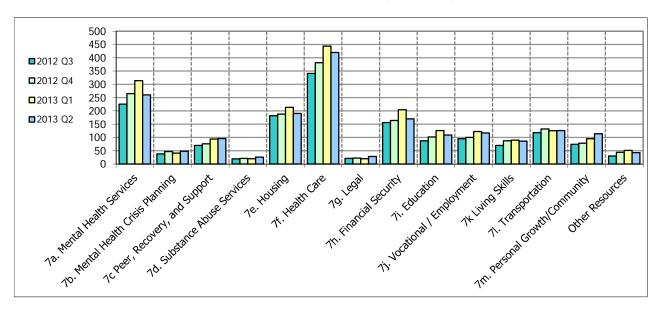


Table 2: Total Number of Unmet Resource Needs Reported

| Reported Unmet Resource Needs | 2012 Q3 | 2012 Q4 | 2013 Q1 | 2013 Q2 |
|-----------------------------------|---------|---------|---------|---------|
| 7a. Mental Health Services | 225 | 265 | 314 | 260 |
| 7b. Mental Health Crisis Planning | 38 | 47 | 41 | 48 |
| 7c Peer, Recovery, and Support | 70 | 76 | 94 | 96 |
| 7d. Substance Abuse Services | 19 | 21 | 20 | 26 |
| 7e. Housing | 182 | 188 | 213 | 190 |
| 7f. Health Care | 341 | 381 | 444 | 420 |
| 7g. Legal | 21 | 22 | 20 | 28 |
| 7h. Financial Security | 156 | 164 | 204 | 170 |
| 7i. Education | 87 | 102 | 126 | 109 |
| 7j. Vocational / Employment | 95 | 100 | 122 | 117 |
| 7k Living Skills | 70 | 87 | 90 | 86 |
| 71. Transportation | 118 | 132 | 125 | 126 |
| 7m. Personal Growth/Community | 74 | 78 | 95 | 114 |
| Other Resources | 30 | 44 | 51 | 43 |
| Total CSN 5 Unmet Needs | 1,526 | 1,707 | 1,959 | 1,833 |

Mary C. Mayhew, Commissioner

Report of Unmet Resource Needs

CSN 5

(Androscoggin, Franklin, Oxford) (Includes: Bridgton, Harrison, Naples, Casco)

Fiscal Year 2013 Quarter 2

(Oct, Nov, Dec 2012)

| | 2012 Q3 | 2012 Q4 | 2013 Q1 | 2013 Q2 |
|--|---------|---------|---------|---------|
| Distinct Clients with a RDS | 1,756 | 1,812 | 1,866 | 1,885 |
| 7a. Mental Health Services | | | | |
| 7a-i Assertive Community Treatment (ACT) | 7 | 7 | 10 | 3 |
| 7a-iii Dialectical Behavioral Therapy | 12 | 10 | 18 | 11 |
| 7a-iv Family Psycho-Educational Treatment | 1 | 2 | 2 | 1 |
| 7a-v Group Counseling | 10 | 11 | 9 | 2 |
| 7a-vi Individual Counseling | 76 | 92 | 122 | 110 |
| 7a-vii Inpatient Psychiatric Facility | 1 | 0 | 1 | 0 |
| 7a-viii Intensive Case Management | 2 | 1 | 2 | 1 |
| 7a-x Psychiatric Medication Management | 116 | 142 | 150 | 132 |
| Total Unmet Resource Needs | 225 | 265 | 314 | 260 |
| Distinct Clients with Unmet | 400 | 00/ | 05.4 | 040 |
| Resource Needs | 189 | 226 | 256 | 212 |
| 7b. Mental Health Crisis Planning | | | | |
| 7b-i Development of Mental Health Crisis Plan | 18 | 22 | 20 | 26 |
| 7b-ii Mental Health Advance Directives | 20 | 25 | 21 | 22 |
| Total Unmet Resource Needs | 38 | 47 | 41 | 48 |
| Distinct Clients with Unmet | 22 | 42 | 27 | 40 |
| Resource Needs | 33 | 43 | 37 | 43 |
| 7c Peer, Recovery, and Support | | | | |
| 7c-i Peer Recovery Center | 4 | 6 | 13 | 10 |
| 7c-ii Recovery Workbook Group | 2 | 1 | 0 | 0 |
| 7c-iii Social Club | 19 | 16 | 20 | 25 |
| 7c-iv Peer-Run Trauma Recovery Group | 13 | 15 | 14 | 8 |
| 7c-v Wellness Recovery and Action Planning | 1 | 2 | 1 | 2 |
| 7c-vi Family Support | 31 | 36 | 46 | 51 |
| Total Unmet Resource Needs | 70 | 76 | 94 | 96 |
| Distinct Clients with Unmet | | | 00 | 0.4 |
| Resource Needs | 57 | 65 | 80 | 86 |
| 7d Substance Abuse Services | | | | |
| 7d-i Outpatient Substance Abuse Services | 16 | 18 | 17 | 24 |
| 7d-ii Residential Treatment Substance Abuse Services | 3 | 3 | 3 | 2 |
| Total Unmet Resource Needs | 19 | 21 | 20 | 26 |
| Distinct Clients with Unmet | 18 | 20 | 19 | 26 |
| Resource Needs | 10 | 20 | 17 | 20 |

7e. Housing

Mary C. Mayhew, Commissioner

Report of Unmet Resource Needs

CSN 5

(Androscoggin, Franklin, Oxford) (Includes: Bridgton, Harrison, Naples, Casco)

Fiscal Year 2013 Quarter 2

(Oct, Nov, Dec 2012)

| | 2012 Q3 | 2012 Q4 | 2013 Q1 | 2013 Q2 |
|---|---------|---------|---------|---------|
| Distinct Clients with a RDS | 1,756 | 1,812 | 1,866 | 1,885 |
| 7e-i Supported Apartment | 12 | 13 | 12 | 11 |
| 7e-ii Community Residential Facility | 9 | 6 | 6 | 4 |
| 7e-iii Residential Treatment Facility (group home) | 3 | 2 | 2 | 1 |
| 7e-iv Assisted Living Facility | 3 | 6 | 5 | 6 |
| 7e-v Nursing Home | 0 | 0 | 0 | 0 |
| 7e-vi Residential Crisis Unit | 1 | 1 | 1 | 1 |
| 7e-vii Rent Subsidy (Section 8, BRAP, Shelter Plus) | 154 | 160 | 187 | 167 |
| Total Unmet Resource Needs | 182 | 188 | 213 | 190 |
| Distinct Clients with Unmet | | | | |
| Resource Needs | 173 | 182 | 206 | 182 |
| 7f. Health Care | | | | |
| 7f-i Dental Services | 199 | 204 | 241 | 231 |
| 7f-ii Eye Care Services | 73 | 94 | 95 | 85 |
| 7f-iii Hearing Services | 19 | 21 | 28 | 23 |
| 7f-iv Physical Therapy | 8 | 7 | 10 | 12 |
| 7f-v Physician/Medical Services | 42 | 55 | 70 | 69 |
| Total Unmet Resource Needs | 341 | 381 | 444 | 420 |
| Distinct Clients with Unmet | 244 | 255 | 201 | 200 |
| Resource Needs | 244 | 255 | 296 | 290 |
| 7g. Legal | • | | | |
| 7g-i Advocate | 20 | 18 | 17 | 27 |
| 7g-ii Guardian (private) | 0 | 2 | 1 | 0 |
| 7g-iii Guardian (public) | 1 | 2 | 2 | 1 |
| Total Unmet Resource Needs | 21 | 22 | 20 | 28 |
| Distinct Clients with Unmet | 20 | 21 | 19 | 28 |
| Resource Needs | 20 | 21 | 19 | 20 |
| 7h. Financial Security | | | | |
| 7h-i Assistance with Managing Money | 91 | 94 | 117 | 108 |
| 7h-ii Assistance with Securing Public Benefits | 56 | 61 | 77 | 52 |
| 7h-iii Representative Payee | 9 | 9 | 10 | 10 |
| Total Unmet Resource Needs | 156 | 164 | 204 | 170 |
| Distinct Clients with Unmet | 141 | 148 | 183 | 157 |
| Resource Needs | 141 | 140 | 103 | 157 |
| | | | | |
| 7i. Education | | | | |
| 7i. Education | | | | |

Mary C. Mayhew, Commissioner

Report of Unmet Resource Needs

CSN 5

(Androscoggin, Franklin, Oxford) (Includes: Bridgton, Harrison, Naples, Casco)

Fiscal Year 2013 Quarter 2

(Oct, Nov, Dec 2012)

| | 2012 Q3 | 2012 Q4 | 2013 Q1 | 2013 Q2 |
|--|---------|---------|---------|---------|
| Distinct Clients with a RDS | 1,756 | 1,812 | 1,866 | 1,885 |
| 7i-i Adult Education (other than GED) | 24 | 20 | 24 | 27 |
| 7i-ii GED | 11 | 24 | 27 | 30 |
| 7i-iii Literacy Assistance | 9 | 10 | 9 | 11 |
| 7i-iv Post High School Education | 37 | 44 | 55 | 36 |
| 7i-v Tuition Reimbursement | 6 | 4 | 11 | 5 |
| Total Unmet Resource Needs | 87 | 102 | 126 | 109 |
| Distinct Clients with Unmet | 78 | 96 | 112 | 102 |
| Resource Needs | | | | |
| 7j. Vocational / Employment | | | | |
| 7j-i Benefits Counseling Related to Employment | 5 | 3 | 9 | 6 |
| 7j-ii Club House and/or Peer Vocational Support | 3 | 4 | 10 | 9 |
| 7j-iii Competitive Employment (no supports) | 8 | 9 | 13 | 11 |
| 7j-iv Supported Employment | 6 | 7 | 11 | 10 |
| 7j-v Vocational Rehabilitation | 73 | 77 | 79 | 81 |
| Total Unmet Resource Needs | 95 | 100 | 122 | 117 |
| Distinct Clients with Unmet | 90 | 95 | 110 | 107 |
| Resource Needs | | | | |
| 7k. Living Skills 7k-i Daily Living Support Services | 48 | 63 | 62 | 62 |
| 7k-ii Day Support Services | 8 | 8 | 10 | 9 |
| 7k-iii Occupational Therapy | 4 | 6 | 5 | 8 |
| 7k-in Occupational Therapy 7k-iv Skills Development Services | 10 | 10 | 13 | 7 |
| Total Unmet Resource Needs | 70 | 87 | 90 | 86 |
| Distinct Clients with Unmet | 70 | 07 | 70 | 00 |
| Resource Needs | 64 | 80 | 83 | 79 |
| 7I. Transportation | ' | | | |
| 71-i Transportation to ISP-Identified Services | 47 | 52 | 49 | 47 |
| 7-ii Transportation to Other ISP Activities | 35 | 37 | 37 | 40 |
| 7-iii After Hours Transportation | 36 | 43 | 39 | 39 |
| Total Unmet Resource Needs | 118 | 132 | 125 | 126 |
| Distinct Clients with Unmet | 00 | 00 | 0.5 | 0.7 |
| Resource Needs | 89 | 98 | 95 | 87 |
| 7m. Personal Growth/Community | | | | |
| 7m-i Avocational Activities | 5 | 4 | 4 | 3 |
| 7m. Personal Growth/Community | | | | |

Mary C. Mayhew, Commissioner

Paul R. LePage, Governor

Report of Unmet Resource Needs

CSN 5

(Androscoggin, Franklin, Oxford)
(IIICludes: Bridgton, Harrison, Naples, Casco)
Fiscal Year 2013 Quarter 2

(Oct, Nov, Dec 2012)

1,866

1,812

1,885

2012 Q3 2012 Q4 2013 Q1 2013 Q2 **Distinct Clients with a RDS** 1,756 1,812 1,866 7m-ii Recreation Activities 28 22 28 26 7m-iii Social Activities 45 35 33 57 7m-iv Spiritual Activities 12 13 20 26 **Total Unmet Resource Needs** 74 78 95 114 **Distinct Clients with Unmet** 48 53 68 74 **Resource Needs Other Resources** Other Resources 30 44 51 43 **Total Unmet Resource Needs** 30 44 51 43 **Distinct Clients with Unmet** 30 44 51 43 **Resource Needs CSN 5 Totals** 1,526 1,707 1,959 1,833 **Total Unmet Resource Needs Distinct Clients With any** 542 607 657 618

1,756

Report Run: Apr 18, 2013

Unmet Resource Need

Distinct Clients with a RDS

CSN 6 - Cumberland

Table 1: Distinct People and Unmet Resource Needs across four Quarters

| 2 | 2012 Q3 | | 2 | 2012 Q4 | | 2 | 013 Q1 | | 2 | 2013 Q2 | |
|-------------------------------|--------------------|--------------------|-------------------------------|--------------------|--------------------------|-------------------------------|--------------------|--------------------------|-------------------------------|--------------------|--------------------|
| People with Unmet Needs | Distinct People | % With Unmet Needs | People with Unmet Needs | Distinct People | % With Unmet Needs | People with Unmet Needs | Distinct People | % With Unmet Needs | People with Unmet Needs | Distinct People | % With Unmet Needs |
| 5/5 | 1,888 | 30.5% | 500 | 1,909 | 29.6% | 560 | 1,953 | 28.7% | 593 | 1,951 | 30.4% |

Graph 1: Number of Unmet Resource Needs by Category over four Quarters

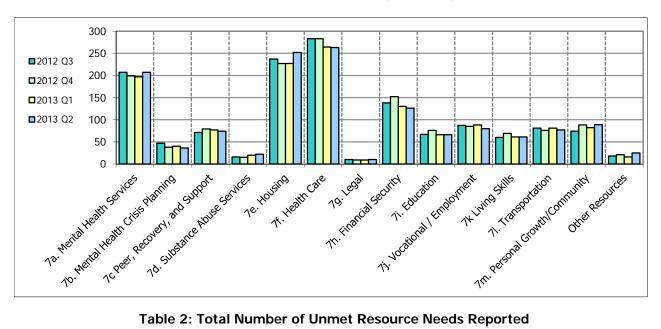


Table 2: Total Number of Unmet Resource Needs Reported

| Reported Unmet Resource Needs | 2012 Q3 | 2012 Q4 | 2013 Q1 | 2013 Q2 |
|-----------------------------------|---------|---------|---------|---------|
| 7a. Mental Health Services | 207 | 199 | 197 | 207 |
| 7b. Mental Health Crisis Planning | 47 | 38 | 40 | 36 |
| 7c Peer, Recovery, and Support | 71 | 79 | 77 | 74 |
| 7d. Substance Abuse Services | 16 | 15 | 20 | 22 |
| 7e. Housing | 237 | 227 | 227 | 252 |
| 7f. Health Care | 283 | 283 | 264 | 263 |
| 7g. Legal | 10 | 9 | 9 | 10 |
| 7h. Financial Security | 138 | 152 | 130 | 126 |
| 7i. Education | 67 | 76 | 66 | 66 |
| 7j. Vocational / Employment | 87 | 85 | 88 | 80 |
| 7k Living Skills | 60 | 69 | 61 | 61 |
| 71. Transportation | 81 | 76 | 81 | 77 |
| 7m. Personal Growth/Community | 74 | 88 | 82 | 89 |
| Other Resources | 18 | 21 | 16 | 25 |
| Total CSN 6 Unmet Needs | 1,396 | 1,417 | 1,358 | 1,388 |

Statewide Report of Unmet Resource Needs for Fiscal Year 2011 Q2

CSN 6

(Cumberland)

Fiscal Year 2013 Quarter 2

(Oct, Nov, Dec 2012)

| | 2012 Q3 | 2012 Q4 | 2013 Q1 | 2013 Q2 |
|--|---------|---------|---------|---------|
| Distinct Clients with a RDS | 1,888 | 1,909 | 1,953 | 1,951 |
| 7a. Mental Health Services | | | | |
| 7a-i Assertive Community Treatment (ACT) | 11 | 8 | 13 | 12 |
| 7a-iii Dialectical Behavioral Therapy | 4 | 7 | 3 | 7 |
| 7a-iv Family Psycho-Educational Treatment | 6 | 4 | 0 | 1 |
| 7a-v Group Counseling | 11 | 10 | 9 | 11 |
| 7a-vi Individual Counseling | 84 | 87 | 77 | 76 |
| 7a-vii Inpatient Psychiatric Facility | 0 | 2 | 2 | 0 |
| 7a-viii Intensive Case Management | 3 | 7 | 13 | 13 |
| 7a-x Psychiatric Medication Management | 88 | 74 | 80 | 87 |
| Total Unmet Resource Needs | 207 | 199 | 197 | 207 |
| Distinct Clients with Unmet | 457 | 444 | 444 | 457 |
| Resource Needs | 156 | 144 | 144 | 156 |
| 7b. Mental Health Crisis Planning | | | | |
| 7b-i Development of Mental Health Crisis Plan | 39 | 33 | 34 | 30 |
| 7b-ii Mental Health Advance Directives | 8 | 5 | 6 | 6 |
| Total Unmet Resource Needs | 47 | 38 | 40 | 36 |
| Distinct Clients with Unmet | 44 | 37 | 37 | 22 |
| Resource Needs | 44 | 31 | 31 | 33 |
| 7c Peer, Recovery, and Support | | | | |
| 7c-i Peer Recovery Center | 15 | 18 | 18 | 14 |
| 7c-ii Recovery Workbook Group | 1 | 1 | 1 | 1 |
| 7c-iii Social Club | 28 | 32 | 34 | 32 |
| 7c-iv Peer-Run Trauma Recovery Group | 2 | 3 | 3 | 5 |
| 7c-v Wellness Recovery and Action Planning | 6 | 5 | 7 | 8 |
| 7c-vi Family Support | 19 | 20 | 14 | 14 |
| Total Unmet Resource Needs | 71 | 79 | 77 | 74 |
| Distinct Clients with Unmet | 57 | 66 | 59 | 57 |
| Resource Needs | 37 | 00 | 39 | 57 |
| 7d Substance Abuse Services | | | | |
| 7d-i Outpatient Substance Abuse Services | 10 | 12 | 16 | 18 |
| 7d-ii Residential Treatment Substance Abuse Services | 6 | 3 | 4 | 4 |
| Total Unmet Resource Needs | 16 | 15 | 20 | 22 |
| Distinct Clients with Unmet | 13 | 14 | 18 | 22 |
| Resource Needs | 13 | 14 | 18 | 22 |

7e. Housing

CSN 6

(Cumberland)

Fiscal Year 2013 Quarter 2

(Oct, Nov, Dec 2012)

| | 2012 03 | 2012 04 | 2013 Q1 | 2013 02 |
|---|---------|---------|---------|---------|
| Distinct Clients with a RDS | 1,888 | 1,909 | 1,953 | 1,951 |
| 7e-i Supported Apartment | 38 | 36 | 42 | 45 |
| 7e-ii Community Residential Facility | 10 | 12 | 13 | 13 |
| | 6 | 7 | 4 | 3 |
| 7e-iii Residential Treatment Facility (group home) | 12 | 14 | 16 | |
| 7e-iv Assisted Living Facility 7e-v Nursing Home | 2 | 4 | 2 | 17 |
| 7e-vi Residential Crisis Unit | 1 | 1 | 0 | 0 |
| 7e-vii Rent Subsidy (Section 8, BRAP, Shelter Plus) | 168 | 153 | 150 | 172 |
| Total Unmet Resource Needs | 237 | 227 | 227 | 252 |
| | 237 | 221 | 221 | 232 |
| Distinct Clients with Unmet | 213 | 200 | 204 | 224 |
| Resource Needs 7f. Hoolth Core | | | | |
| 7f. Health Care 7f-i Dental Services | 156 | 156 | 144 | 143 |
| 7f-ii Eye Care Services | 50 | 50 | 52 | 52 |
| 7f-iii Hearing Services | 19 | 16 | 10 | 11 |
| 7f-iv Physical Therapy | 6 | 9 | 7 | 6 |
| 7f-v Physician/Medical Services | 52 | 52 | 51 | 51 |
| Total Unmet Resource Needs | 283 | 283 | 264 | 263 |
| Distinct Clients with Unmet | 200 | 200 | | 200 |
| Resource Needs | 210 | 215 | 199 | 202 |
| 7g. Legal | | | | |
| 7g-i Advocate | 9 | 5 | 6 | 6 |
| 7g-ii Guardian (private) | 1 | 1 | 1 | 1 |
| 7g-iii Guardian (public) | 0 | 3 | 2 | 3 |
| Total Unmet Resource Needs | 10 | 9 | 9 | 10 |
| Distinct Clients with Unmet | | _ | _ | |
| Resource Needs | 10 | 9 | 9 | 10 |
| 7h. Financial Security | | | | |
| 7h-i Assistance with Managing Money | 82 | 91 | 77 | 72 |
| 7h-ii Assistance with Securing Public Benefits | 40 | 48 | 40 | 40 |
| 7h-iii Representative Payee | 16 | 13 | 13 | 14 |
| Total Unmet Resource Needs | 138 | 152 | 130 | 126 |
| Distinct Clients with Unmet | 100 | 105 | 117 | 11/ |
| Resource Needs | 122 | 135 | 117 | 116 |
| | | | | |
| 7i. Education | | | | |

CSN 6

(Cumberland)

Fiscal Year 2013 Quarter 2

(Oct, Nov, Dec 2012)

| | 2012 Q3 | 2012 Q4 | 2013 Q1 | 2013 Q2 |
|---|---------|---------|---------|---------|
| Distinct Clients with a RDS | 1,888 | 1,909 | 1,953 | 1,951 |
| 7i-i Adult Education (other than GED) | 25 | 27 | 19 | 21 |
| 7i-ii GED | 16 | 15 | 14 | 15 |
| 7i-iii Literacy Assistance | 3 | 7 | 7 | 7 |
| 7i-iv Post High School Education | 23 | 24 | 23 | 22 |
| 7i-v Tuition Reimbursement | 0 | 3 | 3 | 1 |
| Total Unmet Resource Needs | 67 | 76 | 66 | 66 |
| Distinct Clients with Unmet | 62 | 69 | 60 | 61 |
| Resource Needs | | | | |
| 7j. Vocational / Employment | | _ | | |
| 7j-i Benefits Counseling Related to Employment | 6 | 7 | 10 | 8 |
| 7j-ii Club House and/or Peer Vocational Support | 2 | 3 | 3 | 2 |
| 7j-iii Competitive Employment (no supports) | 13 | 14 | 17 | 17 |
| 7j-iv Supported Employment | 8 | 11 | 8 | 5 |
| 7j-v Vocational Rehabilitation | 58 | 50 | 50 | 48 |
| Total Unmet Resource Needs | 87 | 85 | 88 | 80 |
| Distinct Clients with Unmet Resource Needs | 81 | 75 | 79 | 74 |
| 7k. Living Skills | | | | |
| 7k-i Daily Living Support Services | 31 | 37 | 31 | 35 |
| 7k-ii Day Support Services | 5 | 6 | 7 | 7 |
| 7k-iii Occupational Therapy | 3 | 3 | 3 | 3 |
| 7k-iv Skills Development Services | 21 | 23 | 20 | 16 |
| Total Unmet Resource Needs | 60 | 69 | 61 | 61 |
| Distinct Clients with Unmet | F. | | | F.0 |
| Resource Needs | 56 | 64 | 57 | 58 |
| 7I. Transportation | • | | | |
| 71-i Transportation to ISP-Identified Services | 46 | 44 | 40 | 40 |
| 7-ii Transportation to Other ISP Activities | 18 | 16 | 23 | 20 |
| 7-iii After Hours Transportation | 17 | 16 | 18 | 17 |
| Total Unmet Resource Needs | 81 | 76 | 81 | 77 |
| Distinct Clients with Unmet | 45 | 4.4 | 42 | 42 |
| Resource Needs | 65 | 64 | 62 | 63 |
| 7m. Personal Growth/Community | | | | |
| 7m-i Avocational Activities | 4 | 6 | 5 | 4 |
| 7m. Personal Growth/Community | | | | |

Mary C. Mayhew, Commissioner

Report of Unmet Resource Needs

CSN 6

(Cumberland)

Fiscal Year 2013 Quarter 2

(Oct, Nov, Dec 2012)

| | 2012 Q3 | 2012 Q4 | 2013 Q1 | 2013 Q2 |
|-----------------------------|---------|---------|---------|---------|
| Distinct Clients with a RDS | 1,888 | 1,909 | 1,953 | 1,951 |
| | | | | |
| 7m-ii Recreation Activities | 18 | 21 | 21 | 23 |
| 7m-iii Social Activities | 39 | 49 | 45 | 48 |
| 7m-iv Spiritual Activities | 13 | 12 | 11 | 14 |
| Total Unmet Resource Needs | 74 | 88 | 82 | 89 |
| Distinct Clients with Unmet | 57 | 65 | 64 | 69 |
| Resource Needs | 37 | 00 | 04 | 09 |
| Other Resources | | | | |
| Other Resources | 18 | 21 | 16 | 25 |
| Total Unmet Resource Needs | 18 | 21 | 16 | 25 |
| Distinct Clients with Unmet | 18 | 21 | 16 | 25 |
| Resource Needs | 10 | 21 | 10 | 25 |
| | | | | |
| CSN 6 Totals | | | | |
| Total Unmet Resource Needs | 1,396 | 1,417 | 1,358 | 1,388 |
| Distinct Clients With any | 575 | 566 | 560 | 593 |
| Unmet Resource Need | 373 | 300 | 300 | 373 |
| Distinct Clients with a RDS | 1,888 | 1,909 | 1,953 | 1,951 |

CSN 7 - York

Table 1: Distinct People and Unmet Resource Needs across four Quarters

| 2 | 2012 Q3 | | 2 | 2012 Q4 | | 2 | 013 Q1 | | 2 | 2013 Q2 | |
|-------------------------------|--------------------|--------------------|-------------------------------|--------------------|--------------------|-------------------------------|--------------------|--------------------|-------------------------------|--------------------|--------------------------|
| People with Unmet Needs | Distinct People | % With Unmet Needs | People with Unmet Needs | Distinct People | % With Unmet Needs | People with Unmet Needs | Distinct People | % With Unmet Needs | People with Unmet Needs | Distinct People | % With Unmet Needs |
| 104 | 488 | 33.6% | 102 | 4// | 34.0% | 148 | 458 | 32.3% | 100 | 517 | 32.1% |

Graph 1: Number of Unmet Resource Needs by Category over four Quarters

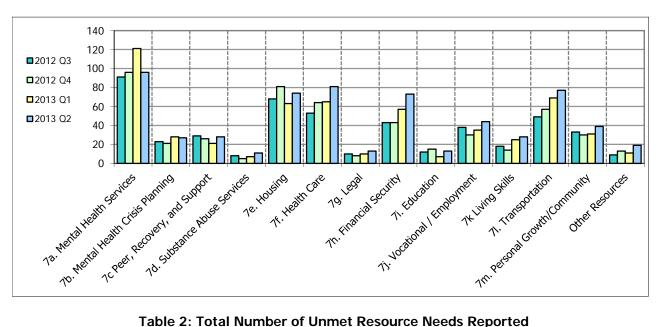


Table 2: Total Number of Unmet Resource Needs Reported

| Reported Unmet Resource Needs | 2012 Q3 | 2012 Q4 | 2013 Q1 | 2013 Q2 |
|-----------------------------------|---------|---------|---------|---------|
| 7a. Mental Health Services | 91 | 96 | 121 | 96 |
| 7b. Mental Health Crisis Planning | 23 | 21 | 28 | 27 |
| 7c Peer, Recovery, and Support | 29 | 26 | 21 | 28 |
| 7d. Substance Abuse Services | 8 | 5 | 7 | 11 |
| 7e. Housing | 68 | 81 | 63 | 74 |
| 7f. Health Care | 53 | 64 | 65 | 81 |
| 7g. Legal | 10 | 8 | 10 | 13 |
| 7h. Financial Security | 43 | 43 | 57 | 73 |
| 7i. Education | 12 | 15 | 7 | 13 |
| 7j. Vocational / Employment | 38 | 30 | 35 | 44 |
| 7k Living Skills | 18 | 14 | 25 | 28 |
| 71. Transportation | 49 | 57 | 69 | 77 |
| 7m. Personal Growth/Community | 33 | 30 | 31 | 39 |
| Other Resources | 9 | 13 | 11 | 19 |
| Total CSN 7 Unmet Needs | 484 | 503 | 550 | 623 |

CSN 7 (York)

Fiscal Year 2013 Quarter 2

(Oct, Nov, Dec 2012)

| | 2012 Q3 | 2012 Q4 | 2013 Q1 | 2013 Q2 |
|--|---------|---------|---------|---------|
| Distinct Clients with a RDS | 488 | 477 | 458 | 517 |
| 7a. Mental Health Services | | | | |
| 7a-i Assertive Community Treatment (ACT) | 4 | 3 | 4 | 6 |
| 7a-iii Dialectical Behavioral Therapy | 3 | 6 | 2 | 4 |
| 7a-iv Family Psycho-Educational Treatment | 1 | 1 | 2 | 1 |
| 7a-v Group Counseling | 3 | 1 | 1 | 4 |
| 7a-vi Individual Counseling | 35 | 40 | 58 | 39 |
| 7a-vii Inpatient Psychiatric Facility | 0 | 0 | 0 | 0 |
| 7a-viii Intensive Case Management | 1 | 0 | 1 | 0 |
| 7a-x Psychiatric Medication Management | 44 | 45 | 53 | 42 |
| Total Unmet Resource Needs | 91 | 96 | 121 | 96 |
| Distinct Clients with Unmet | /7 | | 0.4 | /0 |
| Resource Needs | 67 | 69 | 84 | 68 |
| 7b. Mental Health Crisis Planning | | | | |
| 7b-i Development of Mental Health Crisis Plan | 19 | 19 | 25 | 24 |
| 7b-ii Mental Health Advance Directives | 4 | 2 | 3 | 3 |
| Total Unmet Resource Needs | 23 | 21 | 28 | 27 |
| Distinct Clients with Unmet | 20 | 19 | 26 | 25 |
| Resource Needs | 20 | 19 | 20 | 25 |
| 7c Peer, Recovery, and Support | | | | |
| 7c-i Peer Recovery Center | 2 | 1 | 1 | 1 |
| 7c-ii Recovery Workbook Group | 0 | 0 | 0 | 0 |
| 7c-iii Social Club | 10 | 9 | 9 | 10 |
| 7c-iv Peer-Run Trauma Recovery Group | 5 | 2 | 1 | 6 |
| 7c-v Wellness Recovery and Action Planning | 5 | 1 | 0 | 2 |
| 7c-vi Family Support | 7 | 13 | 10 | 9 |
| Total Unmet Resource Needs | 29 | 26 | 21 | 28 |
| Distinct Clients with Unmet | 25 | 21 | 18 | 22 |
| Resource Needs | 25 | 21 | 10 | 22 |
| 7d Substance Abuse Services | | | | |
| 7d-i Outpatient Substance Abuse Services | 7 | 5 | 6 | 9 |
| 7d-ii Residential Treatment Substance Abuse Services | 1 | 0 | 1 | 2 |
| Total Unmet Resource Needs | 8 | 5 | 7 | 11 |
| Distinct Clients with Unmet | 8 | 5 | 6 | 10 |
| Resource Needs | 0 | J | 0 | 10 |

7e. Housing

CSN 7 (York)

Fiscal Year 2013 Quarter 2

(Oct, Nov, Dec 2012)

| | 2012 Q3 | 2012 Q4 | 2013 Q1 | 2013 Q2 |
|---|---------------------------------------|---------|---------|---------|
| Distinct Clients with a RDS | 488 | 477 | 458 | 517 |
| 7e-i Supported Apartment | 9 | 11 | 10 | 5 |
| 7e-ii Community Residential Facility | 0 | 2 | 3 | 3 |
| 7e-iii Residential Treatment Facility (group home) | 0 | 0 | 0 | 1 |
| 7e-iv Assisted Living Facility | 4 | 4 | 2 | 3 |
| 7e-v Nursing Home | 1 | 0 | 0 | 2 |
| 7e-vi Residential Crisis Unit | 0 | 0 | 0 | 1 |
| 7e-vii Rent Subsidy (Section 8, BRAP, Shelter Plus) | 54 | 64 | 48 | 59 |
| Total Unmet Resource Needs | 68 | 81 | 63 | 74 |
| Distinct Clients with Unmet | | | | |
| Resource Needs | 63 | 72 | 57 | 66 |
| 7f. Health Care | - | | | |
| 7f-i Dental Services | 29 | 36 | 27 | 37 |
| 7f-ii Eye Care Services | 11 | 13 | 16 | 17 |
| 7f-iii Hearing Services | 0 | 3 | 2 | 2 |
| 7f-iv Physical Therapy | 1 | 2 | 4 | 6 |
| 7f-v Physician/Medical Services | 12 | 10 | 16 | 19 |
| Total Unmet Resource Needs | 53 | 64 | 65 | 81 |
| Distinct Clients with Unmet | 42 | 49 | 45 | 58 |
| Resource Needs | 72 | 77 | 73 | 30 |
| 7g. Legal | | | | |
| 7g-i Advocate | 8 | 8 | 9 | 11 |
| 7g-ii Guardian (private) | 0 | 0 | 0 | 0 |
| 7g-iii Guardian (public) | 2 | 0 | 1 | 2 |
| Total Unmet Resource Needs | 10 | 8 | 10 | 13 |
| Distinct Clients with Unmet | 10 | 8 | 10 | 13 |
| Resource Needs | .0 | Ĭ | .0 | |
| 7h. Financial Security | | | | |
| 7h-i Assistance with Managing Money | 25 | 28 | 34 | 36 |
| 7h-ii Assistance with Securing Public Benefits | 15 | 15 | 20 | 30 |
| 7h-iii Representative Payee | 3 | 0 | 3 | 7 |
| Total Unmet Resource Needs | 43 | 43 | 57 | 73 |
| Distinct Clients with Unmet | 37 | 37 | 45 | 56 |
| Resource Needs | , , , , , , , , , , , , , , , , , , , | J. | | |
| | | | | |
| 7i. Education | | | | |

CSN 7 (York)

Fiscal Year 2013 Quarter 2

(Oct, Nov, Dec 2012)

| | 2012 Q3 | 2012 Q4 | 2013 Q1 | 2013 Q2 | | | | |
|---|---------|---------|---------|---------|--|--|--|--|
| Distinct Clients with a RDS | 488 | 477 | 458 | 517 | | | | |
| 7i-i Adult Education (other than GED) | 2 | 5 | 1 | 4 | | | | |
| 7i-ii GED | 3 | 5 | 3 | 5 | | | | |
| 7i-iii Literacy Assistance | 3 | 1 | 1 | 3 | | | | |
| 7i-iv Post High School Education | 3 | 4 | 2 | 1 | | | | |
| 7i-v Tuition Reimbursement | 1 | 0 | 0 | 0 | | | | |
| Total Unmet Resource Needs | 12 | 15 | 7 | 13 | | | | |
| Distinct Clients with Unmet | 10 | 1.4 | 7 | 10 | | | | |
| Resource Needs | 10 | 14 | 7 | 12 | | | | |
| 7j. Vocational / Employment | - | | | | | | | |
| 7j-i Benefits Counseling Related to Employment | 4 | 3 | 5 | 8 | | | | |
| 7j-ii Club House and/or Peer Vocational Support | 0 | 0 | 1 | 2 | | | | |
| 7j-iii Competitive Employment (no supports) | 6 | 2 | 3 | 8 | | | | |
| 7j-iv Supported Employment | 6 | 3 | 4 | 2 | | | | |
| 7j-v Vocational Rehabilitation | 22 | 22 | 22 | 24 | | | | |
| Total Unmet Resource Needs | 38 | 30 | 35 | 44 | | | | |
| Distinct Clients with Unmet | 31 | 26 | 28 | 35 | | | | |
| Resource Needs | 31 | 20 | 20 | 30 | | | | |
| 7k. Living Skills | | | | | | | | |
| 7k-i Daily Living Support Services | 10 | 9 | 14 | 22 | | | | |
| 7k-ii Day Support Services | 1 | 1 | 1 | 1 | | | | |
| 7k-iii Occupational Therapy | 0 | 0 | 0 | 0 | | | | |
| 7k-iv Skills Development Services | 7 | 4 | 10 | 5 | | | | |
| Total Unmet Resource Needs | 18 | 14 | 25 | 28 | | | | |
| Distinct Clients with Unmet | 15 | 14 | 23 | 26 | | | | |
| Resource Needs | 13 | 17 | 23 | 20 | | | | |
| 71. Transportation | | | | | | | | |
| 71-i Transportation to ISP-Identified Services | 24 | 23 | 31 | 37 | | | | |
| 7-ii Transportation to Other ISP Activities | 12 | 19 | 24 | 26 | | | | |
| 7-iii After Hours Transportation | 13 | 15 | 14 | 14 | | | | |
| Total Unmet Resource Needs | 49 | 57 | 69 | 77 | | | | |
| Distinct Clients with Unmet | 32 | 40 | 41 | 46 | | | | |
| Resource Needs | 32 | +0 | 71 | 40 | | | | |
| 7m. Personal Growth/Community | | | | | | | | |
| 7m-i Avocational Activities | 4 | 3 | 4 | 3 | | | | |
| 7m. Personal Growth/Community | | | | | | | | |

Mary C. Mayhew, Commissioner

Report of Unmet Resource Needs

CSN 7 (York)

Fiscal Year 2013 Quarter 2

(Oct, Nov, Dec 2012)

| | 2012 Q3 | 2012 Q4 | 2013 Q1 | 2013 Q2 |
|-----------------------------------|---------|---------|---------|---------|
| Distinct Clients with a RDS | 488 | 477 | 458 | 517 |
| | | | | |
| 7m-ii Recreation Activities | 6 | 8 | 9 | 12 |
| 7m-iii Social Activities | 21 | 18 | 16 | 22 |
| 7m-iv Spiritual Activities | 2 | 1 | 2 | 2 |
| Total Unmet Resource Needs | 33 | 30 | 31 | 39 |
| Distinct Clients with Unmet | 29 | 24 | 22 | 29 |
| Resource Needs | 27 | 24 | 22 | 24 |
| Other Resources | | | | |
| Other Resources | 9 | 13 | 11 | 19 |
| Total Unmet Resource Needs | 9 | 13 | 11 | 19 |
| Distinct Clients with Unmet | 9 | 13 | 11 | 19 |
| Resource Needs | 9 | 13 | 11 | 19 |
| | | | | |
| CSN 7 Totals | | | | |
| Total Unmet Resource Needs | 484 | 503 | 550 | 623 |
| Distinct Clients With any | 164 | 162 | 148 | 166 |
| Unmet Resource Need | 104 | 102 | 140 | 100 |
| Distinct Clients with a RDS | 488 | 477 | 458 | 517 |

CSN Not Assigned

Fiscal Year 2013 Quarter 2

(Oct, Nov, Dec 2012)

| | 2012 Q3 | 2012 Q4 | 2013 Q1 | 2013 Q2 |
|---|---------|---------|---------|---------|
| Distinct Clients with a RDS | 391 | 378 | 368 | 328 |
| 7. Montal Haalth Comman | | | | |
| 7a. Mental Health Services 7a-i Assertive Community Treatment (ACT) | 1 | 0 | 0 | 0 |
| 7a-iii Dialectical Behavioral Therapy | 3 | 2 | 4 | 2 |
| 7a-iv Family Psycho-Educational Treatment | 1 | 0 | 0 | 0 |
| 7a-v Group Counseling | 3 | 1 | 2 | 1 |
| 7a-vi Individual Counseling | 12 | 9 | 17 | 9 |
| 7a-vii Inpatient Psychiatric Facility | 0 | 0 | 0 | 0 |
| 7a-viii Intensive Case Management | 0 | 0 | 1 | 3 |
| 7a-x Psychiatric Medication Management | 15 | 19 | 16 | 13 |
| Total Unmet Resource Needs | 35 | 31 | 40 | 28 |
| Distinct Clients with Unmet | | | | |
| Resource Needs | 32 | 28 | 35 | 25 |
| 7b. Mental Health Crisis Planning | | | | |
| 7b-i Development of Mental Health Crisis Plan | 3 | 5 | 2 | 2 |
| 7b-ii Mental Health Advance Directives | 3 | 4 | 3 | 3 |
| Total Unmet Resource Needs | 6 | 9 | 5 | 5 |
| Distinct Clients with Unmet | , | 0 | - | _ |
| Resource Needs | 6 | 9 | 5 | 5 |
| 7c Peer, Recovery, and Support | | | | |
| 7c-i Peer Recovery Center | 1 | 1 | 1 | 2 |
| 7c-ii Recovery Workbook Group | 0 | 0 | 0 | 0 |
| 7c-iii Social Club | 8 | 3 | 1 | 2 |
| 7c-iv Peer-Run Trauma Recovery Group | 3 | 2 | 2 | 1 |
| 7c-v Wellness Recovery and Action Planning | 0 | 0 | 0 | 0 |
| 7c-vi Family Support | 1 | 2 | 1 | 1 |
| Total Unmet Resource Needs | 13 | 8 | 5 | 6 |
| Distinct Clients with Unmet | 11 | 7 | 5 | 6 |
| Resource Needs | 11 | , | 3 | U |
| 7d Substance Abuse Services | | | | |
| 7d-i Outpatient Substance Abuse Services | 4 | 3 | 1 | 1 |
| 7d-ii Residential Treatment Substance Abuse Services | 1 | 1 | 0 | 0 |
| Total Unmet Resource Needs | 5 | 4 | 1 | 1 |
| Distinct Clients with Unmet | 4 | 3 | 1 | 1 |
| Resource Needs | | | | |

7e. Housing

CSN Not Assigned

Fiscal Year 2013 Quarter 2

(Oct, Nov, Dec 2012)

| | 2012 Q3 | 2012 Q4 | 2013 Q1 | 2013 Q2 |
|---|----------|---------|---------|---------|
| Distinct Clients with a RDS | 391 | 378 | 368 | 328 |
| 7e-i Supported Apartment | 2 | 1 | 3 | 2 |
| 7e-ii Community Residential Facility | 4 | 3 | 2 | 1 |
| 7e-iii Residential Treatment Facility (group home) | 0 | 0 | 1 | 0 |
| 7e-iv Assisted Living Facility | 0 | 1 | 0 | 0 |
| 7e-v Nursing Home | 0 | 1 | 1 | 1 |
| 7e-vi Residential Crisis Unit | 0 | 0 | 0 | 0 |
| 7e-vii Rent Subsidy (Section 8, BRAP, Shelter Plus) | 26 | 29 | 27 | 26 |
| Total Unmet Resource Needs | 32 | 35 | 34 | 30 |
| Distinct Clients with Unmet | 32 | 35 | 32 | 29 |
| Resource Needs | 32 | 30 | 32 | 27 |
| 7f. Health Care | | | | |
| 7f-i Dental Services | 20 | 15 | 12 | 18 |
| 7f-ii Eye Care Services | 7 | 4 | 5 | 9 |
| 7f-iii Hearing Services | 1 | 2 | 2 | 3 |
| 7f-iv Physical Therapy | 2 | 1 | 0 | 1 |
| 7f-v Physician/Medical Services | 5 | 6 | 6 | 3 |
| Total Unmet Resource Needs | 35 | 28 | 25 | 34 |
| Distinct Clients with Unmet | 29 | 24 | 21 | 25 |
| Resource Needs | | | | 20 |
| 7g. Legal | | | | |
| 7g-i Advocate | 5 | 5 | 4 | 2 |
| 7g-ii Guardian (private) | 3 | 2 | 2 | 1 |
| 7g-iii Guardian (public) | 1 | 3 | 2 | 2 |
| Total Unmet Resource Needs | 9 | 10 | 8 | 5 |
| Distinct Clients with Unmet | 9 | 10 | 8 | 4 |
| Resource Needs | <u> </u> | 10 | Ŭ | , |
| 7h. Financial Security | | | | |
| 7h-i Assistance with Managing Money | 11 | 16 | 14 | 10 |
| 7h-ii Assistance with Securing Public Benefits | 9 | 8 | 6 | 7 |
| 7h-iii Representative Payee | 2 | 0 | 0 | 0 |
| Total Unmet Resource Needs | 22 | 24 | 20 | 17 |
| Distinct Clients with Unmet | 19 | 20 | 18 | 17 |
| Resource Needs | - 17 | 20 | 10 | 17 |
| | | | | |
| 7i. Education | | | | |

CSN Not Assigned

Fiscal Year 2013 Quarter 2 (Oct, Nov, Dec 2012)

| | 2012 Q3 | 2012 Q4 | 2013 Q1 | 2013 Q2 |
|---|---------|---------|---------|---------|
| Distinct Clients with a RDS | 391 | 378 | 368 | 328 |
| 7i-i Adult Education (other than GED) | 3 | 1 | 0 | 1 |
| 7i-ii GED | 5 | 1 | 3 | 2 |
| 7i-iii Literacy Assistance | 0 | 0 | 0 | 0 |
| 7i-iv Post High School Education | 5 | 3 | 2 | 1 |
| 7i-v Tuition Reimbursement | 1 | 0 | 0 | 0 |
| Total Unmet Resource Needs | 14 | 5 | 5 | 4 |
| Distinct Clients with Unmet | 12 | _ | _ | 4 |
| Resource Needs | 13 | 5 | 5 | 4 |
| 7j. Vocational / Employment | | | | |
| 7j-i Benefits Counseling Related to Employment | 1 | 2 | 3 | 1 |
| 7j-ii Club House and/or Peer Vocational Support | 1 | 1 | 0 | 0 |
| 7j-iii Competitive Employment (no supports) | 2 | 3 | 1 | 1 |
| 7j-iv Supported Employment | 3 | 2 | 2 | 2 |
| 7j-v Vocational Rehabilitation | 13 | 11 | 5 | 6 |
| Total Unmet Resource Needs | 20 | 19 | 11 | 10 |
| Distinct Clients with Unmet | 19 | 19 | 11 | 9 |
| Resource Needs | 17 | 17 | '' | 7 |
| 7k. Living Skills | | | | |
| 7k-i Daily Living Support Services | 6 | 5 | 4 | 5 |
| 7k-ii Day Support Services | 3 | 3 | 5 | 2 |
| 7k-iii Occupational Therapy | 1 | 1 | 0 | 0 |
| 7k-iv Skills Development Services | 2 | 2 | 2 | 1 |
| Total Unmet Resource Needs | 12 | 11 | 11 | 8 |
| Distinct Clients with Unmet | 9 | 9 | 8 | 7 |
| Resource Needs | 7 | 7 | O | , |
| 71. Transportation | | | | |
| 7I-i Transportation to ISP-Identified Services | 13 | 10 | 12 | 13 |
| 7-ii Transportation to Other ISP Activities | 10 | 9 | 8 | 12 |
| 7-iii After Hours Transportation | 8 | 6 | 6 | 6 |
| Total Unmet Resource Needs | 31 | 25 | 26 | 31 |
| Distinct Clients with Unmet | 21 | 16 | 20 | 20 |
| Resource Needs | 21 | 10 | 20 | 20 |
| 7m. Personal Growth/Community | | | | |
| 7m-i Avocational Activities | 1 | 1 | 1 | 1 |
| 7m. Personal Growth/Community | | | | |

CSN Not Assigned

Fiscal Year 2013 Quarter 2

(Oct, Nov, Dec 2012)

| | 2012 Q3 | 2012 Q4 | 2013 Q1 | 2013 Q2 |
|--|---------|---------|---------|---------|
| Distinct Clients with a RDS | 391 | 378 | 368 | 328 |
| 7m-ii Recreation Activities | 7 | 4 | 4 | 2 |
| 7m-iii Social Activities | 18 | 11 | 9 | 7 |
| 7m-iv Spiritual Activities | 3 | 0 | 0 | 0 |
| Total Unmet Resource Needs | 29 | 16 | 14 | 10 |
| Distinct Clients with Unmet Resource Needs | 21 | 15 | 13 | 9 |
| Other Resources | | | | |
| Other Resources | 6 | 4 | 8 | 8 |
| Total Unmet Resource Needs | 6 | 4 | 8 | 8 |
| Distinct Clients with Unmet Resource Needs | 6 | 4 | 8 | 8 |
| | | | | |
| CSN Not Assigned Totals | | | | |
| Total Unmet Resource Needs | 269 | 229 | 213 | 197 |
| Distinct Clients With any Unmet Resource Need | 104 | 102 | 90 | 83 |
| Distinct Clients with a RDS | 391 | 378 | 368 | 328 |