Paul R. LePage, Governor

Mary C. Mayhew, Commissioner

Consent Decree Performance and Quality Improvement Standards: April 2012

The attached compliance and performance standards are primarily for use in monitoring, evaluation and quality assurance of the areas covered by the Consent Decree pertaining to the community mental health system. The standards are intended to offer the parties and the court master a means of measuring system function and improvement over time and the Department's work towards compliance. If the percentage is within .5% of standard, the standard is considered met.

Starting fiscal year 2012, quarter 3, standard 5.2, 5.3 and 5.4 will now be calculated by APS Healthcare. Standard 5.1 will be calculated by APS Healthcare and reported on the next quarterly report, FY 12 Q4.

All standards utilizing RDS/enrollment data, inclusive of unmet need data, are reported one quarter behind (for example, reporting 3rd quarter data in the 4th quarter).

Reporting includes, where pertinent, discussion of the data and recommendations.

Definitions:

Standard Title: What the standard is intending to measure. Measure Method: How the standard is being measured.

Current Level: The most recent data available for the Standard.

Performance Standard: Standard set as a component of the Department's approved Adult Mental Health

Services Plan dated October 13, 2006.

Compliance Standard: Standard set as a component of the Department's approved standards for defining

substantial compliance approved October 29, 2007.

Calendar and Fiscal Year Definitions:

CY: Calendar Year - January 1 - December 31. FY: Fiscal Year - State Fiscal Year July 1 - June 30.

Compliance and Performance Standards: Summary Sheet January - March 2012

Standard 1. Rights Dignity and Respect

Average of positive responses in the DIG Survey Quality and Appropriateness domain

Standard 2. Rights Dignity and Respect

Response to Level II Grievances within 5 days

Standard 3. Rights Dignity and Respect

- 1. Number of Level II Grievances filed/unduplicated # of people.
- 2. Number of substantiated Level II Grievances

Standard 4. Rights Dignity and Respect

- 1. Deleted: Amendment request to delete approved 01/19/2011
- 1a. Deleted: Amendment request to delete approved 01/19/2011
- 1b. Deleted: Amendment request to delete approved 01/19/2011
- 2. Consumers given information about their rights

Standard 5. Timeliness of ISP and CI/CSS Assignment

- 1. Class members requesting a worker who were assigned one.
- 2. Hospitalized class members assigned a worker in 2 days
- 3. Non-hospitalized class members assigned a worker in 3 days.
- 4. Class members not assigned on time, but within 1-7 extra days.
- 5. ISP completed within 30 days of service request.
- 6. 90 day ISP review completed within specified time frame
- 7. Initial ISPs not developed w/in 30 days, but within 60 days.
- 8. ISPs not reviewed within 90 days, but within 120 days.

Standard 7. CI/CSS/ Individualized Support Planning

- 1a. ISPs reflect the strengths of the consumer?
- 1b. ISPs consider need for crisis intervention and resolution services?
- 1c. Does the consumer have a crisis plan?
- 1d. Has the crisis plan been reviewed every 3 months?

Standard 8. CI/CSS Individualized Support Planning

- 1. ISP team reconvened after an unmet need was identified
- 2. ISPs reviewed with unmet needs with established interim plans.

Standard 9. ISP Service Agreements

ISPs that require Service Agreements that have current Service Agreements

Compliance and Performance Standards: Summary Sheet January - March 2012

Standard 10. Case Load Ratios

- 1. ACT Statewide Case Load Ratio
- 2. Community Integration Statewide Case Load Ratio
- 3. Intensive Community Integration Statewide Case Load Ratio deleted: ICI is no longer a service offered by MaineCare.
- 4. Intensive Case Management Statewide Case Load Ratio
- 5. OES Public Ward Case Management Case Load Ratio

Standard 11. CI/CSS Individualized Support Planning

Paragraph 74. Needs of Class Members not in Service

Standard 12. Housing & Residential Support Services

- 1. Class Members with ISPs, with unmet Residential Support Needs
- 2. Lack of Residential Support impedes Riverview discharge within 7 days of determination of readiness for discharge.
- 3. Lack of Residential Support impedes discharge within 30 days of determination.
- 4. Lack of Residential Support impedes discharge within 45 days of determination.

Standard 13. Housing & Residential Support Services

- 1. Average of positive responses in the DIG Survey Perception of Outcomes domain
- 2. Deleted: Amendment request to delete approved 01/19/2011

Standard 14. Housing & Residential Support Services

- 1. Class members with unmet housing resource needs.
- 2. Respondents who were homeless over 12 month period.
- 3. Deleted: Amendment request to delete approved 01/19/2011
- 4. Lack of housing impedes Riverview discharge within 7 days of determination of readiness for discharge
- 5. Lack of housing impedes Riverview discharge within 30 days of determination
- 6. Lack of housing impedes Riverview discharge within 45 days of determination

Standard 15. Housing & Residential Services

Class members in homes with more than 8 beds in which class member's choice to reside in the facility is documented.

Standard 16. Acute Inpatient Services (Class Member Involuntary Admissions)

Inpatient admissions reasonably near community residence.

Compliance and Performance Standards: Summary Sheet January - March 2012

Standard 17. Acute Inpatient Services (Class Member Involuntary Admissions)

- 1. Admission to community inpatient units with blue paper on file.
- 2. Blue paper was completed and in accordance with terms.
- 2a. Corrective action by UR Nurse when Blue paper not complete
- 3. Admissions in which 24 hour certification completed.
- 3a. Corrective action by UR Nurse when 24 hour certification not complete
- 4. Admission in which patients' rights were maintained
- 4a. Corrective action by UR Nurse when rights not maintained
- 5. Admissions for which medical necessity has been established.

Standard 18. Acute Inpatient Services (Class Member Involuntary Admissions)

- 1. Admissions for whom hospital obtained ISP
- 2. Treatment and Discharge plans consistent with ISP
- 3. CI/ICM/ACT worker participated in treatment and discharge planning

Standard 19. Crisis intervention Services

- 1. Face to face crisis contacts that result in hospitalizations.
- 2. Face to face crisis contacts resulting in follow up and/or referral to community services
- 3. Face to face crisis contacts using pre-developed crisis plan.
- 4. Face to face crisis contacts in which CI worker was notified of crisis.

Standard 20. Crisis Intervention Services

- 1. Deleted: Amendment request to delete approved 01/19/2011
- 2. Deleted: Amendment request to delete approved 01/19/2011

Standard 21. Treatment Services

- 1. Class Members with unmet mental health treatment needs.
- 2. Lack of MH Tx impedes Riverview discharge within 7 days of determination of readiness for discharge
- 3. Lack of MH Tx impedes Riverview discharge within 30 days of determination.
- 4. Lack of MH Tx impedes Riverview discharge within 45 days of determination
- 5. Class Members use an array of Mental Health Services

Standard 22. Treatment Services

- 1. Average of positive responses in the DIG Survey Perception of Access domain
- 2. Average of positive responses in the DIG survey General Satisfaction domain

Standard 23. Family Support Services

- 1. An array of family support services as per settlement agreement
- 2. Number and distribution of family support services provided

Compliance and Performance Standards: Summary Sheet January - March 2012

Standard 24. Family Support Services

- 1. Counseling group participants reporting satisfaction with services
- 2. Program participants reporting satisfaction with education programs
- 3. Deleted: Family participants reporting satisfaction with respite services in the community NAMI closed its respite programs as of January 2010

Standard 25. Family Support Services

- 1. Agency contracts with referral mechanism to family support
- 2. Families reporting satisfaction with referral process.

Standard 26. Vocational Employment Services

- 1. Class members with ISPs Unmet vocational/employment Needs.
- 2. Class Members in competitive employment in the community.
- 3. Consumers in supported or competitive employment in the community.

Standard 27. Vocational Employment Services

- 1. Deleted: Amendment request to delete approved 01/19/2011
- 2. Deleted: Amendment request to delete approved 01/19/2011

Standard 28. Transportation

Class Members with ISPs - Unmet transportation needs.

Standard 29. Transportation

- 1. Deleted: Amendment request to delete approved 01/19/2011
- 2. Deleted: Amendment request to delete approved 01/19/2011

Standard 30. Rec/Soc/Avocational/Spiritual Opportunities

- 1. Number of Social Clubs/peer center participants.
- 2. Number of other peer support programs

Standard 31. Rec/Soc/Avoc/Spirtual

- 1. ISP identified class member unmet needs in recreational/social/avocational/spiritual areas
- 2. Average of positive responses in the DIG Survey Social Connectedness domain
- 3. Deleted: Amendment request to delete approved 01/19/2011

Standard 32. Individual Outcomes

- 1. Consumers with improvement in LOCUS (Baseline to Follow-up)
- 2. Consumers who have maintained functioning (Baseline to Follow-up)
- 3. Consumers reporting positively on functional outcomes.

Compliance and Performance Standards: Summary Sheet January - March 2012

Standard 33. Recovery

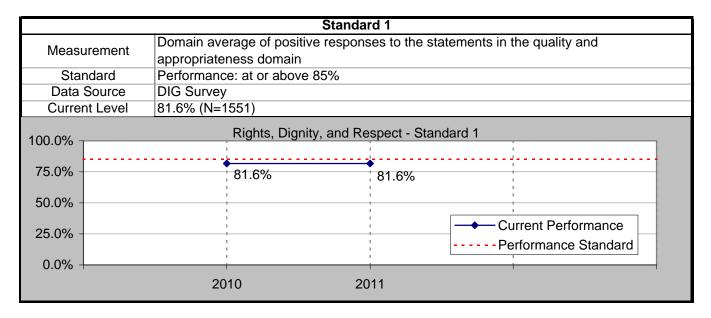
- 1. Consumers reporting staff helped them to take charge of managing illness.
- 2. Consumers reporting staff believed they could grow, change, recover
- 3. Consumers reporting staff supported their recovery efforts
- 4. Deleted: Consumers reporting that providers offered learning opportunities: questions eliminated with 2007 DIG Survey
- 5. Consumers reporting providers stressed natural supports/friendships
- 6. Consumers reporting providers offered peer recovery groups.

Standard 34. Public Education

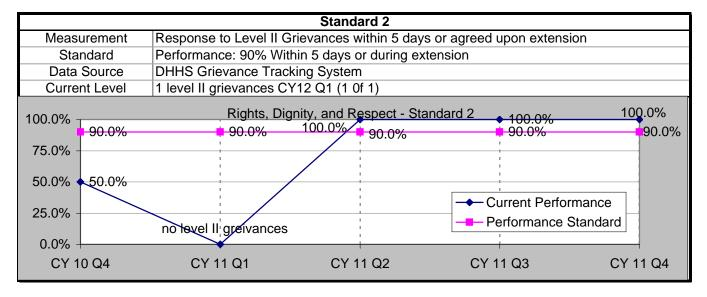
- 1. # MH workshops, forums and presentations geared to public participation.
- 2. #, type of information packets, publications, and press releases distributed to public.

Rights, Dignity, and Respect

Standard 1 - Treated with respect for their individuality



Standard 2 - Grievances are addressed in a timely manner



Discussion:

Standard 2: Met from calendar year 2006 thru the 4th quarter of calendar year 2011, except for Q4 CY 10 - in that quarter, one of two grievances was not responded to within the prescribed timeframe.

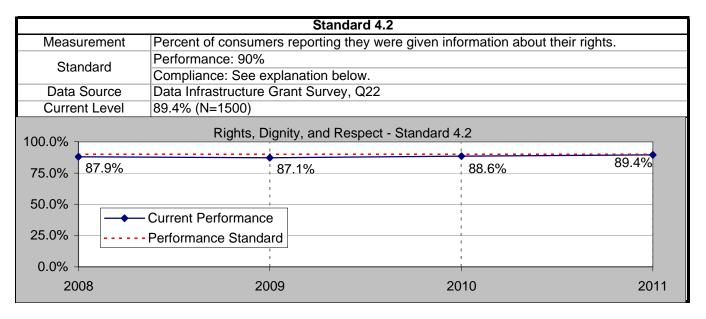
Rights, Dignity, and Respect

Standard 3 - Demonstrate rights are respected and maintained

	Standard 3.1			
Measurement	Number of Level II grievances filed and number unduplicated people			
Standard	No numerical standards necessary, ongoing monitoring of grievance trends.			
Data Source	DHHS Grievance Tracking System			
Current Level	CY 12 Q1 1 grievance filed. 1 individuals			
	Standard 3.2			
Measurement	Number of Level II grievances filed where violation is substantiated			
Standard	No numerical standards necessary, ongoing monitoring of grievance trends.			
Data Source	DHHS Grievance Tracking System			
Current Level	CY 12 Q1 1 grievance filed. 0 substantiated			
2.5 -	Rights, Dignity, and Respect - Standard 3.1 and 3.2			
→ Grievance:	s ; 2 <u>;</u>			
2 Individuals	2			
1.5 Substantia	ted 1			
0.5				
CY 11 Q1	CY 11 Q2 CY 11 Q3 CY 11 Q4 CY 12 Q1			

Rights, Dignity, and Respect

Standard 4 - Class Members are informed of their rights



* Compliance standard for 4.2

If results fall below the performance standard level, the Department:

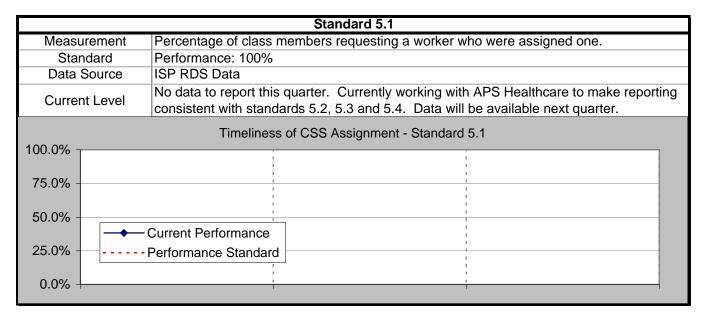
- •Consults with the Consumer Council of Maine (CCSM)
- •Takes corrective action if deemed necessary by the CCSM and
- •Develops that corrective action in collaboration with the CCSM

Discussion:

Percentage has increased from 87.9% to 89.4% over the past 4 calendar years. Data from the 2011 DIG survey were shared with the CCSM in November 2011.

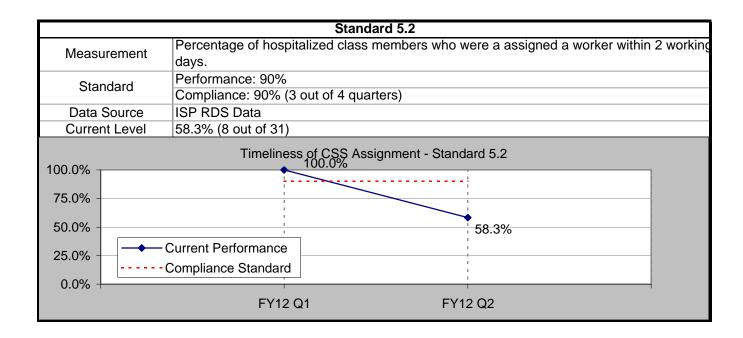
Community Integration / Community Support Services / Individualized Support Planning

Standard 5 - Prompt Assignment of CI/ACT Workers, ISP Timeframes/Attendees at ISP Meetings

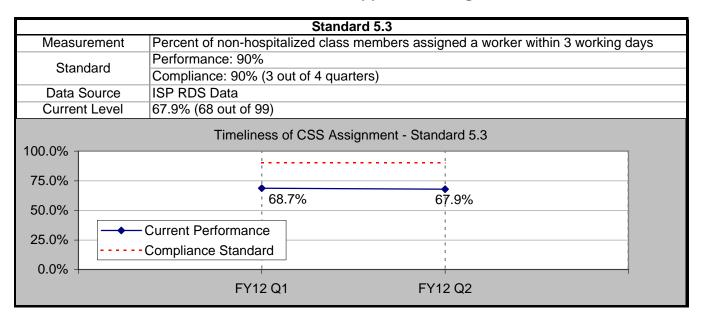



Discussion:

Standard 5.1 will be calculated by APS Healthcare and reported on the next quarterly FY 12 Q4



Community Integration / Community Support Services / Individualized Support Planning



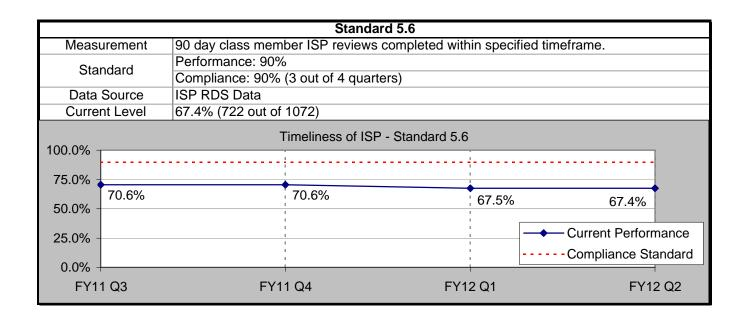



Discussion:


Standard 5.1: This standard is figured on RDS/enrollment data submitted for persons in service. Consequently, the standard is always met as, by definition the individual has a community integration worker. Please see the cover documentation for the unmet resource need report for information as to waitlists.

Standard 5.2, 5.3, 5.4: Timeliness standards continue not to be met. Field service teams continue to review waiting lists with CI agencies on a weekly basis. These steps have been undertaken to work with providers to improve their performance in meeting these standards.

	Stand	ard 5.5			
Measurement	Class member ISPs completed w	ithin 30 days of service request			
Standard Performance: 90%					
Statiuatu	Compliance: 90% (3 out of 4 qua	rters)			
Data Source	ISP RDS Data				
Current Level	100.0% (69 out of 69)				
100.0%	Timeliness of ISP - Standard 5.5				
75.0%	98:3%	97.2%			
50.0%	1	 			
→	-Current Performance				
25.0%	-Compliance Standard	1 1			
0.0%		<u>'</u>			
FY11 Q3	FY11 Q4	FY12 Q1	FY12 Q2		

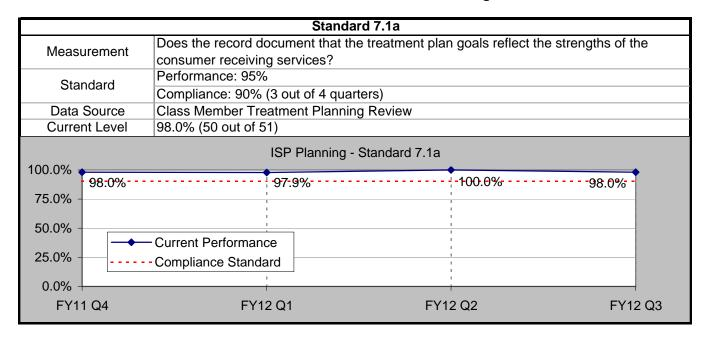


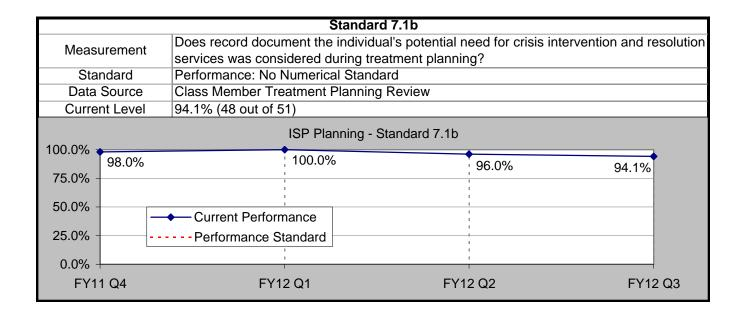




Community Integration / Community Support Services / Individualized Support Planning

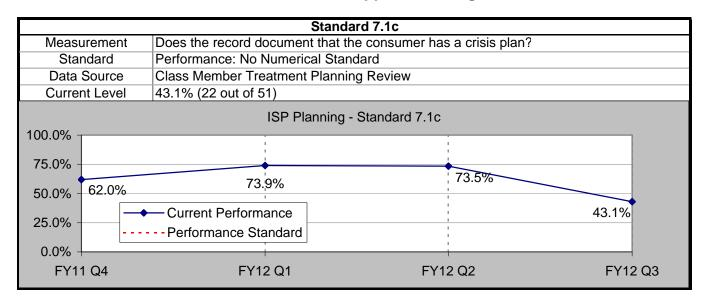
Standard 7 - ISPs are based on class members' strengths & needs

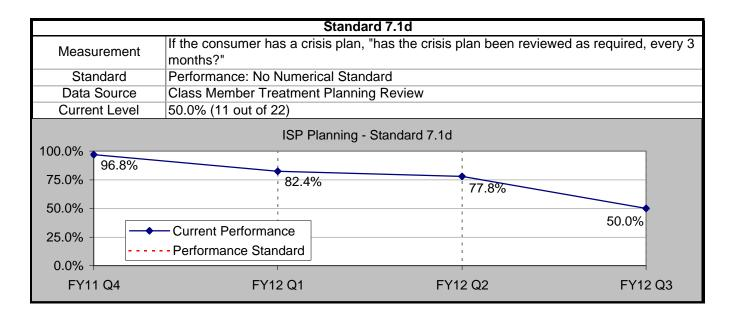





Discussion:

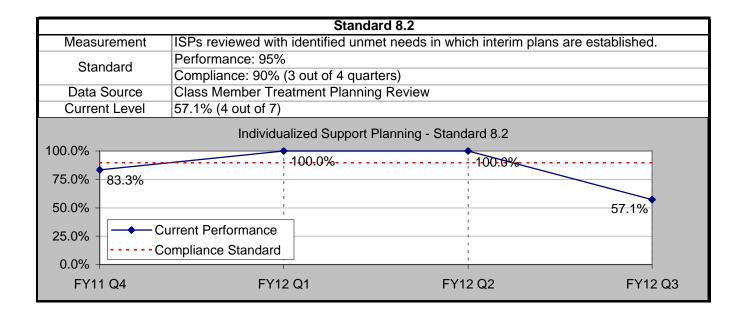
Standard 7.1a: Met continuously since the first quarter of FY 08.



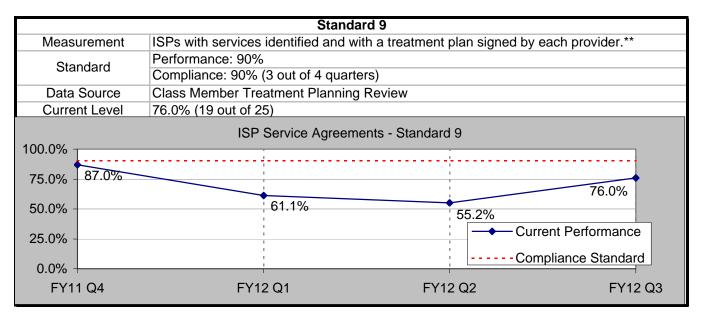


Standard 8 - Services based on needs of class member rather than only available services



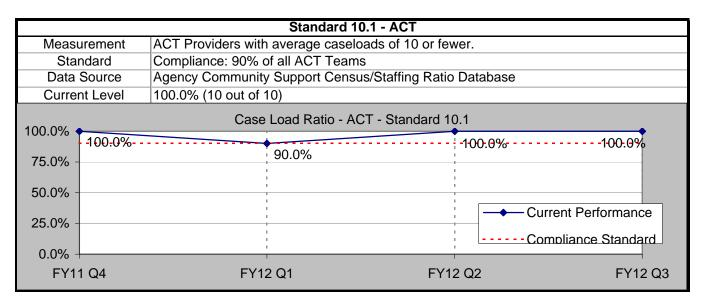


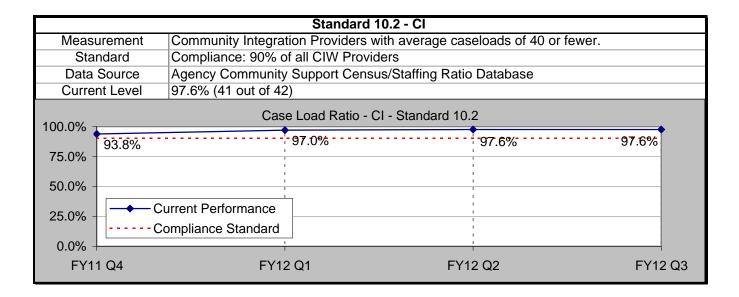
Standard 9 - Services to be delivered by an agency funded or licensed by the state



Community Integration / Community Support Services / Individualized Support Planning

Standard 10 - Case Load Ratio





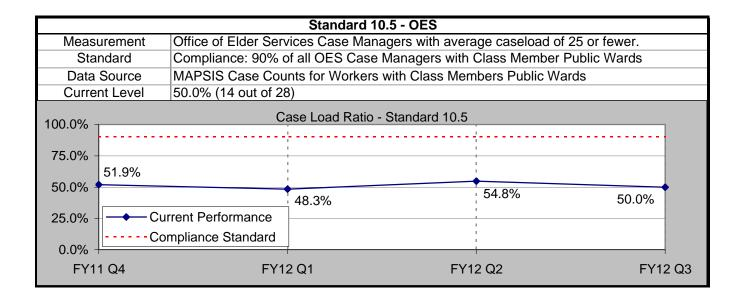
Discussion:

Standard 10.1: The 10/01/2009 revision of MaineCare Section 17 clearly specified staff to be included in calculating staffing ratios; ratio has been met since the 2nd quarter FY 10, except Q3 FY 11

Standard 10.2: Community Integration caseload ratios have been met since the 2nd quarter FY 08

Community Integration / Community Support Services / Individualized Support Planning

Standard 10.4 - ICM			
Measurement	Measurement Intensive Case Managers with average caseloads of 16 or fewer.		
Standard	Standard Compliance: 90% of all ICM Workers with Class Member caseloads		
	ICMs focus on outreach with individuals in forensic facilities or with individuals who are		
	homeless. ICMs no longer carry traditional caseloads. In the future, if ICMs carry		
caseloads, OAMHS will resume reporting caseload rartios.			



Discussion:

Standard 10.5: OES continues not to meet staff/client ratios.

Community Integration / Community Support Services / Individualized Support Planning

Standard 11 - Needs of Class Members not in service considered in system design and services

Standard 11.1			
Measurement	Number of class members who do not receive services from a community support worker identifying resource needs in an ISP-related domain area.		
Standard No numerical standard.			
Data Source	Paragraph 74 Protocol		
Current Level	See tables below		

Standard 11.2			
Measurement Number of unmet needs in each ISP-related domain for class members who do not receive services from a community support worker.			
Standard No numerical standard.			
Data Source	Paragraph 74 Protocol		
Current Level	See tables below		

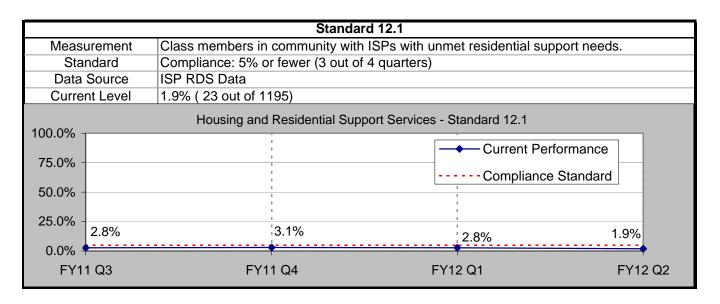
The total of unique individuals for all regions may not equal the total unique individuals for the State as an individual may make a request of a CDC in more than one region.

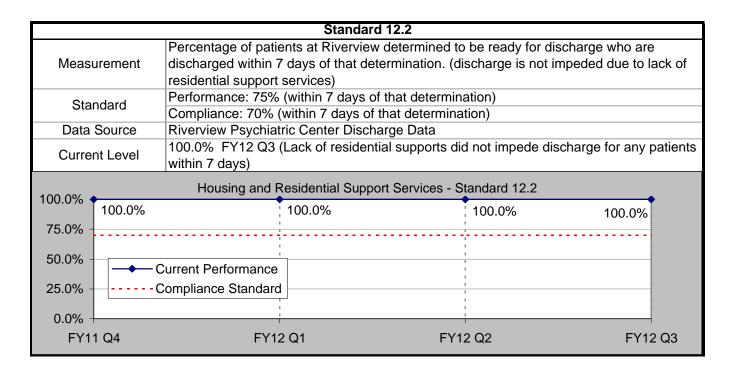
Number of Callers with resource needs Oct 1 - Dec 31, 2011					
Region 1 Region 2 Region 3 Total					
Unique Individuals:	3	1	1	5	
Unmet Needs: 0 0 0 0					

Unmet Needs by Domain				
Oct 1 ~ Dec 31, 2011				
ISP Domain Areas	State			
Mental Health Services	0			
MH Crisis Planning Resources	0			
Peer, Recovery & Support Resources	0			
Substance Abuse Services	0			
Housing Resources	0			
Health Care Resources	0			
Legal Resources	0			
Financial Security Resources	0			
Education Resources	0			
Vocation Employment Resources	0			
Living Skills Resources	0			
Transportation Resources	0			
Personal Growth/Community Participation Resources	0			
Total	0			

Community Resources and Treatment Services Housing and Residential

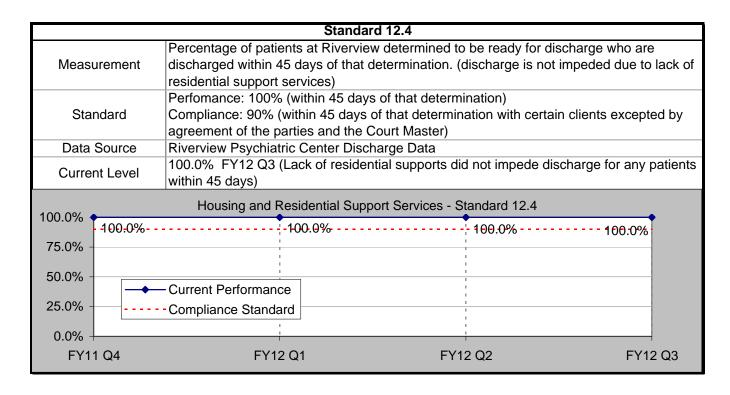
Standard 12 - Residential Support services adequate to meet ISP needs of those ready for discharge





Community Resources and Treatment Services Housing and Residential

Standard 12.3					
	Percentage of patients at Riverview determined to be ready for discharge who are				
Measurement discharged within 30 days of that determination. (discharge is not impeded residential support services)			impeded due to lack of		
Standard	Performance: 96% (within 30 days of that determination)				
Standard	Compliance: 80% (within 30 days of t	hat determination)			
Data Source	Riverview Psychiatric Center Dischar	ge Data			
Current Level	100.0% FY12 Q3 (Lack of residential supports did not impede discharge for any patients within 30 days)				
100.0% +	Housing and Residential Support	Services - Standard 12.3	•		
100.0%	100.0%	100.0%	100.0%		
75.0%		· · · · · · · · · · · · · · · · · · ·			
50.0%	50.0% — Current Performance				
25.0%	25.0% Compliance Standard				
0.0%					
FY11 Q4	FY12 Q1	FY12 Q2	FY12 Q3		



Community Resources and Treatment Services Housing and Residential

Discussion:

Standard 12.1: Met since the 4th quarter FY 08 except for 1 quarter (Q2 FY 09)

Standards 12.2, 12.3, 12.4: Met since the 1st quarter of FY 09

Riverview Psychiatric Center Discharge Detail to amplify data presented in Standards 12.2, 12.3, 12.4

42 Civil Patients discharged in quarter

29 discharged at 7 days (69.0%)

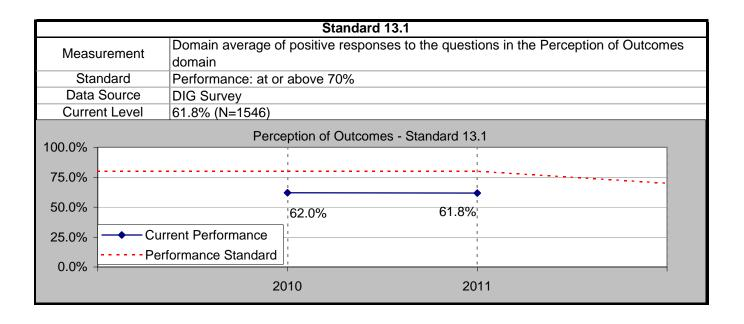
7 discharged 8-30 days (16.7%)

3 discharged 31-45 days (7.1%)

3 discharged post 45 days (7.1%)

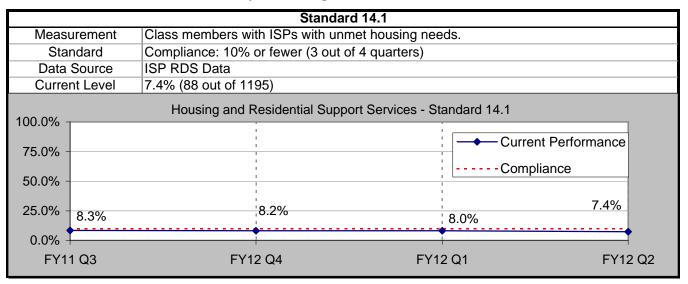
Residential Support Services did not impede discharge for any patients post clinical readiness for discharge

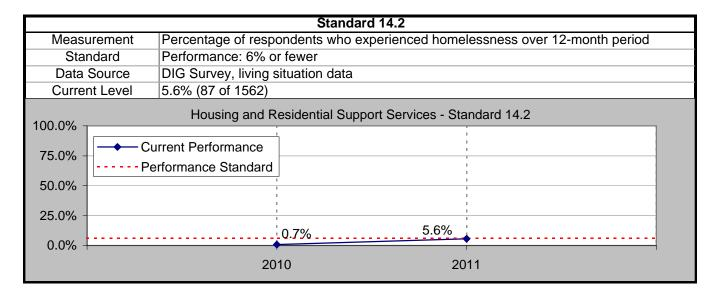
Community Resources and Treatment Services Housing and Residential



Community Resources and Treatment Services Housing and Residential

Standard 14 - Demonstrate an array of housing alternatives available to meet class member needs.





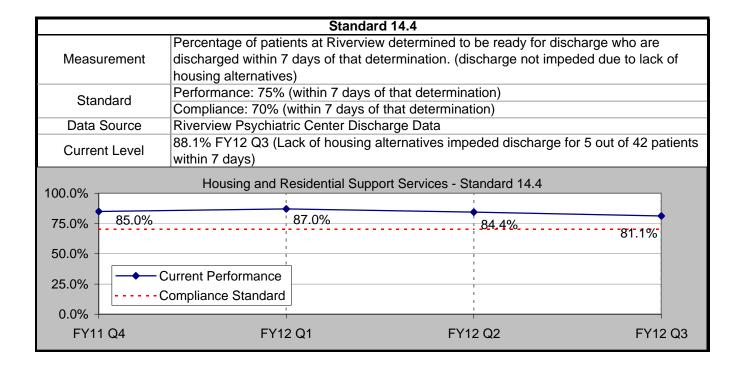
Discussion:

Standard 14.1: Met from quarter 3 FY 09 except for Q4 FY 10 (10.8%).

Standard 14.2: Last year (2010), % of 'currently homeless' was reported instead of 'experienced homelessness over 12 month period'.

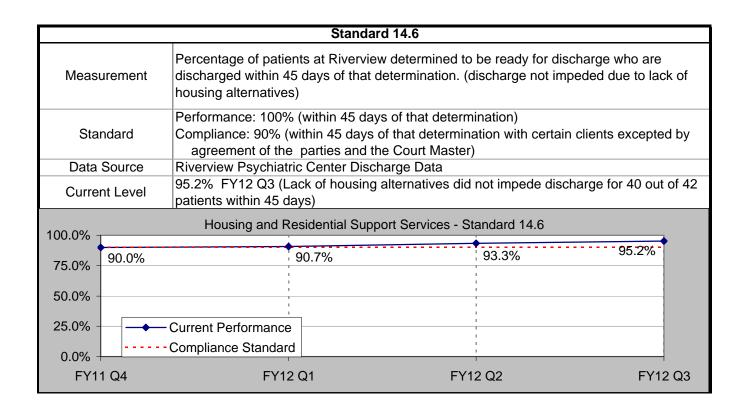
Standard 14.3: Request to delete approved 01/19/2011

Community Resources and Treatment Services Housing and Residential



Community Resources and Treatment Services Housing and Residential

Standard 14.5					
	Percentage of patients at Riverview determined to be ready for discharge who are				
Measurement	discharged within 30 days of that de	discharged within 30 days of that determination. (discharge not impeded due to lack of			
	housing alternatives)				
Standard	Performance: 96% (within 30 days o	f that determination)			
Standard	Compliance: 80% (within 30 days of	,			
Data Source	Riverview Psychiatric Center Discha	-			
Current Level	90.5% FY12 Q3 (Lack of housing alternatives did not impede discharge for 38 out of 42				
Garront Lover	patients within 30 days)				
400 004	Housing and Residential Suppor	t Services - Standard 14.5			
100.0%	•				
75.0% - 90.0%			90.5%		
73.070		86.7%	00.070		
50.0%	50.0%				
	Current Performance				
25.0%					
0.0%					
	F)//0.04	F)// 0 00	F)// 0 00		
FY11 Q4	FY12 Q1	FY12 Q2	FY12 Q3		



Community Resources and Treatment Services Housing and Residential

Discussion:

Standard 14.4: Met for all quarters FY 09; the 1st, 2nd, and 4th quarters of FY 10; all quarters FY11; 1st, 2nd and 3rdquarters FY 12

Standard 14.5: Met the 3rd and 4th quarters FY 09; the 2nd and 4th quarters FY 10; all quarters FY 11; 1st, 2nd and 3rd quarters FY 12

Standard 14.6: Met 2nd and 4th quarters FY 09; 2nd and 4th quarters FY 10; all quarters FY 11; 1st, 2nd and 3rd quarters FY 12

Riverview Psychiatric Center Discharge Detail to amplify data presented in Standards 14.4, 14.5, 14.6:

42 Civil Patients discharged in quarter

29 discharged at 7 days (69.0%)

7 discharged 8-30 days (16.7%)

3 discharged 31-45 days (7.1%)

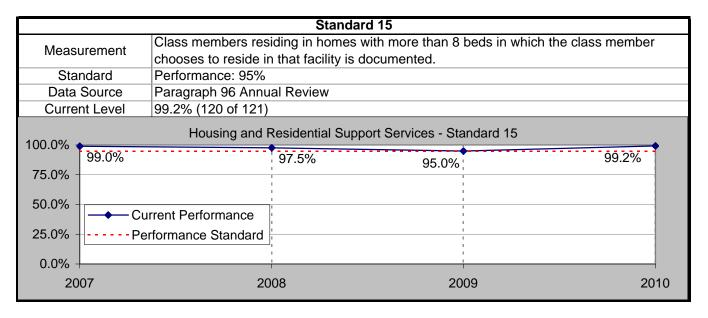
3 discharged post 45 days (7.1%)

Housing Alternatives impeded discharge for 5 patients (11.9%)

- 1 patient discharged within 7 days post clinical readiness for discharge
- 2 patient discharged 8-30 days post clinical readiness for discharge
- 1 patients discharged 31-45 days post clinical readiness for discharge
- 1 patients discharged greater than 45 days post clinical readiness for discharge

Community Resources and Treatment Services Housing and Residential

Standard 15 - Housing where community services are located / Homes with more than 8 beds



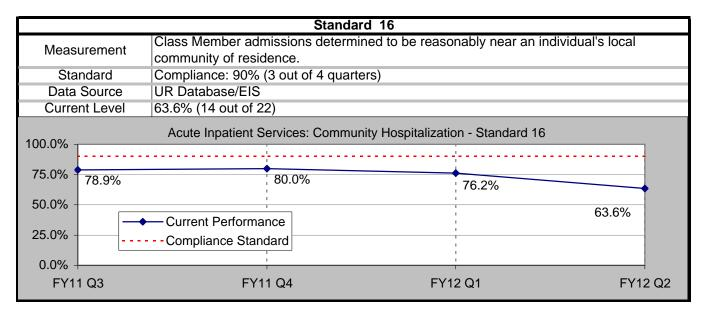
Discussion:

Standard met since 2007.

The protocol for obtaining the informed consent of Class Members to live in homes with greater than 8 beds (Settlement Agreement Paragraph 96) is followed annually to track data for this standard. OAMHS submitted an amendment request to modify this requirement on November 23, 2011. While the request is being reviewed, OAMHS was granted permission to hold the 2011 review in abeyance until a decision is made.

Community Resources and Treatment Services Acute Inpatient Services: Involuntary Community Hospitalization

Standard 16 - Psychiatric Hospitalization reasonably near an individual's local community



Reasonably Near is defined by Attachment C to the October 29, 2007 approved Compliance Standards.

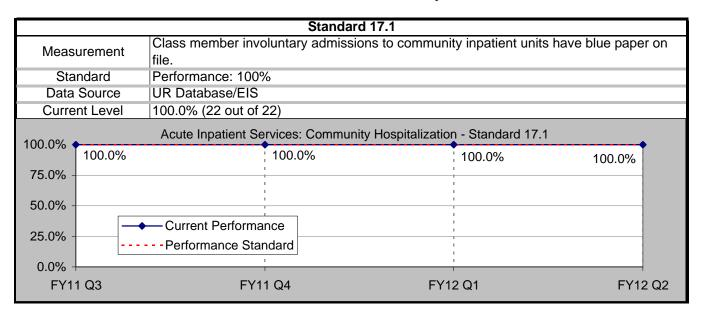
Discussion:


Standard not met since Q4 FY 10. The number of class member reviews is small making it difficult to draw conclusions systemically.

Recommendations:

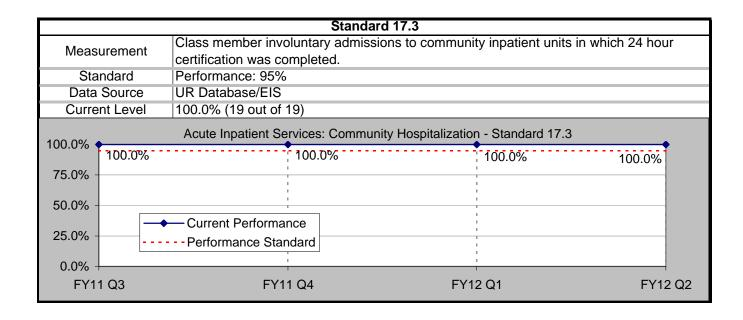
Continue to monitor.

Standard 17 - Class member admissions to community involuntary inpatient units are in accordance with law and meet medical necessity critieria

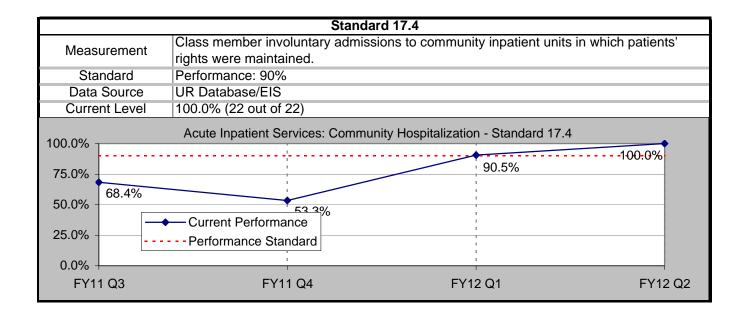




Standard 17.2a					
Measurement	Corrective action taken by UR nurse where blue paper not completed in accordance with terms.				
Standard	Performance: 95% Compliance:90%				
Data Source	UR Database/EIS				
Current Level	100.0% (All blue pape	rs reported as completed and	d in accordance with terms)		
100.0% •	Acute Inpatient Services: Community Hospitalization - Standard 17.2a				
75.0% - 100.0%	16	90.0%	-100.0% 100.0%.		
25.0%			Compliance Standard		
FY11 Q3	FY11 Q	4 FY12	2 Q1 FY12 Q2		

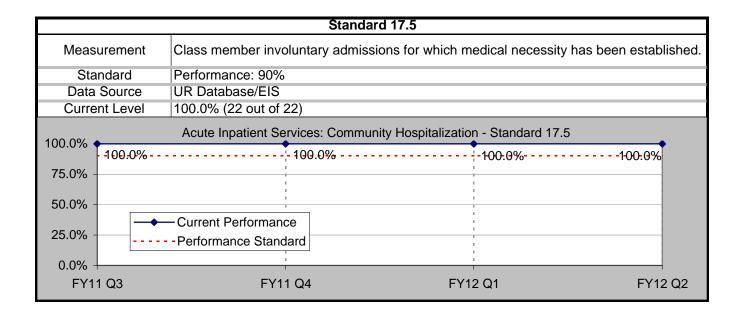


	Standard	i 17.3a			
Measurement	Measurement Corrective action taken by UR nurse where 24 hour certification was not completed.				
Standard Performance: 100%					
Standard	Compliance: 90%				
Data Source	UR Database/EIS				
Current Level	100.0% (All 24 hr certifications repo	orted as completed)			
100.0% •	Acute Inpatient Services: Communit	ty Hospitalization - Standard 17.3a			
100.0%					
75.0% -					
	i	į			
50.0%		1			
25.00/	Current Performance	1			
25.0%	Compliance Standard				
0.0%		i			
FY11 Q3	FY11 Q4	FY12 Q1	FY12 Q2		



Community Resources and Treatment Services Acute Inpatient Services: Involuntary Community Hospitalization

	Standard	17.4a	
Measurement	Corrective action taken by UR nurse maintained.	e where documentation showed p	atients' rights not
Standard	Performance: 90% Compliance: 90%		
Data Source	UR Database/EIS		
Current Level	100.0% (all rights reported as maint	ained)	
100.0%	Acute Inpatient Services: Community	Hospitalization - Standard 17.4a	100.0%
75.0% - 50.0% -	 	 	
25.0%	Current Performance Compliance Standard		
0.0% +		FV40 04	57/10 00
FY11 Q3	FY11 Q4	FY12 Q1	FY12 Q2

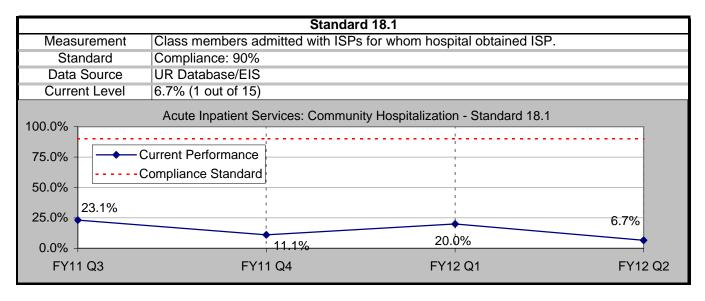


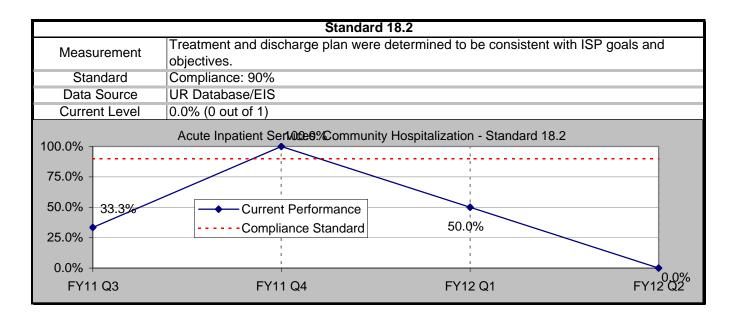
Discussion:

Standards 17.1, 17.2, 17.3, 17.4a, and 17.5: Consistently met since the 1st quarter of FY 08

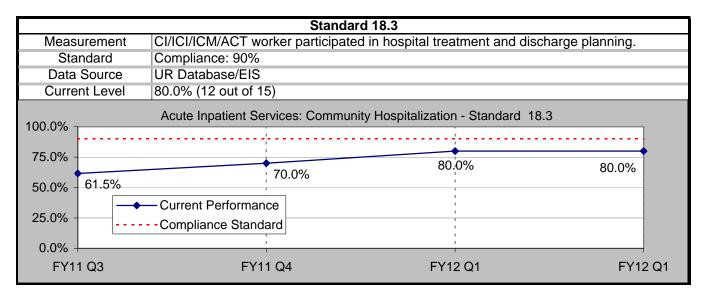
Standard 17.4: Not met the 3rd and 4th quarters FY 11. All rights violations are referred to hospital licensing. FY 12 met for 1st and 2nd quarters.

Standard 18 - Continuity of Treatment is maintained during hospitalization in community inpatient settings





Community Resources and Treatment Services Acute Inpatient Services: Involuntary Community Hospitalization



Discussion

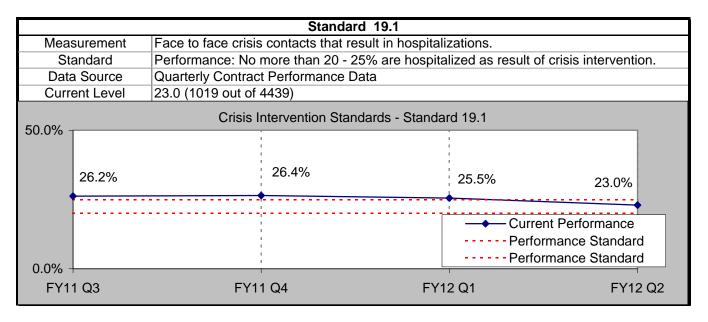
Standards 18.1, 18.2, and 18.3: Each quarter, hospital specific data regarding these standards is posted online and CSNs notified of their availability. Numbers for each standard are very small making it difficult to draw definitive conclusions. Worker participation has been higher than the hospital actually receiving the ISP.


Recommendations:

Continue to monitor and post data on the OAMHS website

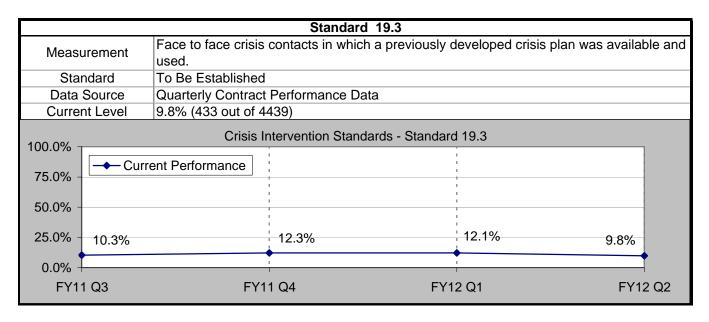
Community Resources and Treatment Services Crisis Intervention Services


Standard 19 - Crisis services are effective and meet Settlement Agreement Standards





Community Resources and Treatment Services Crisis Intervention Services



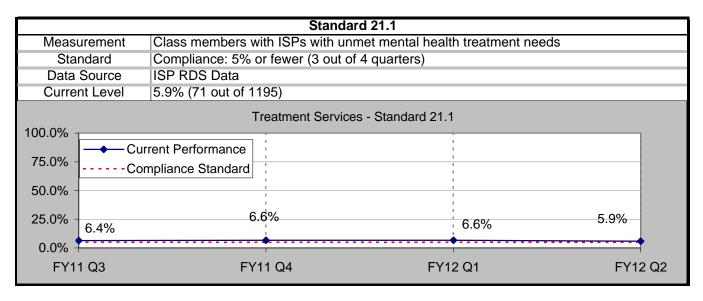


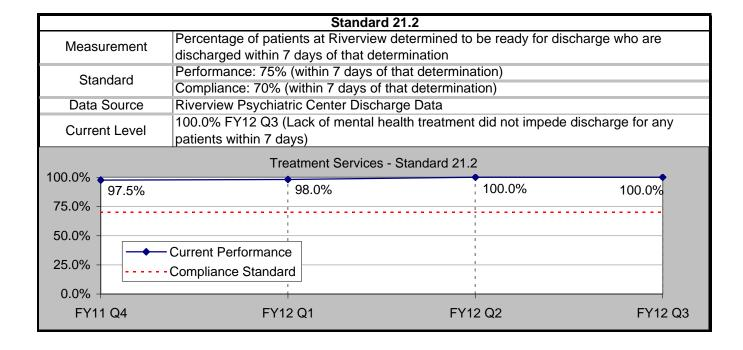
Discussion:

Standard 19.4: Met since for FY' 09.

Community Resources and Treatment Services Treatment Services

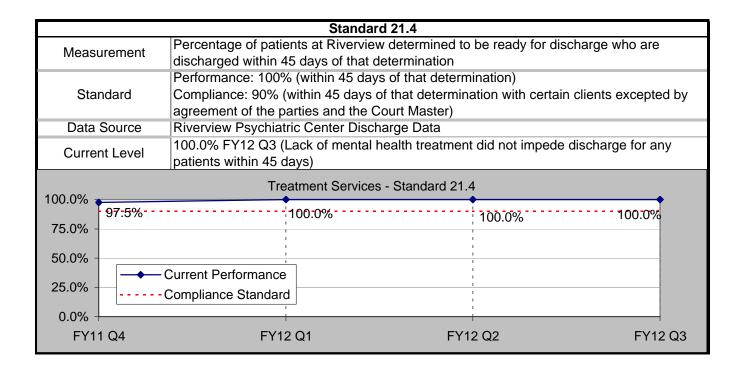
Standard 21 - An array of mental health treatment services are available and sufficient to meet ISP needs of class members and the needs of hospitalized class members ready for discharge.





Community Resources and Treatment Services Treatment Services

		Standard 21.3			
Measurement	Percentage of patients at Riverview determined to be ready for discharge who are				
mododiomon		30 days of that determination			
Standard		(within 30 days of that determi	,		
Otaridard		within 30 days of that determin	ation)		
Data Source		ric Center Discharge Data			
Current Level	100.0% FY12 Q3 (I	100.0% FY12 Q3 (Lack of mental health treatment did not impede discharge for any			
Current Level	patients within 30 d	lays)			
	TrΔ	eatment Services - Standard 21.	3		
100.0%		difficit dervices diamata 21.	•	•	
97.5%	1	98.0%	100.0%	100.0%	
75.0% +	1		1		
			1		
50.0%	50.0% ——— Current Performance				
25.0%	Compliance Standard		1		
20.070			I I		
0.0%	· · · · · · · · · · · · · · · · · · ·		1		
FY11 Q4	FY12	2 Q1 FY1	2 Q2	FY12 Q3	



Discussion:

Standard 21.1: Percentage has decreased from 9.2% in the 4th quarter FY 10 to 6.6% in the 4th quarter of FY 11 and FY 12 quarters 1 and 2.

Standards 21.2, 21.3, 21.4: Met since the 1st quarter FY 08

Community Resources and Treatment Services Treatment Services

Riverview Psychiatric Center Discharge Detail to amplify data presented in Standards 21.2,21.3,21.4

42 Civil Patients discharged in quarter

- 29 discharged at 7 days (69.0%)
- 7 discharged 8-30 days (16.7%)
- 3 discharged 31-45 days (7.1%)
- 3 discharged post 45 days (7.1%)

Treatment services did not impede discharge for any patients post clinical readiness for discharge

Community Resources and Treatment Services Treatment Services

Standard 21.5		
Measurement	MaineCare data demonstrates by mental health service category that class members use an array of mental health treatment services.	
Standard	No Numerical Standard Necessry	
Data Source	Paid Claims data	

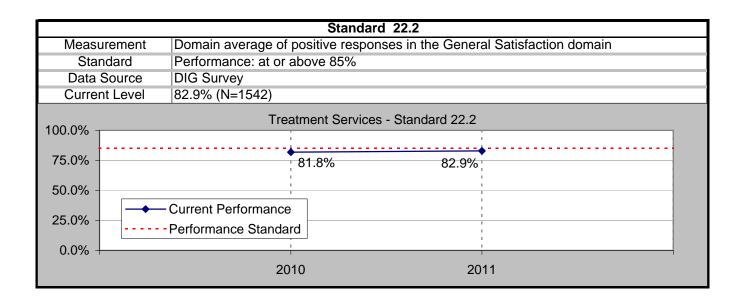
MaineCare Data FY 2011				
Mental Health Treatment Services Received	Total Number	Total Number of Class Members	Percent of Class Members	
Assertive Community Treatment	997	545	54.7%	
Community Integration	12,130	1,218	10.0%	
Communty Rehabilitation	123	50	40.7%	
Crisis Services	5,527	516	9.3%	
Crisis Residential (CSU)	1,593	196	12.3%	
Day Support/Day Treatment	772	101	13.1%	
Medication Management	13,501	868	6.4%	
Outpatient (Comp Assess&Therapy)	25,388	747	2.9%	
Residential	828	678	81.9%	
Skills Development	242	25	10.3%	
Daily Living Supports	1,234	193	15.6%	
*Total Unduplicated Count	37,237		0.0%	

^{*}Total unduplicated counts will not be the sum of the total numbers. Members often receive more than one type of service.

Community Resources and Treatment Services Treatment Services

Standard 22 - Class members satisfied with access and quality of MH treatment services received.

	Standard 22.1				
Measu	rement	Domain average of positive responses in the Perception of access domain			
Stan	ndard		Performance: At or above 85% Compliance: OAMHS conducts review, takes action if results fall below defined levels.		
Data S	Source	DIG Survey			
Curren	nt Level	77.0% (N=1529)			
100.0%		Trea	atment Services	- Standard 22.1	
75.0% - 50.0% -			77.6%	77.0%	
25.0% -	→ C	Surrent Performance	! !	i	
0.0%	C	compliance Standard			
2.070		20	10	20	11



Community Resources and Treatment Services Family Support Services

Standard 23 - An array of family support services are available as per Settlement Agreement

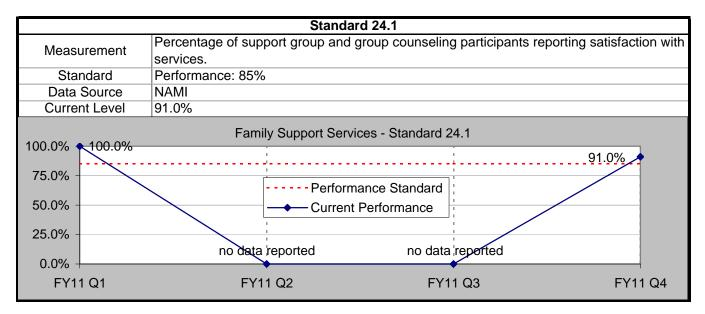
Standard 23.1		
Measurement	Number of education programs developed and delivered meeting Settlement Agreement	
Measurement	requirements	
Standard	No standard necessary	
Data Source	NAMI	
Current Level	5 family to family class: Q2 FY 12	

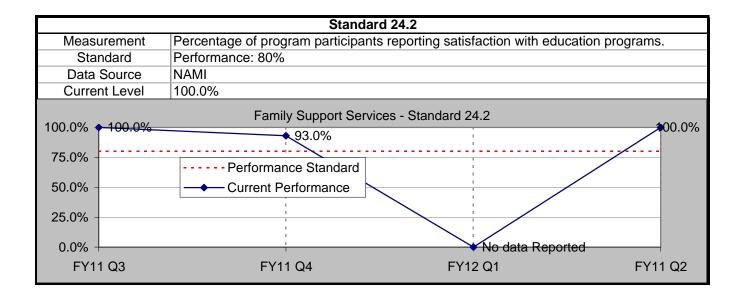
Standard 23.2		
Measurement	Number and distribution of family support services provided	
Standard	No standard necessary	
Data Source	NAMI	
Current Level	17 family support groups, 13 sites: Q2 FY 12	

Note: Contracted agencies are allowed one month after the end of the quarter to submit performance indicator data.

Community Resources and Treatment Services Family Support Services

Standard 24 - Consumer/family satisfaction with family support, information and referral services



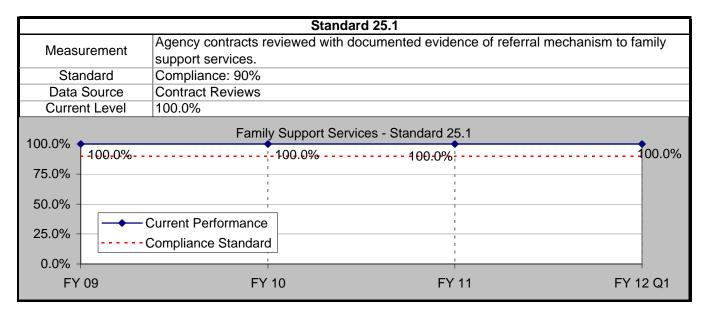


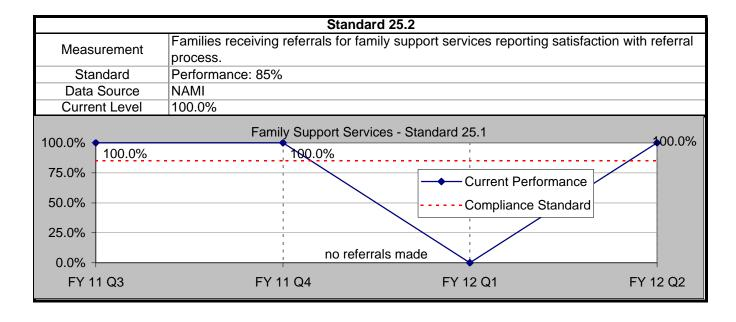
Discussion:

Standards 24.1 and 24.2: Data is now collected annually.

Community Resources and Treatment Services Family Support Services

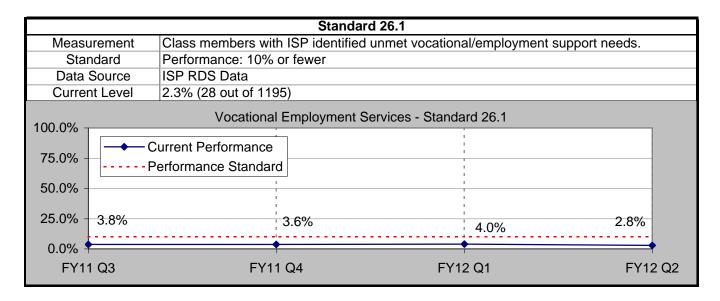
Standard 25 - Agencies are referring family members to family support groups

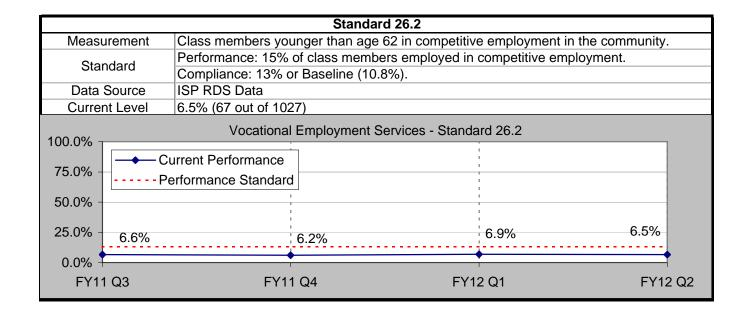




Community Resources and Treatment Services Vocational Employment Services

Standard 26 - Reasonable efforts to provide array of vocational opportunities to meet ISP needs.

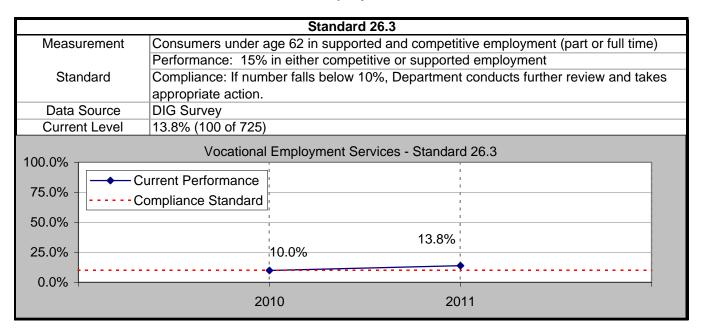




Discussion:

Standard 26.1: Standard continues to be met.

Community Resources and Treatment Services Vocational Employment Services

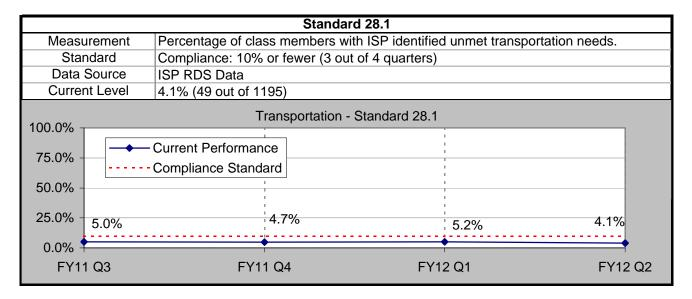


Discussion:

This standard factored out those persons responding to the DIG employment questions who are 62 and older, indicated they were retired or indicated they were not looking for work

Community Resources and Treatment Services Transportation

Standard 28 - Reasonable efforts to identify and resolve transportation problems that may limit access to services



Discussion:

Standard continues to be met.

Standard 30 - Department has sponsored programs for leisure skills and avocational skills.

	Standard 30.1
Measurement	Number of social clubs/peer centers and participants by region.
Standard	Qualitative evaluation; no numerical standard required.
Data Source	Division of Community Partnerships Data
Current Level	33,265 total visits, 2749 unduplicated clients (9 social clubs/peer centers reporting for FY 12 Q2.)

Standard 30.2		
Measurement	Number of other peer support programs and participation.	
Standard	Qualitative evaluation; no numerical standard required.	
Data Source	Division of Community Partnerships Data	
Current Level	32 Peer Support programs statewide during FY 2012 Q2. (includes social clubs/peer	
	centers): Participation data is not collected for the Statewide Initiatives noted below.	

Peer Support Groups funded by DHHS 2012 Q2:

Peer Centers and Social Clubs: Amistad -- Portland, Beacon House -- Rumford

Center for Life Enrichment -- Kittery, Common Connections -- Saco, Friends Together -- Jay

Harmony Support Center -- Sanford, Harvest Social Club -- Caribou, LINC -- Augusta,

100 Pine Street -- Lewiston, Sweetser Peer Center -- Brunswick

Together Place -- Bangor, Valley Social Club -- Madawaska, Waterville Social Club -- Waterville

Connections Group -- Portland, The Sunday Group -- Portland

Club Houses: Capitol Club House -- Augusta, High Hopes -- Waterville, LA Clubhouse -- Lewiston

Statewide -- Advocacy Initiative Network

Community Connections: Community based recreational opportunities and leisure planning MAPSRC (Maine Association of Psychosocial Rehabilitation Centers)

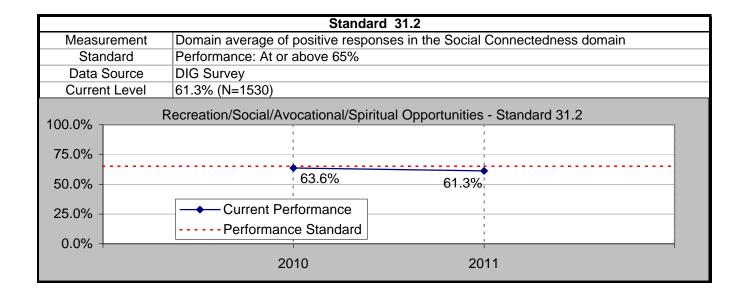
DBSA - Pathways for U Recovery groups

NAMI Support Groups primarily attended by consumers:

Augusta, Bangor, Biddeford, Brunswick, Damariscotta, Lewiston, Livermore Falls, Machias, Norway, Sanford, Waterville, York.

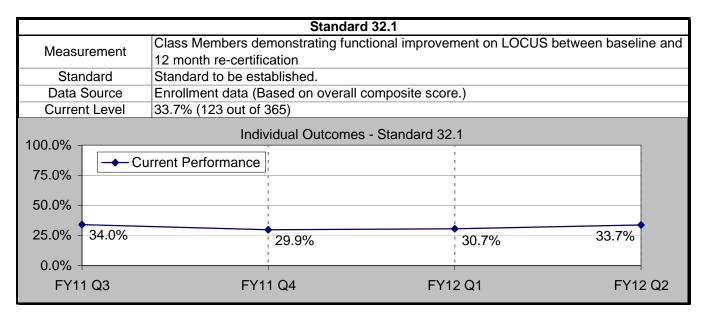
Standard 31 - Class member involvement in personal growth activities and community life.

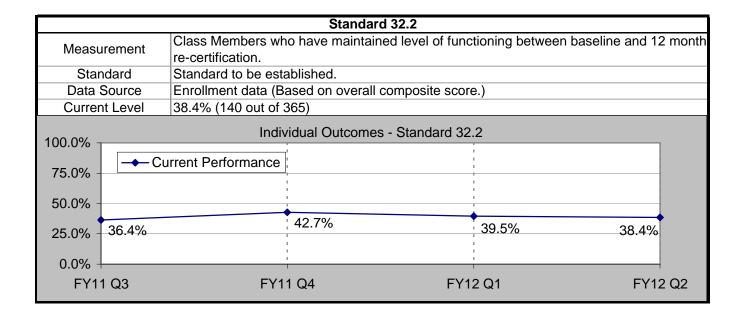
	Standard 31.1
Measurement	ISP identified class member unmet needs in recreational, social, avocational and spiritual areas.
Standard	Performance: 10% or fewer
Data Source	ISP RDS Data
Current Level	3.1% (37 out of 1195)
75.0%	Recreation/Social/Avocational/Spiritual Opportunities - Standard 31.1 - Current Performance - Performance Standard 3.8% 4.0% 3.1%
0.0% † FY11 Q3	FY11 Q4 FY12 Q1 FY12 Q2



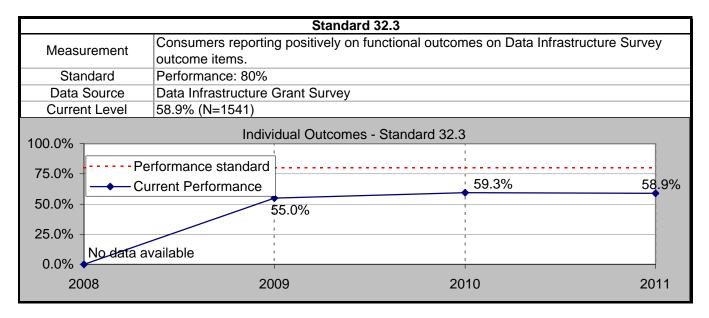
System Outcomes: Supporting the Recovery of Adults with Mental Illness Recovery

Standard 32 - Functional improvements in the lives of class members receiving services





System Outcomes: Supporting the Recovery of Adults with Mental Illness Recovery

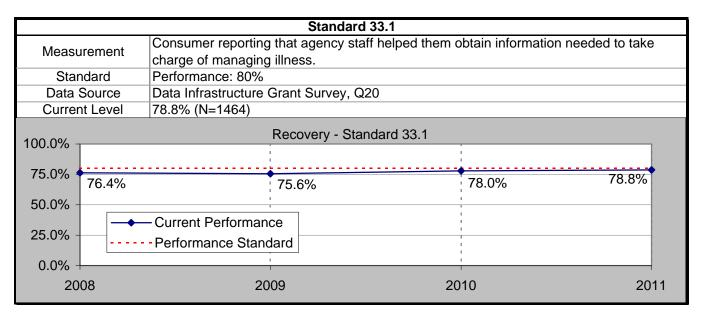


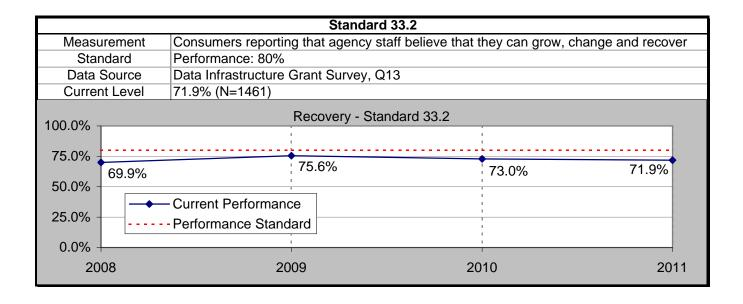
Discussion:

The result of the 2008 DIG Survey pertaining to functional outcomes can not be compared to the results obtained in 2007, and earlier, due to the language change in the header between the two administrations. In 2007, the header read: "As a direct result of your services...". In 2008, the header read: "In order to provide the best possible mental health services, we would like to know the effectiveness of your mental health services during the past 30 days". This change was made in order to move towards using the DIG survey to measure individual outcomes over time by narrowing the timeframe on the information collected. The change in headers resulted in a dramatic change in percentage of individuals reporting positively on functional outcomes.

System Outcomes: Supporting the Recovery of Adults with Mental Illness Recovery

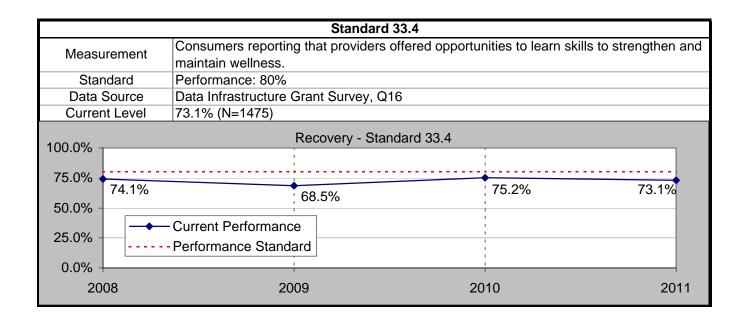
Standard 33 - Demonstrate that consumers are supported in their recovery process



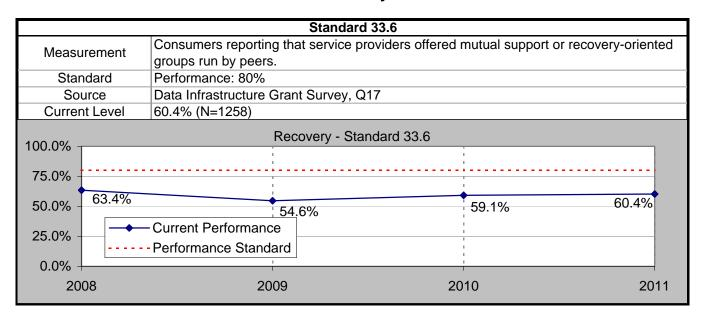


System Outcomes: Supporting the Recovery of Adults with Mental Illness Recovery

	Standard 3	33.3		
Measurement	Consumers reporting that agency ser wellness efforts and beliefs.	Consumers reporting that agency services and staff supported their recovery and wellness efforts and beliefs.		
Standard	Performance: 80%			
Data Source	Data Infrastructure Grant Survey, Q1	5		
Current Level	70.0% (N=1493)			
100.0%	Recovery - Stand	dard 33.3		
70.0% 72.7%	66.0%	71.0%	70.0%	
25.0%	Current Performance Performance Standard	 		
2008	2009	2010	2011	



System Outcomes: Supporting the Recovery of Adults with Mental Illness Recovery



System Outcomes: Supporting the Recovery of Adults with Mental Illness Public Education

Standard 34 - Variety of public education programs on mental health and illness topics.

Standard 34.1		
Measurement	# of mental health workshops, forums, and presentations geared toward general public and level of participation.	
Standard	Qualitative evaluation required, no numerical standard necessary.	
Data Source		
Current Level	23 FY 12 Q2	

Standard 34.2		
Measurement	Number and type of info packets, publications, press releases, etc. distributed to public	
Wiededicition	audiences.	
Standard	Qualitative evaluation required, no numerical standard necessary.	
Data Source		
Current Level	283 FY 12 Q2	