

Bridging Rental Assistance Program (BRAP) Monitoring Report Quarter 4 FY2011 (April, May, June 2011)

The Bridging Rental Assistance Program (BRAP) has been established in recognition that recovery can only begin in a safe, healthy, and decent environment, a place one can call home. The Office of Adult Mental Health Services recognizes the necessity for rental assistance for persons with mental illness, particularly those being discharged from hospitals, group homes, and homeless shelters. There is not a single housing market in the country where a person receiving Social Security as their sole income source can afford to rent even a modest one-bedroom apartment. According to a recent report issued by the Technical Assistance Collaborative, *Priced out in 2010*, in Maine, 98% of a person's SSI standard monthly payment is needed to pay for the average one-bedroom apartment statewide. In Cumberland County the amount is 104% and Sagadahoc 106%. In the City of Portland 126% of a person's SSI is necessary to pay for the average one-bedroom apartment and in the KEYS area (Kittery, Elliot, York and South Berwick) 125%.

BRAP is designed to assist individuals who have a psychiatric disability with housing costs for up to 24 months or until they are awarded a Housing Choice Voucher (aka Section 8 Voucher), another federal subsidy, or alternative housing placement. All units subsidized by BRAP funding must meet the U.S. Department of Housing and Urban Development's Housing Quality Standards and Fair Market Rents. Following a *Housing First* model, initial BRAP recipients are encouraged, but not required to accept the provision of services to go hand in hand with the voucher.

The monitoring of the Bridging Rental Assistance Program (BRAP) is the responsibility of the Office of Adult Mental Health Services (OAMHS) and particularly the Policy Development Manager within the OAMHS.

On July 13, 2007, because the number of persons with BRAP vouchers was 41 over the maximum, the BRAP Wait List Protocol was fully activated. The following report details the census activity over the most recent four quarters. Trending information from the previous reports is provided so ongoing activity can be readily measured against longitudinal trends. Since the last report:

This reporting period continues to reflect longitudinal trends of demand dramatically outstripping available resources. The number of persons waiting for a BRAP voucher is currently 264, up substantially from last quarter. The additional OAMHS allocation funding for BRAP in the amount of \$995,000 for FY'13 will effectively clear the waitlist in July.

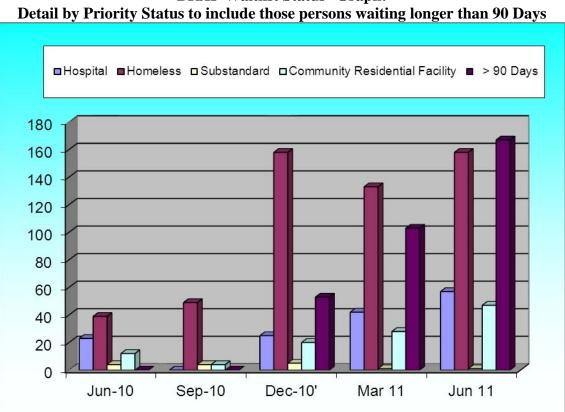
The bullets below highlight some of the details regarding persons who are currently waiting for a BRAP voucher: The percentage terms reflect the percentage of relative change compared to the last report, the formula is ((Current Report Number – Previous Report Number) / Current Report Number).

- Priority #1 applicants (Discharge from a psychiatric hospital within the last 6 months). Riverview and Dorothea Dix consumers are typically not waiting more than 5 days from the date of a completed application. Priority 1 applicants waiting for a BRAP voucher have increased by 15 persons to 57, up 26%.
- Priority #2 applicants (Homeless) have increased from 133 back up to 158, up 16%
- Priority #3 applicants (Substandard Housing) have no change, remaining at 1.
- Priority #4 applicants (Community Residential Facility) have increased from 28 to 47 persons, up 40%.
- Persons on the waitlist greater than 90 days have increased from 53 persons to 103 up 49%.

Since inception of the wait list, there has been a total of 1,205 BRAP vouchers awarded broken down as follows: Priority #1, 618; Priority #2, 445; Priority #3, 21; Priority #4, 111. Note that 10 vouchers have been awarded to persons with no priority.

The current BRAP census as of June 30, 2011 is 636 vouchers. The number of persons on the program for greater than 24 months, remains steady at 25% of the entire program. This is principally a result of decades of federal and state cuts to low-income and supportive housing programs. The lack of availability of these resources, particularly Section 8 at the federal level, has translated to increased pressures on state programs such as BRAP.

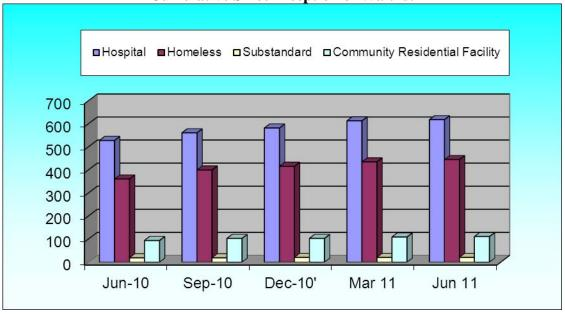
The Office of Adult Mental Health Services also administers a substantial number of Shelter Plus Care vouchers, 904 as of June 30, 2011. This program is funded by the U.S. Department of Housing and Urban Development and has seen significant growth over the last decade, the result of OAMHS agressively applying for and receiving new grants each year. The FY2012 annual budget for Shelter Plus Care is \$7.2 million. The total dollars for all SPC grants (one year renewals to 5 year new contracts) currently administered by OAMHS is \$11,173,212. Shelter Plus Care requires a person to be literally homeless with a disability, principally: mental illness, chronic substance abuse, dual-diagnosis, or HIV/AIDS. The majority of these vouchers are targeting persons with mental illness. For a detailed breakdown of the Shelter Plus Care program by disability type and CSN please see attached, *FY 2010 Shelter Plus Care Disability Categories*



BRAP Waitlist Status--Graph:

BRAP Waitlist Status—Table: Detail by Priority Status to include those persons waiting longer than 90 Days

Reporting Period	Jun- 10	Sep- 10	Dec- 10'	Mar 11	Jun 11	% Change relative to Last Report
Total number of persons waiting for BRAP	78	57	209	205	264	22%
Priority 1—Discharge from state or private psychiatric hospital within last 6 months	23	0	25	42	57	26%
Priority 2—Homeless (HUD Transitional Definition)	39	49	158	133	158	16%
Priority 3—Sub-standard Housing	4	4	5	1	1	0%
Priority 4—Leaving a Community Residential living facility	12	4	20	28	47	40%
Total number of persons on wait list more than 90 days awaiting voucher	0	0	53	103	167	38%

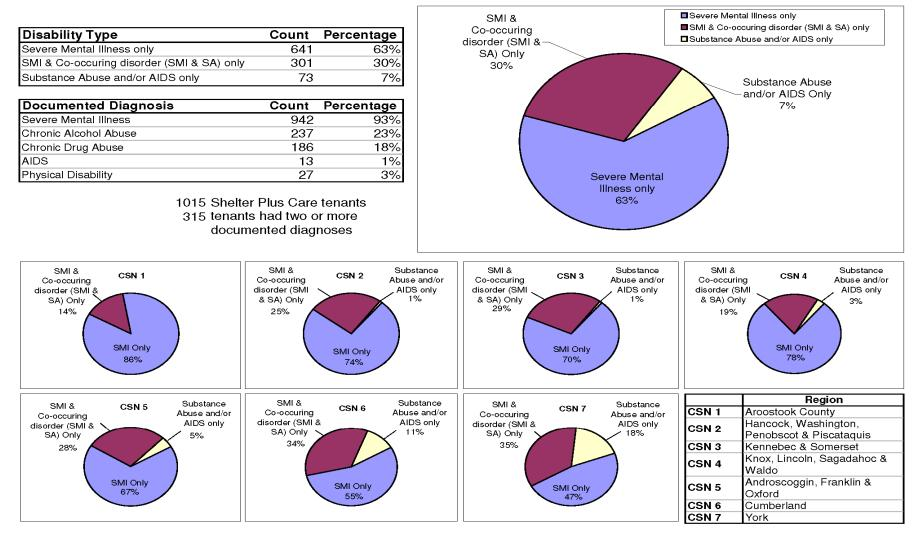


BRAP Awards—Graph Cumulative Since Inception of Waitlist

BRAP Awards—Table Cumulative Since Inception of Waitlist

Reporting Periods	Jun- 10	Sep- 10	Dec- 10'	Mar 11	Jun 11	% Change relative to Last Report
Cumulative number of persons awarded BRAP	1012	1093	1132	1188	1205	1%
Priority 1—Discharge from state or private psychiatric hospital within last 6 months	528	561	582	613	618	1%
Priority 2—Homeless (HUD Transitional Definition)	361	400	416	435	445	2%
Priority 3—Sub-standard Housing	19	19	21	21	21	0%
Priority 4—Leaving a DHHS funded living facility	94	103	103	109	111	2%

Note: 10 persons awarded with no priority



FY 2010 Shelter + Care Disability Categories

9/27/2010