THE STATE OF TOBACCO USE IN MAINE

Hancock County Profile



CURRENT CIGARETTE SMOKING RATES

16 in 100 adults in Hancock County

17 in 100 adults in Maine

14 in 100 adults in the United States



If Hancock County's current cigarette rate among adults was on par with the national average, 1,099 fewer adults would smoke. This is about the population of Sedgewick.

HANCOCK COUNTY

ADULT SMOKING RATE

16%

(MAINE 17.3%)

3rd LOWEST RATE IN MAINE

TOBACCO INDUSTRY INFLUENCE IN MAINE





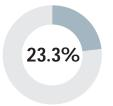




ADULT TOBACCO USE DISPARITIES

Current smoking rates are higher among adults with mental illness.

People with a behavioral health condition are not only more likely to smoke, they also smoke more frequently. They account for **25% of the adult population**, but they **consume 40% of cigarettes** sold in the U.S.



Current smoking rate among adults with no mental illness



Current smoking rate among adults with any mental illness

YOUTH AND TOBACCO USE HANCOCK COUNTY

USE RATES

Youth Cigarette Smoking Rate

7% (MAINE 7.1%)

Youth cigarette, cigar, chewing tobacco, snuff, dip, dissolvable tobacco products use

> 10.6% (MAINE 10.6%)

Second Hand Smoke Exposure Rate

28.5% (MAINE 27%)

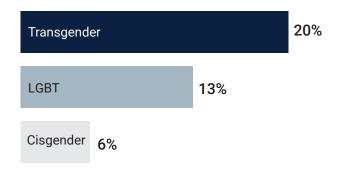
Electronic Vapor Product Use Rate

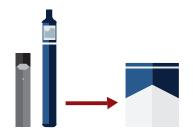
29.7% (MAINE 28.7%)

Vaping with e-cigarettes that contain nicotine can be addictive. In a large study of youth*, those who used e-cigarettes were 2x more likely to start smoking cigarettes within 2 years than youth who never used any tobacco product.

YOUTH TOBACCO USE DISPARITIES

Transgender students are 3x as likely to have smoked cigarettes in the past 30 days than cisgender students. LGBT students are 2x as likely.





EXPOSURE TO ADVERTISING







More than 40% of all Hancock County high school students report seeing tobacco advertisements "a lot" in stores.

41.8%

(MAINE 46.2%)

Centers for Disease Control and Prevention (CDC). Behavioral Risk Factor Surveillance System Survey Data. Atlanta, Georgia: U.S. Department of Health and Human Services, Centers for Disease Control and Prevention, 2017 & 2019.

U.S. Census Bureau. "Population Estimates, 2018 -- Maine. July 1, 2018 (V2018)

Campaign for Tobacco-Free Kids. Toll of Tobacco in Maine, 2020.

Centers for Disease Control and Prevention (CDC). Tobacco Use Among Adults with Mental Illness and Substance Use Disorders. National Center for Chronic Disease Prevention and Health Promotion, Office on Smoking and Health. [updated 2019].
SAMHSA. Results from the 2016 National Survey on Drug Use and Health: Detailed Tables. Rockville, MD: SAMHSA, Center for Behavioral Health Statistics and Quality, 2017.

Watkins SL, Glantz SA, Chaffee BW. Association of Noncigarette Tobacco Product Use With Future Cigarette Smoking Among Youth in the Population Assessment of Tobacco and Health (PATH) Study, 2013-2015. JAMA Pediatr. 2018;172(2):181-187.

Maine Center for Disease Control and Prevention & Maine Department of Education. Maine Integrated Youth Health Survey, 2019.

^{*} Nationally representative sample of 10,384 youth, ages 12-17, participating in the Population Assessment of Tobacco and Health (PATH) study